


### Tourism in Georgia Monthly Market Watch

### October 2019









## Oct-19: total arrivals up 8.8% y/y, tourists up 7.8% y/y

# International visitors (tourists and same-day) by country

Oct-18	Oct-19	Growth y/y
107,313	120,978	12.7%
110,955	119,540	7.7%
139,366	118,252	-15.2%
74,159	86,726	16.9%
39,925	41,390	3.7%
17,415	27,319	56.9%
15,875	19,452	22.5%
19,522	12,792	-34.5%
4,749	11,367	139.4%
7,792	11,187	43.6%
74,081	96,052	29.7%
611,152	665,055	8.8%
	107,313 110,955 139,366 74,159 39,925 17,415 15,875 19,522 4,749 7,792 74,081	107,313       120,978         110,955       119,540         139,366       118,252         74,159       86,726         39,925       41,390         17,415       27,319         15,875       19,452         19,522       12,792         4,749       11,367         7,792       11,187         74,081       96,052

Source: GNTA

Source: GNTA

# International visitors (tourists and same-day) by type

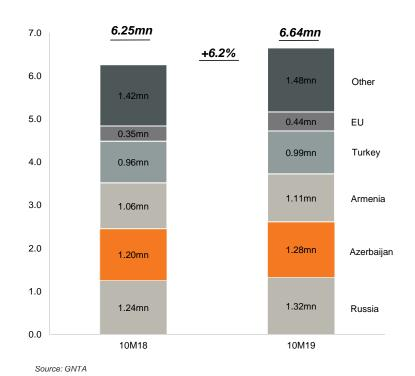


- In October 2019, total international visitor (tourists and same-day combined) growth accelerated to 8.8% y/y after subdued growth of 3.9% y/y during July-September. Out of total 0.67mn visitors, Georgia hosted 0.43mn tourists (up 7.8% y/y) and 0.22mn sameday visitors (up 10.9% y/y) in October.
- Strengthened tourist arrivals (+7.8% y/y) in October was supported by significantly increased visitors from Israel (+56.9% y/y), Kazakhstan (139.4% y/y) and EU countries (+32.2% y/y).
- Meanwhile, arrivals from neighbors (Azerbaijan, Armenia and Turkey) also continued solid growth, reflected in elevated sameday arrivals (+10.9% y/y).
- Importantly, significantly reduced arrivals from largest source markets - Russia and Iran, were fully offset by strong arrival growth from other countries.
- In 10M19, total international arrivals stood at 6.6mn persons (up 6.2% y/y), of which tourist arrivals reached 4.4mn, up 6.0% y/y.
- In 10M19, tourism revenues reached US\$ 2.8bn (up 0.9% y/y).



## 10M19: Tourist arrivals up 6.0% y/y

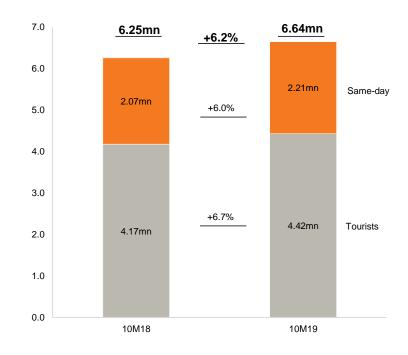
# International visitors (tourists and same-day) by country



#### Total international visitors stood at 6.6mn (+6.2% y/y) persons in 10M19:

- From top markets, Russia was the largest contributor to arrival growth (due to strong growth in 1H19), followed by Azerbaijan and Armenia.
- Visitors from EU increased 25.0% y/y to over 441k persons

# International visitors (tourists and same-day) by type



Source: GNTA

#### In 10M19:

- Tourist trips increased 6.0% y/y, accounting for 66.6% of total arrivals, down 0.2ppts y/y.
- Same-day arrivals were up 6.7% y/y, as arrivals from Turkey turned positive after falling during Sep-18 to May-19



# Monthly dynamics of visitors and revenues

	Jul-18	Aug-18	Sep-18	Oct-18	Nov-18	Dec-18	Jan-19	Feb-19	Mar-19	Apr-19	May-19	Jun-19	Jul-19	Aug-19	Sep-19	Oct-19	2016	2017	2018
Total int'l visitors, '000	846	1,041	764	611	485	460	437	389	507	550	619	728	882	1,087	784	665	5,393	6,483	7,203
y/y growth	10.7%	10.7%	5.7%	8.5%	5.8%	0.2%	-0.6%	-1.2%	4.6%	3.7%	14.2%	19.9%	4.3%	4.4%	2.7%	8.8%	2.6%	20.2%	11.1%
o/w tourists, '000	565	737	536	407	307	270	306	248	328	349	425	472	570	754	539	438	3,297	4,069	4,757
y/y growth	15.0%	13.9%	9.1%	15.1%	14.0%	11.6%	5.9%	5.1%	4.3%	4.2%	18.0%	18.0%	1.0%	2.3%	0.6%	7.8%	9.5%	23.4%	16.9%
Tourism revenues, US\$ mn	433	443	335	254	191	206	165	169	245	267	270	340	395	413	319	267	2,111	2,704	3,222
y/y growth	14.5%	12.4%	9.2%	17.8%	13.5%	10.5%	5.0%	4.4%	5.3%	11.8%	10.1%	4.5%	-8.6%	-6.8%	-4.9%	5.1%	13.0%	28.1%	19.1%
Per visitor spending, US\$	511	426	439	416	394	448	376	434	482	486	437	467	448	380	406	401	391.4	417.2	447.3
y/y growth	3.4%	1.6%	3.2%	8.5%	7.3%	10.2%	5.7%	5.8%	0.8%	7.8%	-3.6%	-12.8%	-12.4%	-10.7%	-7.4%	-3.5%	10.1%	6.6%	7.2%

Source: GNTA, NBG, Galt & Taggart

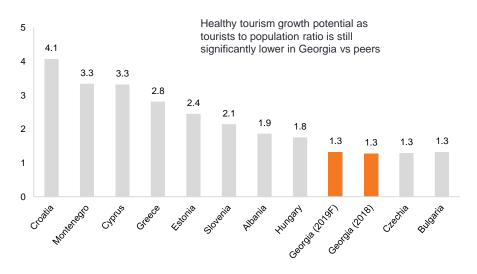
Note 1: Total international visitors combine tourist (overnight stay) and same-day visits; Tourist revenue monthly statistics subject to revisions by NBG



## Expectations for 2019

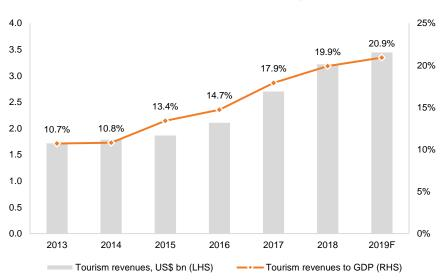
 We forecast 1mn tourists to visit Georgia in 4Q19 bringing total tourist arrivals to 5mn persons (+5.2% y/y) in 2019. We forecast tourism revenues at US\$ 3.3bn (+1.8% y/y) in 2019
 vs. our revised forecast of US\$ 3.4bn.

### **Tourists to population ratio, 2018**



Source: UNWTO, WB, G&T Research

### **Tourism revenues in Georgia**



Source: NBG, Geostat, G&T Research



# Key figures

	2013	2014	2015	2016	2017	2018	10M19
Tourism revenues, US\$ mn	1,720	1,787	1,868	2,111	2,704	3,222	2,849
As % of GDP	10.7%	10.8%	13.4%	14.7%	17.9%	19.9%	
International visitors, persons	4,954,448	5,004,331	5,255,999	5,392,816	6,482,830	7,203,350	6,647,866
by type*:							
Tourists	2,884,295	2,938,892	3,011,663	3,297,275	4,069,354	4,756,820	4,429,601
Same-day	2,070,153	2,065,439	2,244,336	2,095,541	2,413,476	2,446,530	2,218,265
by country:							
Russia	606,668	651,282	763,019	849,265	1,135,057	1,404,757	1,324,226
Azerbaijan	940,129	1,103,408	1,156,183	1,075,820	1,301,556	1,424,610	1,289,371
Armenia	1,049,911	1,065,970	1,191,777	1,152,234	1,287,168	1,268,886	1,114,122
Turkey	1,292,275	1,136,703	1,074,065	988,312	1,007,276	1,098,555	994,076
Georgia (Nonresident)	499,132	482,038	441,260	429,343	456,132	476,389	413,092
Ukraine	115,281	131,951	127,344	151,630	169,862	177,058	184,277
Israel	36,683	38,646	55,439	85,398	115,040	156,922	178,316
Iran	67,944	33,803	22,019	129,933	282,549	291,070	121,894
Other	346,425	360,530	424,893	530,881	728,190	905,103	1,028,492
Airport arrivals	584,601	639,919	737,660	998,762	1,439,689	1,788,417	1,634,350
of which:							
Tbilisi	460,587	489,803	597,907	786,094	1,133,811	1,402,157	1,211,128
Batumi	56,031	67,423	78,900	120,763	193,699	239,251	236,297
Kutaisi	67,983	82,693	60,853	91,905	112,179	147,009	186,925
Accommodation units	875	1004	1,383	1,727	1,963	2,390	2,474
Accommodation rooms	14,491	16,547	21,511	24,640	27,907	34,608	36,613
Accommodation beds	34,194	39,055	51,517	59,236	67,660	85,314	89,481

Source: GNTA, GCAA, NBG, G&T research



<sup>\*</sup>A visitor is classified as a tourist if his/her trip includes an overnight stay, while a same-day visitor (or excursionist) trip does not include an overnight stay Note: Tourism revenues in 2019 subject to monthly revisions

## Georgia's tourism sector at a glance

### #5yearschallenge









2018

7.2 mn
INTERNATIONAL VISITORS

4.8 mn TOURISTS

\$3.2 bn

19.9%
REVENUES to GDP

+2.2mn

+1.9mn

+1.4bn

+9.1ppts

2014

5.0 mn
INTERNATIONAL VISITORS

2.9 mn TOURISTS \$1.8 bn

10.8% REVENUES to GDP

Source: GNTA, NBG, Geostat, G&T research



## Disclaimer

This document is the property of and has been prepared by JSC Galt & Taggart ("Galt & Taggart"), a member of JSC Bank of Georgia group ('Group") solely for informational purposes and independently of the respective companies mentioned herein. This document does not constitute or form part of, and should not be construed as, an offer or solicitation or invitation of an offer to buy, sell or subscribe for any securities or assets and nothing contained herein shall form the basis of any contract or commitment whatsoever or shall be considered as a recommendation to take any such actions.

Galt & Taggart is authorized to perform professional activities on the Georgian market. The distribution of this document in certain jurisdictions may be restricted by law. Persons into whose possession this document comes are required by Galt & Taggart to inform themselves about and to observe any and all restrictions applicable to them. This document is not directed to, or intended for distribution, directly or indirectly, to, or use by, any person or entity that is a citizen or resident located in any locality, state, country or other jurisdiction where such distribution, publication, availability or use would be contrary to law or regulation or which would require any registration or licensing within such jurisdiction.

Investments (or any short-term transactions) in emerging markets involve significant risk and volatility and may not be suitable for everyone. The recipients of this document must make their own investment decisions as they believe appropriate based on their specific objectives and financial situation. When doing so, such recipients should be sure to make their own assessment of the risks inherent in emerging market investments, including potential political and economic instability, other political risks including without limitation changes to laws and tariffs, and nationalization of assets, and currency exchange risk.

No representation, warranty or undertaking, express or implied, is or will be made by Galt & Taggart or any other member of the Group or their respective directors, employees, affiliates, advisers or agents or any other person as to, and no reliance should be placed on, the fairness, accuracy, completeness or correctness of this document and the information contained herein (and whether any information has been omitted from this document) and no reliance should be placed on it. This document should not be considered as a complete description of the markets, industries and/or companies referred to herein. Nothing contained in this document is, is to be construed as, or shall be relied on as legal, investment, business or tax advice, whether relating to the past or the future, by Galt & Taggart any other member of the Group or any of their respective directors, employees, affiliates, advisers or agents in any respect. Recipients are required to make their own independent investigation and appraisal of the matters discussed herein. Any investment decision should be made at the investor's sole discretion. To the extent permitted by law, Galt & Taggart, any other member of the Group and their respective directors, employees, affiliates, advisers and agents disclaim all liability whatsoever (in negligence or otherwise) for any loss or damages however arising, directly or indirectly, from any use of this document or its contents or otherwise arising in connection with this document, or for any act, or failure to act, by any party, on the basis of this document.

The information in this document is subject to verification, completion and change without notice and Galt & Taggart is not under any obligation to update or keep current the information contained herein. The delivery of this document shall not, under any circumstances, create any implication that there has been no change in the information since the date hereof or the date upon which this document has been most recently updated, or that the information contained in this document is correct as at any time subsequent to the date on which it is supplied or, if different, the date indicated in the document containing the same. No representation or warranty, expressed or implied, is made by Galt & Taggart or any other member of the Group, or any of their respective directors, employees, affiliates, advisers or agents with respect to the accuracy or completeness of such information.

The information provided and opinions expressed in this document are based on the information available as of the issue date and are solely those of Galt & Taggart as part of its internal research coverage. Opinions, forecasts and estimates contained herein are based on information obtained from third party sources believed to be reliable and in good faith, and may change without notice. Third party publications, studies and surveys generally state that the data contained therein have been obtained from sources believed to be reliable, but that there is no guarantee of the accuracy or completeness of such data. Accordingly, undue reliance should not be placed on any such data contained in this document. Neither Galt & Taggart, any other member of the Group, nor their respective directors, employees, affiliates, advisors or agents make any representation or warranty, express or implied, of this document's usefulness in predicting the future performance, or in estimating the current or future value, of any security or asset.

Galt & Taggart does, and seeks to do, and any other member of the Group may or seek to do business with companies covered in its research. As a result, investors should be aware of a potential conflict of interest that may affect the objectivity of the information contained in this document.

Unauthorized copying, distribution, publication or retransmission of all or any part of this document by any medium or in any form for any purpose is strictly prohibited.

The recipients of this document are responsible for protecting against viruses and other destructive items. Receipt of the electronic transmission is at risk of the recipient and it is his/her responsibility to take precautions to ensure that it is free from viruses and other items of a destructive nature.

Eva Bochorishvili Head of Research | evabochorishvili@gt.ge | +995 32 2401 111 ext. 8036

Kakha Samkurashvili Senior Analyst | ksamkurashvili@gt.ge | +995 32 2401 111 ext. 4298

