

## Georgian Railway – 1H20 update

## Refinancing risks mount for the upcoming bond maturity

Fixed Income Research | Georgia Georgian Railway October 15, 2020

Although COVID-19 related disruptions haven't significantly affected Georgian Railway's largest revenue category - freight transportation — other segments have come under significant pressure during the first half of 2020, particularly in 2Q20. After growing 7.4% y/y in 1Q20, GR's revenue dropped by 15.2% y/y in 2Q20. Revenue from passenger traffic, freight handling and freight car rental, which together accounted for 25% of 2019 revenue, almost halved in 2Q20. In contrast, freight transportation and logistics service segments turned out to be more resilient revenue streams for the company. GR generated US\$ 37.0mn in adjusted EBITDA in 1H20, up 3.0% y/y. Weaker GEL has pushed up company's profitability margins as most of the revenue is USD denominated, while most of the operating expenses are incurred in GEL. GR is facing Eurobond maturity in 2022 and considering poor financial position of the company, securing financing at favorable terms might become difficult.

Despite the ongoing disruptions to global supply chains due to COVID-19 pandemic, transportation volumes going through Georgia have posted positive trends in 2020. Road transportation, which accounts for c. 70% of total freight going through Georgia, has increased marginally, up 1.1% to 19.1mn tons in 8M20, while freight transported by railway posted a strong 4.6% y/y growth in the same period.

Georgian Railway generated US\$ 80.8mn in revenue in 1H20, which is 5.1% lower compared to the same period last year. Strong growth in revenue in 1Q20 (+7.4% y/y to US\$ 42.0mn), mostly helped by robust performance in the first two months of the year, was not enough to offset the sharp decline in GR's 2Q20 revenue, which was down 15.2% y/y to US\$ 39.0mn. Importantly, freight transportation, the largest revenue category, was down by a marginal 1.6% y/y to US\$ 53.2mn in 1H20 as transportation volumes remained strong (discussed below).

Passenger traffic was the hardest hit segment, down 59.4% y/y to US\$ 1.7mn in 1H20. Notably, most of the decline occurred during 2Q20, as passenger transportation was stopped by government during March-June 2020 due to COVID-19 (revenue plummeted to below US\$ 0.2mn in 2Q20 vs. US\$ 2.4mn in 2Q19).

Freight handing, which is the second largest revenue category for the company, was up 4.5%% y/y to US\$ 11.6mn in 1H20, however the growth was entirely stemming from strong performance in the first quarter, when revenue more than doubled (to US\$ 6.2mn). Freight handling revenue dropped 31.5% y/y in 2Q20. Freight car rental revenue category also experienced sharp decline in 2Q20 (-63.2% y/y). On a positive note, logistics service revenue increased in both quarters of the year, with the revenue up 12.2% y/y to US\$ 9.5mn in 1H20.

Weak GEL contributed to the improvement of the company's profitability margins. GR generated US\$ 37.0mn in adjusted EBITDA in 1H20, up 3.0% y/y. As the company generates most of its revenue in USD, while most of the operating expenses are GEL denominated (GR's operating expenses were down 10.5% y/y in 1H20 in USD terms and up 0.5% y/y in GEL terms) the company's profitability margins improved in 1H20. Adjusted EBITDA margin came in at 45.8% in 1H20, compared to 42.2% in 1H19.

**Eva Bochorishvili** - Head of Research evabochorishvili@gt.ge | +995 32 2401 111 ext. 8036

Ana Nachkebia - Senior Analyst ananachkebia@gt.ge | +995 32 2401 111 ext. 8137

Figure 1: Georgian Eurobond universe

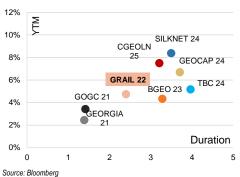
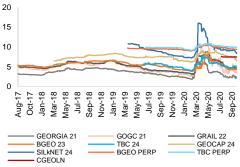


Figure 2: Georgian Eurobond universe



Source: Bloomberg, data as of October 14

Table 1: Key financials (US\$ '000) and margins

	Net debt to EBITDA	6.80x	5.92x	
	Equity	169,937	161,042	-5.23%
	Liabilities	631,703	613,540	-2.88%
•	Assets	801,640	774,582	-3.38%
	Net profit margin	-17.99%	-12.66%	5.33ppts
	Net income	-15,318	-10,228	+33.23%
	Adjusted EBITDA margin	42.19%	45.77%	3.58ppts
	Adjusted EBITDA	35,921	36,986	+2.96%
	EBITDA margin	44.84%	46.60%	1.76ppts
	EBITDA	38,179	37,652	-1.38%
	Revenue	85,136	80,803	-5.09%
		1H19	1H20	Change, y/y

Note: Debt to EBITDA is calculated on last 12 months basis

## Georgian Railway credit ratings







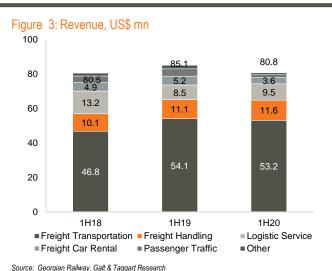
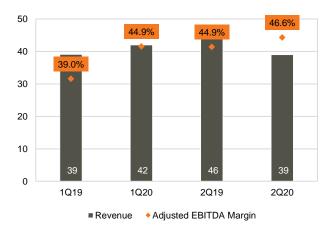


Figure 4: Quarterly revenue and adjusted EBITDA margin



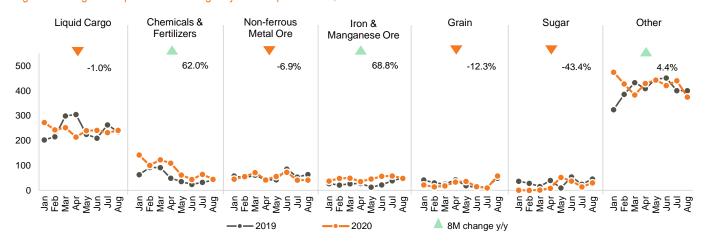
Source. Georgian Railway, Gall & Taggan Research

Source: Georgian Railway, Galt & Taggart Research

Freight transportation, which made up c. 66% of 1H20 revenue declined slightly, down 1.6% y/y to US\$ 53.2mn in 1H20. However, this decline reflected reduced revenue per ton (due to changes in transportation and production mix), as transportation volumes went up 7.6% y/y in 1H20, entirely driven by dry cargo transportation volumes.

Surprisingly, transportation volumes going through Georgia have mostly been unaffected by the pandemic related disruptions in global supply chains and reduced trade volumes among regional countries. In 8M20, GR transported c. 7.2mn tons of cargo, which is 4.6% higher y/y, mostly driven by increased dry cargo transportation (+ 6.8% y/y). Chemicals/fertilizers and ferrous metals, which together accounted for c. 15% of total dry cargo, were the driving force behind the growth, while sugar, grain, non-ferrous metals and oil products transportation declined in 8M20.

Figure 5: Freight transportation in Georgia by rail and product mix, '000 tons



Source: Georgian Railway

Due to GEL's significant - 6.5% - depreciation during the first half of 2020, GR recognized large FX loss (US\$ 28mn), which **dragged the company's bottom line to a negative US\$ 10mn in 1H20**, slightly less than the net loss incurred during 1H19 (-US\$ 15mn).



After the significant hike in GR's yield due to the COVID-19 outbreak (peaked to 8.9% by mid-May), the yield started to decline in 2020 summer months, in line with other Georgian Eurobonds. **On October 14, yield on GRAIL 22 is stood at 4.7%, or 104.9% of par.** Notably, GRAIL 22 is trading at c. 229bps spread compared to GEORGIA 21 and c.132bps spread with another quasi government GOGC 21.

**GR** is facing the maturity of its **US\$** 500mn Eurobond in July 2022 and COVID-19 related disruptions in the financial markets have increased refinancing risks for the company. Notably, the company is currently working on different options to refinance the outstanding Eurobond:

- If the market sentiments become more favorable, the company could tap international capital markets within the next 12 months. However, taking into consideration the standalone financial health of the company and Eurobond covenant, which is above the previously agreed level (Net Debt-to-EBITDA came in at 5.92x as of 30 June, 2020 far above the Eurobond covenant of 3.5x), reaching reasonable terms for the new Eurobond could become difficult;
- GR could try to negotiate a loan facility from large pool of IFIs represented
  in Georgia. However, unlike GOGC, which has recently <u>secured</u> financing from
  EBRD to refinance its 2021 Eurobond, GR's standalone financial position is
  weaker and the scale of financing required is much larger (US\$ 500mn for GR
  vs. US\$ 250mn for GOGC).

REPORT OF THE CONTRACT OF THE PORT OF THE

18
16
Silknet Geocap GOGC GRAIL CGEOLN (GGU)
14
12
10
8
6
4
2

Figure 6: YTM on selected Georgian Eurobonds

Source: Bloomberg, as of 14 October 2020



## **Disclaimer**

This document is the property of and has been prepared by JSC Galt & Taggart ("Galt & Taggart"), a member of JSC Bank of Georgia group ('Group") solely for informational purposes and independently of the respective companies mentioned herein. This document does not constitute or form part of, and should not be construed as, an offer or solicitation or invitation of an offer to buy, sell or subscribe for any securities or assets and nothing contained herein shall form the basis of any contract or commitment whatsoever or shall be considered as a recommendation to take any such actions.

Galt & Taggart is authorized to perform professional activities on the Georgian market. The distribution of this document in certain jurisdictions may be restricted by law. Persons into whose possession this document comes are required by Galt & Taggart to inform themselves about and to observe any and all restrictions applicable to them. This document is not directed to, or intended for distribution, directly or indirectly, to, or use by, any person or entity that is a citizen or resident located in any locality, state, country or other jurisdiction where such distribution, publication, availability or use would be contrary to law or regulation or which would require any registration or licensing within such jurisdiction.

Investments (or any short-term transactions) in emerging markets involve significant risk and volatility and may not be suitable for everyone. The recipients of this document must make their own investment decisions as they believe appropriate based on their specific objectives and financial situation. When doing so, such recipients should be sure to make their own assessment of the risks inherent in emerging market investments, including potential political and economic instability, other political risks including without limitation changes to laws and tariffs, and nationalization of assets, and currency exchange risk.

No representation, warranty or undertaking, express or implied, is or will be made by Galt & Taggart or any other member of the Group or their respective directors, employees, affiliates, advisers or agents or any other person as to, and no reliance should be placed on, the fairness, accuracy, completeness or correctness of this document and the information contained herein (and whether any information has been omitted from this document) and no reliance should be placed on it. This document should not be considered as a complete description of the markets, industries and/or companies referred to herein. Nothing contained in this document is, is to be construed as, or shall be relied on as legal, investment, business or tax advice, whether relating to the past or the future, by Galt & Taggart any other member of the Group or any of their respective directors, employees, affiliates, advisers or agents in any respect. Recipients are required to make their own independent investigation and appraisal of the matters discussed herein. Any investment decision should be made at the investor's sole discretion. To the extent permitted by law, Galt & Taggart, any other member of the Group and their respective directors, employees, affiliates, advisers and agents disclaim all liability whatsoever (in negligence or otherwise) for any loss or damages however arising, directly or indirectly, from any use of this document or its contents or otherwise arising in connection with this document, or for any act, or failure to act, by any party, on the basis of this document.

The information in this document is subject to verification, completion and change without notice and Galt & Taggart is not under any obligation to update or keep current the information contained herein. The delivery of this document shall not, under any circumstances, create any implication that there has been no change in the information since the date hereof or the date upon which this document has been most recently updated, or that the information contained in this document is correct as at any time subsequent to the date on which it is supplied or, if different, the date indicated in the document containing the same. No representation or warranty, expressed or implied, is made by Galt & Taggart or any other member of the Group, or any of their respective directors, employees, affiliates, advisers or agents with respect to the accuracy or completeness of such information.

The information provided and opinions expressed in this document are based on the information available as of the issue date and are solely those of Galt & Taggart as part of its internal research coverage. Opinions, forecasts and estimates contained herein are based on information obtained from third party sources believed to be reliable and in good faith, and may change without notice. Third party publications, studies and surveys generally state that the data contained therein have been obtained from sources believed to be reliable, but that there is no guarantee of the accuracy or completeness of such data. Accordingly, undue reliance should not be placed on any such data contained in this document. Neither Galt & Taggart, any other member of the Group, nor their respective directors, employees, affiliates, advisors or agents make any representation or warranty, express or implied, of this document's usefulness in predicting the future performance, or in estimating the current or future value, of any security or asset.

Galt & Taggart does, and seeks to do, and any other member of the Group may or seek to do business with companies covered in its research. As a result, investors should be aware of a potential conflict of interest that may affect the objectivity of the information contained in this document.

Unauthorized copying, distribution, publication or retransmission of all or any part of this document by any medium or in any form for any purpose is strictly prohibited.

The recipients of this document are responsible for protecting against viruses and other destructive items. Receipt of the electronic transmission is at risk of the recipient and it is his/her responsibility to take precautions to ensure that it is free from viruses and other items of a destructive nature.

Head of Research

Eva Bochorishvili | evabochorishvili@gt.ge

Head of Macroeconomic Analysis and Forecasting

Lasha Kavtaradze | lashakavtaradze@gt.ge

**Head of Analytics** 

Giorgi Iremashvili | giremashvili@gt.ge

**Head of Sector Research** 

Bachana Shengelia | bshengelia@gt.ge

Senior Analyst

Mariam Chakhvashvili | mchakhvashvili@gt.ge

**Senior Analyst** 

Ana Nachkebia | ananachkebia@gt.ge

**Senior Analyst** 

Kakhaber Samkurashvili | ksamkurashvili@gt.ge

Analyst

Tatia Mamrikishvili | tmamrikishvili@gt.ge

**Analyst** 

Nino Peranidze | ninoperanidze@gt.ge

**Analyst** 

Nika Megutnishvili | nmegutnishvili@gt.ge

Address: 79 D. Aghmashenebeli Avenue, Tbilisi 0102, Georgia

**Tel**: + (995) 32 2401 111 **Email**: research@gt.ge