

Georgia's Tourism Sector

Tourism Market Watch

Georgia | Tourism Monthly Bulletin November 20, 2017

Turkish Airlines maintains the leading position on the Georgian market by number of passengers served in 9M17. However, the increased competition over the last two years has weakened the airline's lead. Its share on the Georgian market has almost halved from 19.8% in 2015 to 11.2% in 9M17. Georgian Airways, the only local carrier on the market, is close behind, with 9.6% of the market. Since the addition of direct flights from Kutaisi to European cities, Wizz-Air's competitive position on the Georgian market has strengthened considerably. The airline's share is up from 4.6% in 2015 (100,464 passengers) to 7.7% in 9M17 (240,055 passengers). Overall, the share of top three airlines is on the decline, as the number of carriers operating on the Georgian market has increased from 33 in 2015 to 52 today.

The share of air travel in total arrivals to Georgia is on the rise, thanks to improvements in air connectivity and growth in the number of visitors from secondary source markets. The number of visitors arriving by air was up 49.0% y/y to 1.4mn in 10M17 and accounted for 21.5% of total arrivals, up from 13.5% in 10M15. The growth in air arrivals and EU visa liberalization resulted in explosive growth in passenger traffic across the three international airports in 10M17: +41.1% y/y to 2.7mn in Tbilisi, +58.7% y/y to 0.5mn in Batumi, and +65.6% y/y to 0.4mn in Kutaisi.

Air connectivity with Western Europe and secondary Asian markets is set to expand significantly in the near future. Wizz-Air announced direct flights to four new European cities – Rome, Paris, Barcelona, and Prague – starting May 2018. Wizz-Air already serves 11 routes with 24 weekly flights, as of October 2017. The expansion of Kutaisi International Airport, expected to be completed in 2Q18, will be integral to accommodating the expected growth in air traffic. Negotiations are also underway with several Asian airlines, including Indian and Chinese carriers, to launch direct flights to Georgian airports.

Key indicators	
International arrivals, 2016	6,360,503
Tourist arrivals, 2016	2,720,970
Tourism receipts to GDP, 2016	15.1%
Visa-free regime	98 countries
Direct flight routes out of Georgia	79
Carriers servicing Georgia	37
Accommodation units	1,945
Rooms	27,366

Source: NBG, GNTA, Ministry of Foreign Affairs, Georgian Civil Aviation Agency

Table 1: Visitors by country, '000

Country	10M17	y/y growth		
Azerbaijan	1,431 10.8%		1,431	10.8%
Armenia	1,389	15.8%		
Russia	1,228	33.3%		
Turkey	1,037	-4.1%		
Iran	292	122.8%		
Ukraine	171	11.5%		
Israel	115	35.9%		
Saudi Arabia	55	171.5%		
Kazakhstan	52	16.5%		
Poland	50	19.5%		
India	48	70.0%		
Germany	47	29.1%		
Belarus	44	27.8%		
USA	38	24.6%		
UK	24	40.0%		
Others	411	36.9%		
Total	6,431	18.8%		
Source: GNTA				

Source: GNTA

Figure 1: Visitor breakdown at international airports, mn

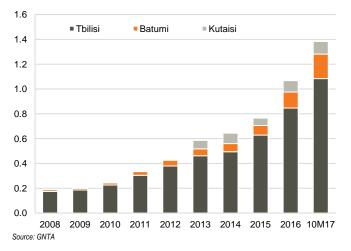
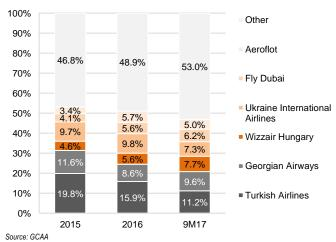


Figure 2: Airline market shares in Georgia



Nino Papava

Head of Investment Research | n.papava@gt.ge | +995 322 401 111 ext.4693

Kakhaber Samkurashvili

Analyst | ksamkurashvili@gt.ge | +995 322 401 111 ext.4298



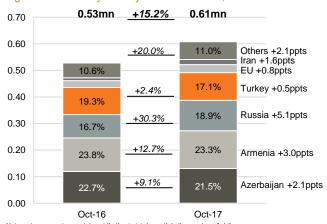
International Arrivals to Georgia

The number of international arrivals was up 15.2% y/y to 0.61mn in October 2017. Out of the top four source markets, there was strong growth from Russia (+30.3% y/y), Armenia (+12.7% y/y), and Azerbaijan (+9.1% y/y). The number of visitors from Turkey also increased (+2.4% y/y) for the fourth consecutive month, but the increase was a modest one. Arrivals from the EU were up 17.4% y/y to nearly 30,000 visitors.

The number of international arrivals was up 18.8% y/y to 6.43mn visitors in 10M17, surpassing the annual figure for 2016. The number of visitors increased from all major source countries except Turkey (-4.1% y/y). The largest individual contributor to overall growth was Russia (+33.3% y/y), while Armenia and Azerbaijan also posted double-digit increases. The number of Iranian visitors was up 2.3x to over 292,000 visitors and surpassed the number of Ukrainian visitors (170,797) in 10M17.

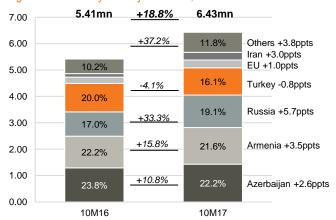
Secondary source markets also posted robust performances in 10M17. Arrival growth from secondary (non-EU) source markets contributed 3.8ppts to the overall growth of 18.8% y/y. The number of Israeli visitors increased 35.9% y/y to over 115,000 visitors, while the number of visitors from Saudi Arabia was up 171.5% y/y to almost 55,000. Arrivals from the EU were up 24.0% y/y to over 293,000 visitors in 10M17, with Germany, Poland, and UK accounting for a third of the growth.

Figure 3: Visitors by country in October 2017, mn



Note: ppts - percentage point contribution to total growth in the number of visitors Source: GNTA

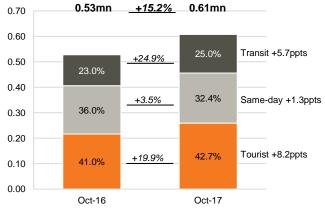
Figure 4: Visitors by country in 10M17, mn



Note: ppts - percentage point contribution to total growth in the number of visitors Source: GNTA

The tourist category continues to drive arrival growth in October 2017. The number of overnight visitors ('tourist' category) was up 19.9% y/y and accounted for 42.7% of international arrivals. Same-day arrivals and transit visitors posted annual growth rates of 3.5% and 24.9%, respectively. The number of tourist arrivals in 10M17 is up 28.0% y/y to 3.0mn, surpassing the annual figure for 2016.

Figure 5: Visitors by type in October 2017, mn



Note: ppts - percentage point contribution to total growth in the number of visitors

Figure 6: Visitors by type in 10M17, mn



Note: ppts - percentage point contribution to total growth in the number of visitors





Table 2: Key tourism indicators							
	2012	2013	2014	2015	2016	10M17	
Tourism receipts, US\$ mn	1,410	1,719	1,787	1,935	2,166	2,164*	
International visitors	4,428,221	5,392,303	5,515,559	5,901,094	6,360,503	6,430,824	
by type:							
Tourists	1,789,592	2,065,296	2,229,094	2,281,971	2,720,970	3,042,907	
Transit	754,959	1,188,791	1,114,036	1,400,835	1,321,344	1,451,731	
Same-day	1,883,670	2,138,216	2,172,429	2,218,288	2,318,189	1,936,186	
by country:							
Azerbaijan	931,933	1,075,857	1,283,214	1,393,257	1,523,703	1,430,703	
Armenia	921,929	1,291,838	1,325,635	1,468,888	1,496,437	1,389,377	
Turkey	513,930	767,396	811,621	926,144	1,038,750	1,227,776	
Russia	1,533,236	1,597,438	1,442,695	1,391,721	1,256,561	1,037,105	
Other	527,193	659,774	652,394	721,084	1,045,052	1,345,863	
Airport arrivals	429,364	585,716	643,088	764,588	1,066,378	1,382,954	
of which,							
Tbilisi	378,947	462,173	493,895	627,903	845,830	1,083,151	
Batumi	46,272	54,975	65,528	77,490	129,551	198,213	
Kutaisi	4,145	68,568	83,665	59,195	90,997	101,590	
Accommodation units	826	940	1,035	1,374	1,742	1,945	
Accommodation rooms	13,123	15,781	17,303	21,429	24,854	27,366	
Accommodation beds *9M Figure	30,857	37,159	40,809	51,165	59,636	66,184	

*9M Figure Source: GNTA, GCAA, NBG



Disclaimer

This document is strictly confidential and has been prepared by JSC Galt & Taggart ("Galt & Taggart"), a member of BGEO group plc ('Group") solely for informational purposes and independently of the respective companies mentioned herein. This document does not constitute or form part of, and should not be construed as, an offer or solicitation or invitation of an offer to buy, sell or subscribe for any securities or assets and nothing contained herein shall form the basis of any contract or commitment whatsoever or shall be considered as a recommendation to take any such actions.

Galt & Taggart is authorized to perform professional activities on the Georgian market. The distribution of this document in certain jurisdictions may be restricted by law. Persons into whose possession this document comes are required by Galt & Taggart to inform themselves about and to observe any and all restrictions applicable to them. This document is not directed to, or intended for distribution, directly or indirectly, to, or use by, any person or entity that is a citizen or resident located in any locality, state, country or other jurisdiction where such distribution, publication, availability or use would be contrary to law or regulation or which would require any registration or licensing within such jurisdiction.

Investments (or any short-term transactions) in emerging markets involve significant risk and volatility and may not be suitable for everyone. The recipients of this document must make their own investment decisions as they believe appropriate based on their specific objectives and financial situation. When doing so, such recipients should be sure to make their own assessment of the risks inherent in emerging market investments, including potential political and economic instability, other political risks including without limitation changes to laws and tariffs, and nationalization of assets, and currency exchange risk.

No representation, warranty or undertaking, express or implied, is or will be made by Galt & Taggart or any other member of the Group or their respective directors, employees, affiliates, advisers or agents or any other person as to, and no reliance should be placed on, the fairness, accuracy, completeness or correctness of this document and the information contained herein (and whether any information has been omitted from this document) and no reliance should be placed on it. This document should not be considered as a complete description of the markets, industries and/or companies referred to herein. Nothing contained in this document is, is to be construed as, or shall be relied on as legal, investment, business or tax advice, whether relating to the past or the future, by Galt & Taggart any other member of the Group or any of their respective directors, employees, affiliates, advisers or agents in any respect. Recipients are required to make their own independent investigation and appraisal of the matters discussed herein. Any investment decision should be made at the investor's sole discretion. To the extent permitted by law, Galt & Taggart, any other member of the Group and their respective directors, employees, affiliates, advisers and agents disclaim all liability whatsoever (in negligence or otherwise) for any loss or damages however arising, directly or indirectly, from any use of this document or its contents or otherwise arising in connection with this document, or for any act, or failure to act, by any party, on the basis of this document.

The information in this document is subject to verification, completion and change without notice and Galt & Taggart is not under any obligation to update or keep current the information contained herein. The delivery of this document shall not, under any circumstances, create any implication that there has been no change in the information since the date hereof or the date upon which this document has been most recently updated, or that the information contained in this document is correct as at any time subsequent to the date on which it is supplied or, if different, the date indicated in the document containing the same. No representation or warranty, expressed or implied, is made by Galt & Taggart or any other member of the Group, or any of their respective directors, employees, affiliates, advisers or agents with respect to the accuracy or completeness of such information.

The information provided and opinions expressed in this document are based on the information available as of the issue date and are solely those of Galt & Taggart as part of its internal research coverage. Opinions, forecasts and estimates contained herein are based on information obtained from third party sources believed to be reliable and in good faith, and may change without notice. Third party publications, studies and surveys generally state that the data contained therein have been obtained from sources believed to be reliable, but that there is no guarantee of the accuracy or completeness of such data. Accordingly, undue reliance should not be placed on any such data contained in this document. Neither Galt & Taggart, any other member of the Group, nor their respective directors, employees, affiliates, advisors or agents make any representation or warranty, express or implied, of this document's usefulness in predicting the future performance, or in estimating the current or future value, of any security or asset.

Galt & Taggart does, and seeks to do, and any other member of the Group may or seek to do business with companies covered in its research. As a result, investors should be aware of a potential conflict of interest that may affect the objectivity of the information contained in this document.

This document is confidential to clients of Galt & Taggart. Unauthorized copying, distribution, publication or retransmission of all or any part of this document by any medium or in any form for any purpose is strictly prohibited.

The recipients of this document are responsible for protecting against viruses and other destructive items. Receipt of the electronic transmission is at risk of the recipient and it is his/her responsibility to take precautions to ensure that it is free from viruses and other items of a destructive nature.

Address: 79 D. Agmashenebeli Avenue, Tbilisi 0102, Georgia

Tel: + (995) 32 2401 111 **Email:** research@gt.ge

Head of Investment Research

Nino Papava | n.papava@gt.ge

Head of Analytics Unit

Giorgi Iremashvili | giremashvili@gt.ge

Analyst

Mariam Chakhvashvili | mchakhvashvili@gt.ge

Analyst

Bachana Shengelia | bshengelia@gt.ge

Analyst

 $Kakhaber\ Samkurashvili\ |\ ksamkurashvili@gt.ge$

Analyst

Ana Nachkebia | ananachkebia@gt.ge

Chief Economist

Eva Bochorishvili | evabochorishvili@gt.ge

Fconomist

Lasha Kavtaradze | lashakavtaradze@gt.ge

Analyst

loseb Kumsishvili | ikumsishvili@gt.ge