

Regional Fixed Income Market Watch

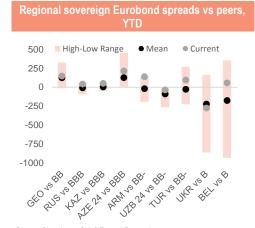
Georgia, Armenia, Azerbaijan, Belarus, Kazakhstan, Ukraine, Russia, Turkey, Uzbekistan

Regional | Fixed Income Monthly Market Watch October 8, 2020

Highlights

- September turned out to be a bumpy month for regional fixed income securities. Capital flows to emerging markets turned negative in September after 5 months of positive flows. According to Institute of International Finance emerging markets debt posted an inflow of US\$12.9bn, while US\$ 10.8bn worth of equities were sold during September, of which US\$ 4bn left Chinese stocks. The reversal of capital flows, creates difficulties for emerging countries, making domestic funding conditions tougher and causing depreciation of local currencies. TRY turned out to be the worst performer among the regional currencies, depreciating by 5.1% during September. Notably, to tackle lira's fall, on 24 September Turkey's central bank surprised the markets by raising the key rate by 2%, against Recep Tayyip Erdogan's push for lower rates.
- The situation in the Caucasus region escalated in the end of September, when clashes in Nagorno-Karabakh re-erupted, leading to declaration of war between Armenia and Azerbaijan. Military conflict was reflected in the respective bond performance with the yields for sovereign Eurobonds of both countries widening in the last week of September. Not surprisingly ARMENIA 25 (4.8% YTM; 109.3 price) and AZERB 24 (3.2% YTM; 105.2 price) were the worst performers of the month, with the yields jumping by 132bps and 107bps, respectively. From other regional Eurobonds Russia (1.4% YTM; 110.0 price) performed relatively better with the yield widening only by 15bps in September, followed by KAZAKH 24 (1.5% YTM; 109.2 price) and UZBEK 24 (3.1% YTM; 105.4 price) increasing by 21bps and 24bps, respectively. Yields on TURKEY 21, BELARUS 23, GEORGIA 21 and UKRAINE 21 increased by 55bps, 58bps, 66bps and 100bps, respectively.
- From regional central banks Uzbekistan and Armenia reduced policy rates by 100bps to 14.00% and 25bps to 4.25%, respectively. While, central bank of Turkey made a surprise hike of 200bps to 10.25% aiming for stopping lira's freefall. Other regional central banks kept policy rates unchanged in September.
- Most of the regional currencies depreciated against dollar in the range of 0.3%-5.1% during September, with BYN of Belarus being exception. BNY appreciated by 1.9%, regaining its lost value during previous month's political turmoil.
- In its first draft of 2021 Budget, Government of Georgia announced a plan to repay US\$ 500mn Sovereign Eurobonds in 2021, if there are no complications with the virus and economic parameters are in line with projections (read more in our report). Notably, Georgian Oil and Gas Corporation, a quasi-government entity which was facing US\$ 250mn Eurobond maturity in 1Q21, announced about the signing a loan facility from EBRD, which will be used to refinance the Eurobond.
- Among Georgian placements, GRAIL 22 (4.7% YTM) turned out to be the best performer of the month, with the yield down by 16bps, while yield on GOGC 21 remained flat. Among Georgian banks BOG 23 (4.3% YTM) performed well, with the yield down by 19bps, while yield on TBC 24 (5.2% YTM) was up by 36bps. The price of CGEOLN 25 and SILKNET 24 have remained mostly flat during September.

Eva Bochorishvili - Head of Research evabochorishvili@gt.ge +995 32 2401 111 ext. 8036	
Ana Nachkebia - Senior Analyst ananachkebia@gt.ge +995 32 2401 111 ext. 8137	
Giorgi Iremashvili - Head of Analytics giremashvili@gt.ge +995 32 2401 111 ext. 4691	
Nika Megutnishvili - Analyst nmegutnishvili@gt.ge +995 32 2401 111 ext. 7875	



Source: Bloomberg, Galt & Taggart Research

Septe	ember 2020, bp	s
Change in price, %		
-5.2%	132	ARMENIA 25
-3.5%	107	AZERB 24
-1.2%	100	UKRAINE 21
-0.7%	66	GEORGIA 21
-1.2%	58	BELARUS 23
-0.4%	55	TURKEY 21
-0.9%	24	UZBEK 24
-1.0%	21	KAZAKH 24
-0.7%	15	RUSSIA 23

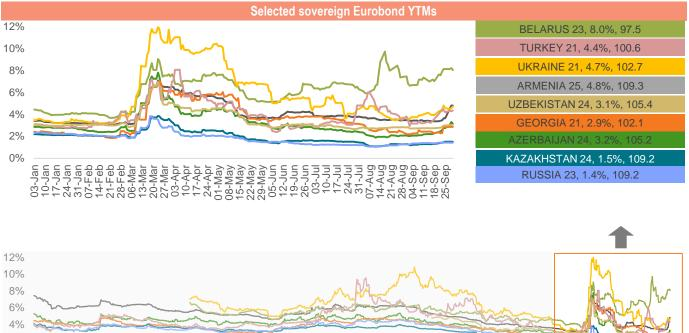
Change in sovereign Eurobond yields in

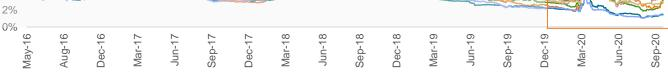
Source: Bloomberg

	Country	ratings	
	Fitch	Moody's	S&P
Georgia	BB	Ba2	BB
Russia	BBB	Baa3	BBB
Kazakhstan	BBB	Baa3	BBB-
Azerbaijan	BB+	Ba2	BB+
Armenia	BB-	Ba3	n/a
Uzbekistan	BB-	B1	BB-
Turkey	BB-	B1	BB-
Belarus	В	B3	В
Ukraine	В	Caa1	В
Source: Fitch, Moody?	s, S&P		



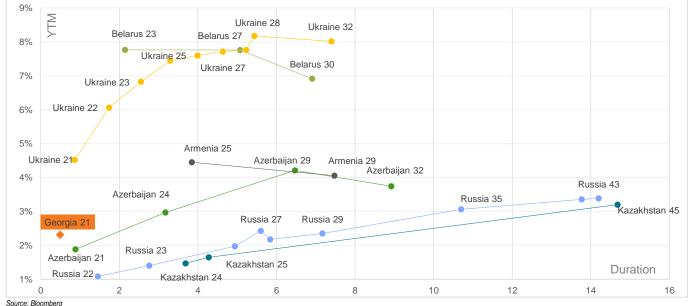
Sovereign Eurobond yields





Source: Bloomberg

Selected sovereign Eurobond yield curves



Note: data as of 30 September 2020



Feb-20 Mar-20 May-20 Jun-20 Aug-20

Feb-20 May-20 Mar-20 Jun-20 Aug-20

Jan-20

Jan-20

BELARUS 23

TURK 21

AZERB 24

Sep-20

Sep-20

Jul-20 Sep-20

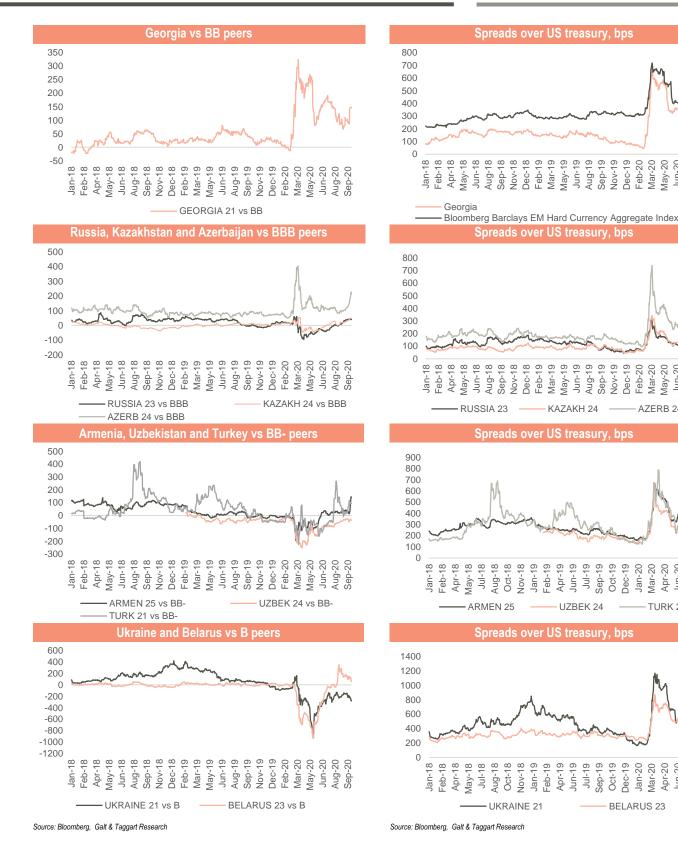
Jun-19 Aug-19 Sep-19 Nov-19 Dec-19

Jun-19 Aug-19 Sep-19 Nov-19 Dec-19

> Jul-19 Sep-19 Oct-19 Dec-19 Mar-20 Apr-20 Jun-20

Jun-19

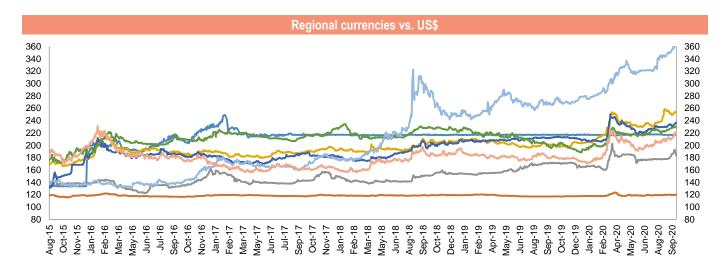
Jun-19 Jul-19 Sep-19 Oct-19 Dec-19 Mar-20 Apr-20 Jun-20



3

Jul-20 Sep-20

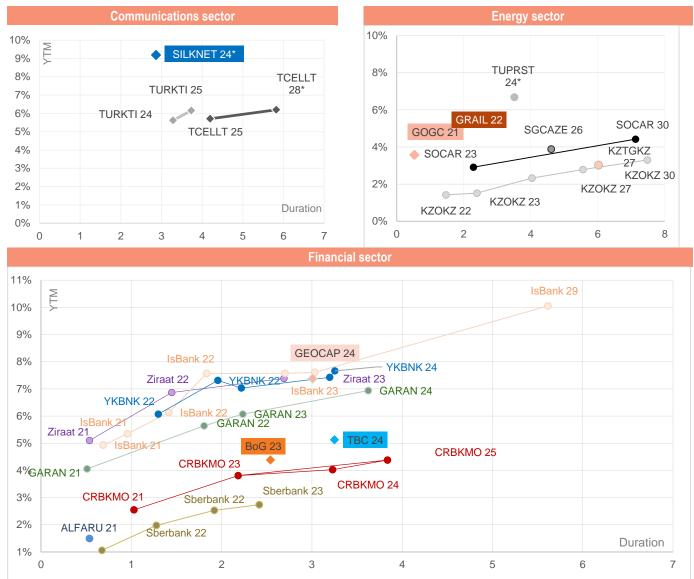




—— GI	EL/US\$ -	AMD	/US\$ —	AZN/US	\$	BYN/US\$	— Ка	zt/us\$ -	UAH/	US\$ —	TRY/US	\$	RUB/US\$
Source: Bloomberg	9												
					Central b	anks' mo	netary po	licy rates					
	Sep-19	Oct-19	Nov-19	Dec-19	Jan-20	Feb-20	Mar-20	Apr-20	May-20	Jun-20	Jul-20	Aug-20	Sep-20
Georgia	6.50%	7.50%	8.50%	8.50%	9.00%	9.00%	9.00%	9.00%	8.50%	8.25%	8.25%	8.00%	8.00%
Armenia	5.75%	5.50%	5.50%	5.50%	5.50%	5.50%	5.50%	5.25%	5.00%	4.50%	4.50%	4.50%	4.25%
Azerbaijan	8.25%	8.00%	7.75%	7.50%	7.50%	7.25%	7.25%	7.25%	7.25%	7.00%	6.75%	6.75%	6.75%
Belarus	9.50%	9.50%	9.50%	9.00%	9.00%	9.00%	8.75%	8.75%	8.75%	8.00%	7.75%	7.75%	7.75%
Ukraine	17.00%	16.50%	15.50%	13.50%	11.00%	11.00%	11.00%	10.00%	8.00%	6.00%	6.00%	6.00%	6.00%
Kazakhstan	9.00%	9.25%	9.25%	9.25%	9.25%	9.25%	9.25%	12.00%	9.50%	9.50%	9.00%	9.00%	9.00%
Russia	7.25%	7.00%	6.50%	6.50%	6.25%	6.25%	6.00%	6.00%	5.50%	4.50%	4.25%	4.25%	4.25%
Uzbekistan	16.00%	16.00%	16.00%	16.00%	16.00%	16.00%	16.00%	16.00%	15.00%	15.00%	15.00%	15.00%	14.00%
Turkey	19.75%	16.50%	14.00%	14.00%	12.00%	11.25%	10.75%	9.75%	8.75%	8.25%	8.25%	8.25%	10.25%
FED	2.25%	2.00%	1.75%	1.75%	1.75%	1.75%	1.75%	0.25%	0.25%	0.25%	0.25%	0.25%	0.25%
ECB Source: Central ba	0.00% Inks	0.00%	0.00%	0.00%	0.00%	0.00%	0.00%	0.00%	0.00%	0.00%	0.00%	0.00%	0.00%



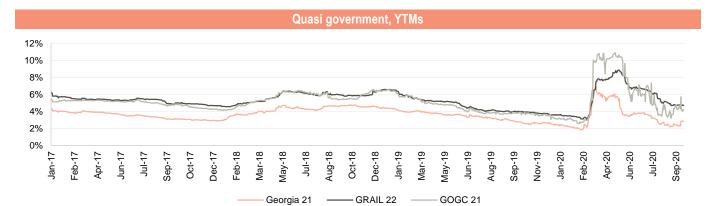
Selected corporate Eurobonds in regional countries

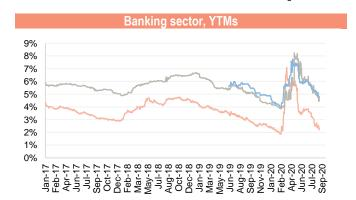


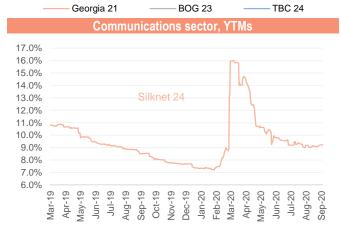
Source: Bloomberg, as of 30 September 2020 Note: GEOCAP is an investment holding company * The notes are callable



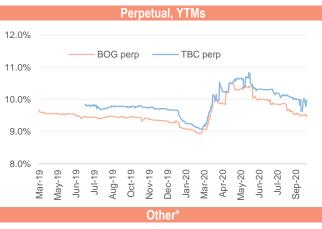
Georgian corporate Eurobond YTMs

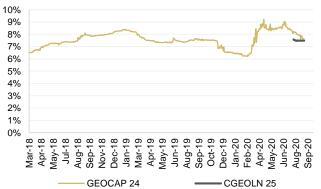






Source: Bloomberg





Source: Bloomberg Note: GEOCAP is a holding company and owns 100% of GGU shares (CGEOLN 25).

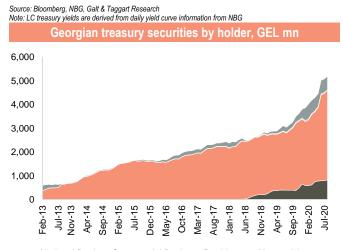


Georgian local treasury bonds

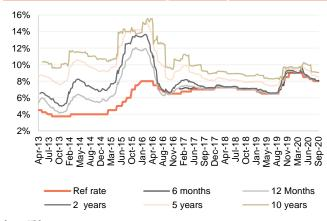


-Georgia's USD Eurobond YTM (Georgia 21)

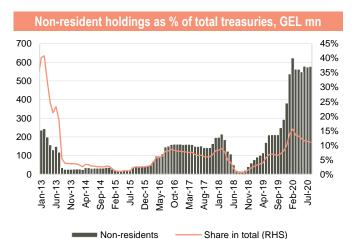
Georgia's local treasuries YTM, GEL



National Bank Commercial Banks Residents Non-residents Interest rates on Georgian treasury securities



Source: NBG



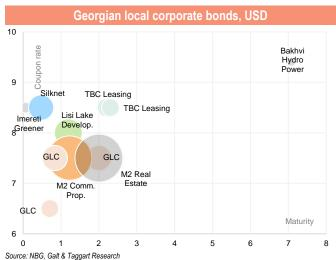
Georgian 10y vs 2y and 10y vs 6m treasury yields, bps



Source: NBG

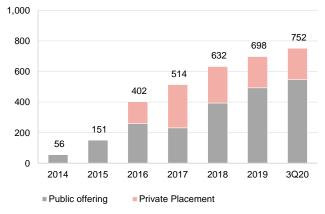


Georgian local corporate bonds

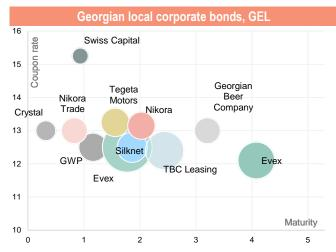


Note: the size of the bubble corresponds to the size of issuance, with max. at US\$ 35mn

Georgian local corporate bonds outstanding, GEL mn

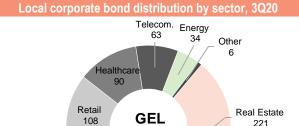


Source: NBG, Galt & Taggart Research



Source: NBG, Galt & Taggart Research

Note: the size of the bubble corresponds to the size of issuance, with max. at GEL 90mn All GEL denominated bonds are floating, coupons are derived from adding spreads to a current 8.0% ref. rate



752mn

Banking

51

Other

Financial

179

Source: NBG, Galt & Taggart Research



Regional | Fixed Income Monthly Market Watch October 8, 2020

Appendix												
lssuer	Tic	ker I	SIN	Currency	Coupon	Secto	or Maturity	Duration	Amount, US\$ mn	Mid price	YTM Mi	d Ratings (Moody's/Fitch/S&P)
Sovereign Eurobonds												
Republic of Azerbaijan	AZERBJ	XS1678622090	USD	2.8%		Government	9/1/2021	1.1	174	100.8	1.9	Ba2u/BB+/-
Republic of Azerbaijan	AZERBJ	XS1044540547	USD	4.8%		Government	3/18/2024	3.4	1,250	105.8	3.0	Ba2u/BB+/-
Republic of Azerbaijan	AZERBJ	XS1678623064	USD	5.1%		Government	9/1/2029	6.5	311	106.7	4.2	Ba2u/BB+/-
Republic of Azerbaijan	AZERBJ	XS1678623734	USD	3.5%		Government	9/1/2032	9.0	1,077	97.7	3.7	Ba2u/BB+/-
Republic of Armenia	ARMEN	XS1207654853	USD	7.2%		Government	3/26/2025	4.0	500	110.8	4.4	Ba3/BB-/-
Republic of Armenia	ARMEN	XS2010043904	USD	4.0%		Government	9/26/2029	7.5	500	99.2	4.1	Ba3/BB-/-
Republic of Belarus	BELRUS	XS1634369067	USD	6.9%		Government	2/28/2023	2.3	800	98.1	7.8	B3u/B/B
Republic of Belarus	BELRUS	XS1634369224	USD	7.6%		Government	6/29/2027	5.4	600	99.3	7.8	B3u/B/B
Republic of Belarus	BELRUS	XS1760804184	USD	6.2%		Government	2/28/2030	7.0	600	95.1	6.9	B3u/B/B
Kazakhstan	KAZAKS	XS1120709669	USD	3.9%		Government	10/14/2024	3.9	1,500	109.4	1.5	Baa3/BBB/BBB-
Kazakhstan	KAZAKS	XS1263054519	USD	5.1%		Government	7/21/2025	4.4	2,500	116.0	1.6	Baa3/BBB/BBB-
Kazakhstan	KAZAKS	XS1263139856	USD	6.5%		Government	7/21/2045	14.3	1,500	156.2	3.2	Baa3/BBB/BBB-
Kazakhstan	KAZAKS	XS1120709826	USD	4.9%		Government	10/14/2044	15.3	1,000	132.1	3.0	Baa3/BBB/BBB-
Russia	RUSSIA	XS0767472458	USD	4.5%		Government	4/4/2022	1.7	2,000	105.0	1.1	Baa3/BBB/BBB-
Russia	RUSSIA	XS0971721450	USD	4.9%		Government	9/16/2023	3.0	3,000	110.0	1.4	Baa3/BBB/BBB-
Russia	RUSSIA	RU000A0JWHA4	USD	4.8%		Government	5/27/2026	5.2	3,000	114.8	2.0	-/BBB/-
Russia	RUSSIA	XS0088543193	USD	12.8%)	Government	6/24/2028	5.8	2,500	172.2	2.4	Baa3/BBB/BBB-
Russia	RUSSIA	RU000A0JXTS9	USD	4.3%		Government	6/23/2027	6.1	2,405	112.9	2.2	-/BBB/-
Russia	RUSSIA	RU000A0ZYYN4	USD	4.4%		Government	3/21/2029	7.3	3,000	115.4	2.3	-/BBB/-
Russia	RUSSIA	RU000A1006S9	USD	5.1%		Government	3/28/2035	10.7	4,000	123.7	3.1	-/BBB/-
Russia	RUSSIA	XS0767473852	USD	5.6%		Government	4/4/2042	13.8	3,000	134.6	3.4	Baa3/BBB/BBB-
Russia	RUSSIA	XS0971721963	USD	5.9%		Government	9/16/2043	14.2	1,500	139.5	3.4	Baa3/BBB/BBB-
Russia	RUSSIA	RU000A0JXU14	USD	5.3%		Government	6/23/2047	16.1	7,000	133.2	3.4	-/BBB/-
Ukraine	UKRAIN	XS1303920083	USD	7.8%		Government	9/1/2021	1.1	1,409	102.8	4.5	B3u/B/B
Ukraine	UKRAIN	XS1303921214	USD	7.8%		Government	9/1/2022	1.9	1,384	103.0	6.1	B3u/B/B
Ukraine	UKRAIN	XS1303921487	USD	7.8%		Government	9/1/2023	2.7	1,355	102.4	6.8	B3u/B/B
Ukraine	UKRAIN	XS1303925041	USD	7.8%		Government	9/1/2024	3.4	1,339	101.0	7.4	B3u/B/B
Ukraine	UKRAIN	XS1303925470	USD	7.8%		Government	9/1/2025	4.1	1,329	100.6	7.6	B3u/B/B
Ukraine	UKRAIN	XS1303926528	USD	7.8%		Government	9/1/2026	4.8	1,318	100.2	7.7	B3u/B/B
Ukraine	UKRAIN	XS1303927179	USD	7.8%		Government	9/1/2027	5.3	1,307	99.9	7.8	B3u/B/B
Ukraine	UKRAIN	XS1902171757	USD	9.8%		Government	11/1/2028	5.8	1,600	109.2	8.2	-/B/B
Ukraine	UKRAIN	XS1577952952	USD	7.4%		Government	9/25/2032	7.5	3,000	95.1	8.0	-/B/B
Georgia	GEORG	XS0617134092	USD	6.9%		Government	4/12/2021	0.7	500	102.3	2.3	Ba2/BB/BB



Regional | Fixed Income Monthly Market Watch October 8, 2020

Issuer	Tick	er	ISIN	Currency	Coupon	Secto	r Maturity	Duration	Amount, US\$ mn	Mid price	YTM Mi	id Ratings (Moody's/Fitch/S&P)
Corporate Eurobonds												
SILKNET JSC	SILNET	XS1843443430	USD	11.0%)	Communications	4/2/2024	2.9	200	105.3	9.2	B1/B+/-
TURK TELEKOMUNIKASYON AS	TURKTI	XS1028951264	USD			Communications	6/19/2024	3.5	500	97.5	5.6	-/BB-/BB-
TURK TELEKOMUNIKASYON AS	TURKTI	XS1955059420	USD			Communications	2/28/2025	3.8	500	102.7	6.2	-/BB-/BB-
TURKCELL ILETISIM HIZMET	TCELLT	XS1298711729	USD			Communications	10/15/2025	4.4	500	100.2	5.7	B1u/BB-/BB-
TURKCELL ILETISIM HIZMET	TCELLT	XS1803215869	USD	5.8%		Communications	4/11/2028	6.0	500	97.7	6.2	/BB-/BB-
SOUTHERN GAS CORRIDOR	SGCAZE	XS1319820897	USD			Energy	3/24/2026	4.7	2,000	114.6	3.9	Ba2/BB+/-
STATE OIL CO OF THE AZER	SOIAZ	XS0903465127	USD	4.8%		Energy	3/13/2023	2.4	1,000	104.3	2.9	Ba2/BB+/BB-
STATE OIL CO OF THE AZER	SOIAZ	XS1196496688	USD	7.0%		Energy	3/18/2030	7.1	750	119.3	4.4	NR/BB+/BB-
GEORGIAN OIL & GAS CORP	GEOROG	XS1319820384	USD	6.8%		Energy	4/26/2021	0.7	250	101.7	3.6	-/BB/BB- *-
KAZMUNAYGAS NATIONAL CO	KZOKZ	XS1595713279	USD	3.9%		Energy	4/19/2022	1.6	500	103.7	1.4	Baa3/BBB-/BB
KAZMUNAYGAS NATIONAL CO	KZOKZ	XS0925015074	USD	4.4%		Energy	4/30/2023	2.6	1,000	107.2	1.5	Baa3/BBB-/BB
KAZMUNAYGAS NATIONAL CO	KZOKZ	XS1807299174	USD	4.8%		Energy	4/24/2025	4.2	500	110.4	2.3	Baa3/BBB-/-
KAZMUNAYGAS NATIONAL CO	KZOKZ	XS1595713782	USD	4.8%		Energy	4/19/2027	5.7	1,000	111.7	2.8	Baa3/BBB-/BB
KAZMUNAYGAS NATIONAL CO	KZOKZ	XS1807300105	USD	5.4%		Energy	4/24/2030	7.7	1,250	116.9	3.3	Baa3/BBB-/-
KAZTRANSGAS JSC	KZTGKZ	XS1682544157	USD	4.4%		Energy	9/26/2027	6.1	750	108.4	3.0	Baa3/BBB-/-
TUPRAS-TURKIYE PETROL RA	TUPRST	XS1686704948	USD	4.5%		Energy	10/18/2024	3.7	700	92.4	6.7	B1/BB-/-
GEORGIAN RAILWAY JSC	GRAIL	XS0800346362	USD	7.8%		Industrial	7/11/2022	1.8	500	105.1	4.7	-/BB-/B+
INTERNATIONAL BANK OF AZ	IBAZAZ	XS1678463784	USD	3.5%		Financial	9/1/2024	3.7	1,000	92.7	5.6	-/B-/-
BANK OF GEORGIA JSC	GEBGG	XS1405775880	USD	6.0%		Financial	7/26/2023	2.7	350	104.2	4.4	Ba2/BB-/-
TBC BANK JSC	TBCBGE	XS1843434363	USD	5.8%		Financial	6/19/2024	3.4	300	102.1	5.1	Ba2/BB-/-
AKBANK TAS	AKBNK	USM0375YAK4	9 USD	5.0%		Financial	10/24/2022	2.0	500	98.4	5.9	B2/B+/-
AKBANK TAS	AKBNK	XS1210422074	USD	5.1%		Financial	3/31/2025	4.0	500	93.1	6.9	B2/B+/-
TC ZIRAAT BANKASI AS	TCZIRA	XS1223394914	USD	4.8%		Financial	4/29/2021	0.7	500	99.8	5.1	B2/B+/-
TC ZIRAAT BANKASI AS	TCZIRA	XS1605397394	USD	5.1%		Financial	5/3/2022	1.6	600	97.4	6.9	B2/B+/-
TC ZIRAAT BANKASI AS	TCZIRA	XS1691349010	USD	5.1%		Financial	9/29/2023	2.8	500	94.1	7.4	B2/B+/-
TURKIYE GARANTI BANKASI	GARAN	USM8931TAA7	1 USD	6.3%		Financial	4/20/2021	0.7	500	101.1	4.1	B2/B+/-
TURKIYE GARANTI BANKASI	GARAN	USM8931TAF6	B USD	5.3%		Financial	9/13/2022	1.9	750	99.3	5.6	B2/B+/-
TURKIYE GARANTI BANKASI	GARAN	XS1576037284	USD	5.9%		Financial	3/16/2023	2.3	500	99.6	6.1	B2/B+/-
TURKIYE GARANTI BANKASI	GARAN	XS2094608580	USD	5.3%		Financial	12/20/2024	3.8	50	93.9	6.9	-/B+/-
TURKIYE IS BANKASI A.S	ISCTR	XS1079527211	USD	5.0%		Financial	6/25/2021	0.9	750	100.0	4.9	B3/B+/-
TURKIYE IS BANKASI A.S	ISCTR	XS1390320981	USD	5.4%		Financial	10/6/2021	1.1	750	100.0	5.3	B3/B+/-
TURKIYE IS BANKASI A.S	ISCTR	XS1508390090	USD	5.5%		Financial	4/21/2022	1.6	600	99.1	6.1	B3/B+/-
TURKIYE IS BANKASI A.S	ISCTR	XS0847042024	USD			Financial	10/24/2022	2.0	1,000	97.1	7.6	Caa2/B-/-
TURKIYE IS BANKASI A.S	ISCTR	XS1003016018	USD	7.9%		Financial	12/10/2023	2.9	400	100.8	7.6	Caa3/B-/-
TURKIYE IS BANKASI A.S	ISCTR	XS1578203462	USD			Financial	4/25/2024	3.2	1,250	95.5	7.6	B3/B+/-
TURKIYE IS BANKASI A.S	ISCTR	XS2041003901	USD	8.1%		Financial	12/3/2029	5.8	50	88.6	10.1	NR/B+/-
YAPI VE KREDI BANKASI AS	YKBNK	XS1571399754	USD		5	Financial	2/24/2022	1.4	600	99.6	6.1	B2/B+/NR



Regional | Fixed Income Monthly Market Watch October 8, 2020

YAPI VE KREDI BANKASI AS	YKBNK	XS0861979440	USD	5.50%	Financial	12/6/2022	2.1	1,000	96.4	7.3	Caa1/B-/NR
YAPI VE KREDI BANKASI AS	YKBNK	XS1788516679	USD	6.10%	Financial	3/16/2023	2.3	500	97.9	7.0	B2/B+/NR
YAPI VE KREDI BANKASI AS	YKBNK	XS1634372954	USD	5.85%	Financial	6/21/2024	3.4	500	95.0	7.4	B2/B+/NR
YAPI VE KREDI BANKASI AS	YKBNK	XS1958649854	USD	8.25%	Financial	10/15/2024	3.4	500	102.0	7.7	B2/B+/NR
JSC GEORGIA CAPITAL	GEOCAP	XS1778929478	USD	6.13%	Financial	3/9/2024	3.1	300	96.3	7.4	B2/#N/A N/A/B
ALFA BANK (ALFA BOND)	ALFARU	US01538RAB50	USD	7.75%	Financial	4/28/2021	0.7	1,000	103.5	1.5	Ba1/BB+/BB+
CREDIT BANK OF MOSCOW (C	CRBKMO	XS1510534677	USD	5.88%	Financial	11/7/2021	1.2	500	103.5	2.5	NR/BB/BB-
CREDIT BANK OF MOSCOW (C	CRBKMO	US12504PAC41	USD	5.88%	Financial	11/7/2021	1.2	500	103.5	2.5	NR/BB/BB-
CREDIT BANK OF MOSCOW (C	CRBKMO	XS1759801720	USD	5.55%	Financial	2/14/2023	2.3	500	103.9	3.8	Ba3/BB/BB-
CREDIT BANK OF MOSCOW (C	CRBKMO	XS1964558339	USD	7.12%	Financial	6/25/2024	3.4	500	110.6	4.0	NR/BB/BB-
CREDIT BANK OF MOSCOW (C	CRBKMO	US12504PAG54	USD	7.12%	Financial	6/25/2024	3.4	500	110.6	4.0	NR/BB/BB-
CREDIT BANK OF MOSCOW (C	CRBKMO	XS2099763075	USD	4.70%	Financial	1/29/2025	4.0	600	101.2	4.4	NR/BB/BB-
CREDIT BANK OF MOSCOW (C	CRBKMO	US12504PAH38	USD	4.70%	Financial	1/29/2025	4.0	600	101.2	4.4	NR/BB/BB-
CREDIT BANK OF MOSCOW (C	CRBKMO	US12504PAF71	USD	5.55%	Financial	2/14/2023	2.3	500	103.9	3.8	Ba3/BB/BB-
SBERBANK (SB CAP SA)	SBERRU	XS0638572973	USD	5.72%	Financial	6/16/2021	0.8	1,000	103.2	1.1	Baa3/BBB/NR
SBERBANK (SB CAP SA)	SBERRU	XS0743596040	USD	6.13%	Financial	2/7/2022	1.4	1,500	105.4	2.0	Baa3/BBB/NR
SBERBANK (SB CAP SA)	SBERRU	US78406JAB08	USD	6.13%	Financial	2/7/2022	1.4	1,500	105.4	2.0	Baa3/BBB/NR
SBERBANK (SB CAP SA)	SBERRU	XS0848530977	USD	5.13%	Financial	10/29/2022	2.1	2,000	105.2	2.5	Ba1/BBB-/NR
SBERBANK (SB CAP SA)	SBERRU	US78406JAC80	USD	5.13%	Financial	10/29/2022	2.1	2,000	105.2	2.5	Ba1/BBB-/NR
SBERBANK (SB CAP SA)	SBERRU	XS0935311240	USD	5.25%	Financial	5/23/2023	2.6	1,000	106.3	2.7	NR/BBB-/NR
SBERBANK (SB CAP SA)	SBERRU	US78406JAD63	USD	5.25%	Financial	5/23/2023	2.6	1,000	106.3	2.7	NR/BBB-/NR
Georgian Global Utilities	CGEOLN	XS2208644059	USD	7.75%	Utilities	7/30/2025	3.4	250	101.0	7.5	NR/B+/B

Source: Bloomberg Data as of 5 October, 2020



Disclaimer

This document is the property of and has been prepared by JSC Galt & Taggart ("Galt & Taggart"), a member of Bank of Georgia Group plc ('Group") solely for informational purposes and independently of the respective companies mentioned herein. This document does not constitute or form part of, and should not be construed as, an offer or solicitation or invitation of an offer to buy, sell or subscribe for any securities or assets and nothing contained herein shall form the basis of any contract or commitment whatsoever or shall be considered as a recommendation to take any such actions.

Galt & Taggart is authorized to perform professional activities on the Georgian market. The distribution of this document in certain jurisdictions may be restricted by law. Persons into whose possession this document comes are required by Galt & Taggart to inform themselves about and to observe any and all restrictions applicable to them. This document is not directed to, or intended for distribution, directly or indirectly, to, or use by, any person or entity that is a citizen or resident located in any locality, state, country or other jurisdiction where such distribution, publication, availability or use would be contrary to law or regulation or which would require any registration or licensing within such jurisdiction.

Investments (or any short-term transactions) in emerging markets involve significant risk and volatility and may not be suitable for everyone. The recipients of this document must make their own investment decisions as they believe appropriate based on their specific objectives and financial situation. When doing so, such recipients should be sure to make their own assessment of the risks inherent in emerging market investments, including potential political and economic instability, other political risks including without limitation changes to laws and tariffs, and nationalization of assets, and currency exchange risk.

No representation, warranty or undertaking, express or implied, is or will be made by Galt & Taggart or any other member of the Group or their respective directors, employees, affiliates, advisers or agents or any other person as to, and no reliance should be placed on, the fairness, accuracy, completeness or correctness of this document and the information contained herein (and whether any information has been omitted from this document) and no reliance should be placed on it. This document should not be considered as a complete description of the markets, industries and/or companies referred to herein. Nothing contained in this document is, is to be construed as, or shall be relied on as legal, investment, business or tax advice, whether relating to the past or the future, by Galt & Taggart any other member of the Group or any of their respective directors, employees, affiliates, advisers or agents in any respect. Recipients are required to make their own independent investigation and appraisal of the matters discussed herein. Any investment decision should be made at the investor's sole discretion. To the extent permitted by law, Galt & Taggart, any other member of the Group and their respective directors, employees, affiliates, advisers or agents in any respect. Recipients are required to make their own independent investigation and appraisal of the matters discussed herein. Any investment decision should be made at the investor's sole discretion. To the extent permitted by law, Galt & Taggart, any other member of the Group and their respective directors, employees, affiliates, advisers and agents disclaim all liability whatsoever (in negligence or otherwise) for any loss or damages however arising, directly or indirectly, from any use of this document or its contents or otherwise arising in connection with this document, or for any act, or failure to act, by any party, on the basis of this document.

The information in this document is subject to verification, completion and change without notice and Galt & Taggart is not under any obligation to update or keep current the information contained herein. The delivery of this document shall not, under any circumstances, create any implication that there has been no change in the information since the date hereof or the date upon which this document has been most recently updated, or that the information contained in this document is correct as at any time subsequent to the date on which it is supplied or, if different, the date indicated in the document containing the same. No representation or warranty, expressed or implied, is made by Galt & Taggart or any other member of the Group, or any of their respective directors, employees, affiliates, advisers or agents with respect to the accuracy or completeness of such information.

The information provided and opinions expressed in this document are based on the information available as of the issue date and are solely those of Galt & Taggart as part of its internal research coverage. Opinions, forecasts and estimates contained herein are based on information obtained from third party sources believed to be reliable and in good faith, and may change without notice. Third party publications, studies and surveys generally state that the data contained therein have been obtained from sources believed to be reliable, but that there is no guarantee of the accuracy or completeness of such data. Accordingly, undue reliance should not be placed on any such data contained in this document. Neither Galt & Taggart, any other member of the Group, nor their respective directors, employees, affiliates, advisors or agents make any representation or warranty, express or implied, of this document's usefulness in predicting the future performance, or in estimating the current or future value, of any security or asset.

Galt & Taggart does, and seeks to do, and any other member of the Group may or seek to do business with companies covered in its research. As a result, investors should be aware of a potential conflict of interest that may affect the objectivity of the information contained in this document.

Unauthorized copying, distribution, publication or retransmission of all or any part of this document by any medium or in any form for any purpose is strictly prohibited.

The recipients of this document are responsible for protecting against viruses and other destructive items. Receipt of the electronic transmission is at risk of the recipient and it is his/her responsibility to take precautions to ensure that it is free from viruses and other items of a destructive nature.

Galt & Taggart

Address: 79 D. Agmashenebeli Avenue, Tbilisi 0102, Georgia Tel: + (995) 32 2401 111 Email: gt@gt.ge