

Weekly Market Watch

Weekly Market Watch | Georgia January 11, 2021

Economy

Inflation was 2.4% y/y and -1.0% m/m in December 2020

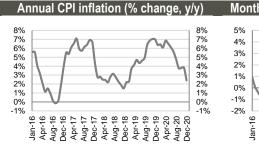
Annual CPI inflation retreated to 2.4% in December 2020, from 3.8% y/y in November 2020, according to Geostat. The decline in inflation mostly reflected the government's subsidies for utility bills, subtracting 1.94ppts from overall inflation rate. Core inflation (non-food, non-energy) was 5.3% in December, while core inflation excluding tobacco was 4.9%. By categories, annual inflation was mainly driven by price changes in food and non-alcoholic beverages (+6.8% y/y, +2.19ppts), health (+9.6% y/y, +0.76ppts), alcoholic beverages and tobacco (+8.6% y/y, +0.56ppts), housing, water, electricity, gas and other fuels (-21.7% y/y, -1.94ppts) and transport (-2.3% y/y, -0.28ppts) categories. On a monthly basis, there was 1.0% deflation in December 2020, reflecting price decrease in utility categories due to the government's subsidies.

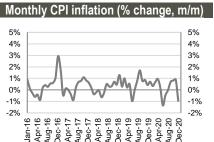
International reserves at US\$ 3.9bn in December 2020

Gross international reserves increased by 11.5% y/y to US\$ 3.9bn in December 2020 according to NBG. On a monthly basis, the reserves were up by 4.3% (+US\$ 159.6mn). Changes in reserves were attributed to the disbursement of donor funds to the budget and FX sales totaling US\$ 49.8mn by NBG in December 2020.

NBG sold US\$ 40mn

On 6 January 2020, the NBG intervened on the FX market and sold US\$ 40mn to limit GEL volatility.





Source: Geostat

Key mac	ro indica	ators	
	2017	2018	2019
GDP (% change)	4.8%	4.8%	5.0%
GDP per capita (ppp)	13,596	14,584	15,634
GDP per capita (US\$)	4,359	4,722	4,696
Population (mn)	3.7	3.7	3.7
Inflation (eop)	6.7%	1.5%	7.0%
Gross reserves (US\$ bn)	3.0	3.3	3.5
CAD (% of GDP)	8.1%	6.8%	5.5%
Fiscal deficit (% of GDP)	2.7%	2.3%	2.1%
Total public debt (% of GDP)	39.4%	38.9%	40.4%

Source: Official data, Galt & Taggart

Real GDP growth, % 8% 4% 0% -4% -8% -12%

-16%

Source: Geostat

8%

4%

0%

-4%

-8%

-12%

-16%

International ranking, 2019-20

Ease of Doing Business # 7 (Top 10)
Economic Freedom Index # 12 (mostly free)
Global Competitiveness Index # 74

Source: World Bank, Heritage Foundaition and World Economic Forum

Georgia sovereign credit ratings STANDARD **Fitch** Katings Moody's &POOR'S INVESTORS SERVICE BB Ba₂ Stable Stable Negative Affirmed Affirmed Aug-2020 Aug-2020 Aug-2020

Source: Rating agencies

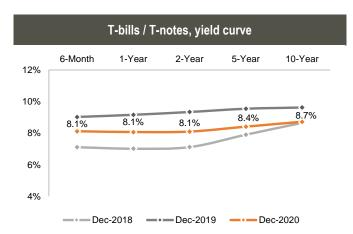


Money market

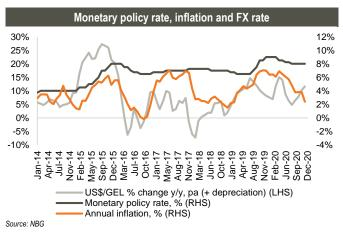
There were no treasury securities auction last week. The nearest treasury security auction is scheduled for January 18, 2021, where GEL 25.0mn nominal value 10-year Benchmark Bonds will be sold.

	T-bills / T-n	otes in 202	1
Maturity	YTD placements, GEL mn	Remaining placements, GEL mn	Outstanding amount, GEL mn*
6-month	0	165	150
1-year	0	165	670
2-year	0	220	1,460
5-year	0	420	2,174
10-year	0	100	1,237
Total Source: MoF	0	1,070	5,691

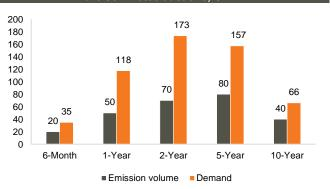
Note: * As of 30 November 2020



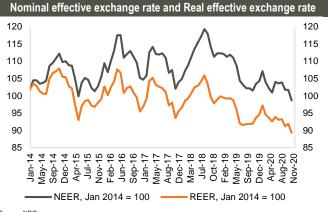
Source: NBG



Emission volume vs. demand on latest T-bil0ls / T-notes auctions, GEL mn



Source: NBG



Source: NBG

Note: Index growth means appreciation of exchange rate, decline means depreciation of exchange rate




Fixed income

Corporate Eurobonds: Bank of Georgia Group Eurobonds (GEBGG) closed at 3.73% yield, trading at 105.45 (-0.33% w/w). Georgia Capital Eurobonds (GEOCAP) were trading at 100.90 (+0.29% w/w), yielding 5.81%.

GOGC Eurobonds (GEOROG) were trading at 100.83 (-0.15% w/w), yielding 3.80%. Georgian Railway Eurobonds (GRAIL) traded at a premium at 105.96 (+0.15% w/w), yielding 3.62%.

Georgian Sovereign Eurobonds (GEORG) closed at 101.46 (-0.16% w/w) at 1.02% yield to maturity.





Source: Bloomberg Note: For Silknet duration calculation call date is taken as maturity.

	Georgian bonds performance									
			Georgia	n Eurobonds p	erformance	·				
Issuer	Currency	Amount, mn	Coupon	Maturity date	Ratings (Fitch/S&P/Moody/ Scope)	Mid price	Mid yield, %	Z-spread, bps		
Georgia	US\$	500	6.875%	Apr-21	BB/BB/Ba2	101.46	1.02	79.32		
GRAIL 07/22	US\$	500	7.750%	Jul-22	BB-/B+/-	105.96	3.62	342.54		
GEOROG 04/21	US\$	250	6.750%	Apr-21	-/BB-/-	100.83	3.80	359.78		
GEBGG 07/23	US\$	350	6.000%	Jul-23	BB-/-/Ba2	105.45	3.73	347.47		
GEBGG 11 1/8 PERP	US\$	100	11.125%	n/a	B-/-/-	107.02	9.13	839.38		
GEOCAP 03/24	US\$	300	6.125%	Mar-24	-/B/B2	100.90	5.81	549.97		
SILKNET 04/24	US\$	200	11.000%	Apr-24	B/-/B1	109.03	7.77	728.95		
TBC 06/24	US\$	300	5.750%	Jun-24	BB-/-/Ba2	104.52	4.32	397.78		
TBC PERP	US\$	125	10.775%	n/a	B-/-/-	103.51	9.60	925.84		
GGU 07/25	US\$	250	7.750%	Jul-25	B+/B/-/-	102.54	7.09	658.04		
			Georgia	n local bonds p	performance					
KTW 12/22	US\$	10	9.00%	Dec-22	-/-/-	n/a	n/a	n/a		
GWP 12/21	GEL	30	12.50%	Dec-21	BB-/-/-	n/a	n/a	n/a		
M2CA 12/21	US\$	30	7.50%	Dec-21	-/-/-	100.47	7.00	n/a		
M2RE 10/22	US\$	35	7.50%	Oct-22	-/-/-	100.39	7.25	n/a		
GLC 06/21	US\$	5	6.50%	Jun-21	-/-/-	n/a	n/a	n/a		
GLC 08/21	US\$	10	7.50%	Aug-21	-/-/-	99.99	7.50	n/a		
GLC 08/22	US\$	10	7.50%	Aug-22	-/-/-	n/a	n/a	n/a		
CRYSTAL 02/21	GEL	15	13.00%	Feb-21	B/-/-/-	100.00	12.00	n/a		
Nikora Trade 08/21	GEL	25	9.00%	Aug-21	-/-/-/B+	n/a	n/a	n/a		
SILKNET 04/24	GEL	34	12.50%	Apr-24	B+/-/B1/-	n/a	n/a	n/a		
Geo. Beer Company	GEL	25	13.00%	Dec-23	-/-/-/BB-	n/a	n/a	n/a		
Lisi Lake Development	US\$	12	8.00%	Dec-21	-/-/-/B+	n/a	n/a	n/a		
Tegeta 04/22	GEL	30	10.75%	Apr-22	-/-/-/BB-	n/a	n/a	n/a		
Swiss Capital 09/21	GEL	10	13.25%	Sep-21	B-/-/-	100.00	14.25	n/a		
EVEX 11/24	GEL	50	12.10%	Nov-24	-/-/-/BB	n/a	n/a	n/a		

Source: Bloomberg



Fixed income, continued

	Eastern European sovereign 10-year bonds performance									
Issuer	Currency	Amount, mn	Coupon	Maturity date	Ratings (Fitch/S&P/Moody)	Mid price	Mid yield, %	Z-spread, bps		
Georgia	US\$	500	6.875%	Apr-21	BB/BB/Ba2	101.46	1.02	79.32		
Azerbaijan	US\$	174	2.820%	Sep-21	BB+/-/Ba2	101.03	1.18	98.96		
Belarus	US\$	800	6.875%	Feb-23	B/B/B3	104.54	4.61	437.99		
Kazakhstan	US\$	1,500	3.875%	Oct-24	BBB/BBB-/Baa3	111.24	0.83	44.89		
Russia	US\$	3,000	4.875%	Sep-23	BBB/BBB-/Baa3	110.07	1.05	78.48		
Turkey	US\$	2,000	5.625%	Mar-21	BB-/-/B2	100.78	1.99	176.85		
Ukraine	US\$	1,409	7.750%	Sep-21	B/B/B3	103.75	1.80	160.42		

Source: Bloomberg

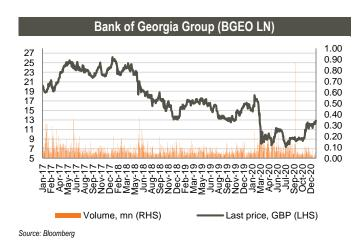


Equities

Bank of Georgia Group (BGEO LN) shares closed at GBP 12.82/share (+5.08% w/w and +6.13% m/m). More than 152k shares traded in the range of GBP 12.00 - 12.88/share. Average daily traded volume was 30k in the last 4 weeks. The volume of BGEO shares traded was at 0.31% of its capitalization.

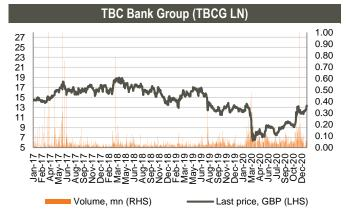
Georgia Capital (CGEO LN) shares closed at GBP 5.56/share (+2.96% w/w and +4.51% m/m). More than 167k shares traded in the range of GBP 5.25 - 5.68/share. Average daily traded volume was 33k in the last 4 weeks. The volume of CGEO shares traded was at 0.46% of its capitalization.

TBC Bank Group (TBCG LN) closed the week at GBP 13.24/share (+5.92% w/w and +11.26% m/m). More than 243k shares changed hands in the range of GBP 12.34 - 13.42/share. Average daily traded volume was 54k in the last 4 weeks. The volume of TBCG shares traded was at 0.44% of its capitalization.





Source: Bloomberg



Source: Bloomberg



Equities, continued

	Eastern European banks										
								Р	/E	Р	/B
	Ticker	Currency	Share price	Mcap, mn	6M chg	y/y chg	YTD chg	2020F	2021F	2020F	2021F
Bank of Georgia	BGEO	GBP	12.82	630	18.7%	-16.7%	5.1%	8.86x	5.25x	1.01x	0.86x
TBC	TBC	GBP	13.24	728	47.4%	8.5%	5.9%	6.69x	6.13x	1.04x	0.91x
Halyk Bank	HSBK	US\$	12.35	3,629	-2.0%	-10.8%	6.0%	5.14x	4.71x	1.00x	0.94x
VTB Bank	VTBR	US\$	1.00	6,506	6.8%	-32.8%	5.2%	7.34x	3.28x	0.36x	0.34x
Akbank	AKBNK	TRY	7.51	39,052	27.1%	-5.7%	8.4%	9.20x	6.82x	0.90x	0.78x
Garanti	GARAN	TRY	10.76	45,192	31.9%	-3.1%	3.8%	9.06x	6.37x	0.97x	0.82x
Isbank	ISCTR	TRY	7.38	33,210	37.4%	19.0%	5.4%	6.86x	5.09x	0.69x	0.61x
PKO	PKO	PLN	32.65	40,813	40.0%	-4.2%	13.7%	14.46x	13.55x	0.89x	0.85x
PEKAO	PEO	PLN	68.56	17,995	25.8%	-30.8%	12.2%	14.33x	12.78x	0.70x	0.67x
Millennium	MIL	PLN	3.90	4,731	29.1%	-33.5%	19.3%	13.22x	12.08x	0.51x	0.51x
Mbank	MBK	PLN	212.00	8,975	-7.5%	-46.0%	18.3%	25.34x	18.37x	0.52x	0.51x
BRD	BRD	RON	15.24	10,621	31.2%	-1.7%	2.6%	12.84x	12.56x	1.14x	1.20x
Banca Transilvania	TLV	RON	2.28	11,866	20.0%	-2.2%	1.1%	12.09x	10.65x	1.53x	1.48x
OTP	OTPD	USD	22.80	12,768	0.0%	7.5%	0.0%	12.78x	11.37x	0.71x	0.66x
Komercni	KOMB	CZK	713.00	135,505	26.4%	-13.8%	8.5%	16.12x	14.07x	1.13x	1.09x
Mean								11.62x	9.54x	0.87x	0.81x
Median								12.09x	10.65x	0.90x	0.82x

Source: Bloomberg, S&P Capital IQ

Investment management companies											
								P	/E	P	/B
	Ticker	Currency	Share price	Mcap, mn	6M chg	y/y chg	YTD chg	2020F	2021F	2020F	2021F
Georgia Capital	CGEO	GBP	5.56	204	22.6%	-37.5%	3.0%	n/a	n/a	n/a	n/a
Tinc Comm	TINC	EUR	12.80	349	-4.1%	-4.1%	-1.2%	n/a	n/a	n/a	n/a
Sabanci Holding	SAHOL	TRY	11.69	23,852	26.4%	21.9%	2.0%	7.14x	6.21x	0.92x	0.77x
Deutsche Beteiligungs	DBAN	EUR	36.55	550	24.1%	-5.3%	10.4%	n/a	11.98x	1.20x	1.16x
Eurazeo	RF	EUR	57.20	4,505	25.6%	-4.5%	3.1%	31.95x	8.70x	0.77x	0.72x
Carlyle Group	CG	USD	31.93	3,533	12.0%	1.4%	1.5%	5.52x	4.71x	5.50x	5.84x
Mean								14.87x	7.90x	2.10x	2.12x
Median								7.14x	7.45x	1.06x	0.97x



Disclaimer

This document is the property of and has been prepared by JSC Galt & Taggart ("Galt & Taggart"), a member of Bank of Georgia group PLC ("Group") solely for informational purposes and independently of the respective companies mentioned herein. This document does not constitute or form part of, and should not be construed as, an offer or solicitation or invitation of an offer to buy, sell or subscribe for any securities or assets and nothing contained herein shall form the basis of any contract or commitment whatsoever or shall be considered as a recommendation to take any such actions.

Galt & Taggart is authorized to perform professional activities on the Georgian market. The distribution of this document in certain jurisdictions may be restricted by law. Persons into whose possession this document comes are required by Galt & Taggart to inform themselves about and to observe any and all restrictions applicable to them. This document is not directed to, or intended for distribution, directly or indirectly, to, or use by, any person or entity that is a citizen or resident located in any locality, state, country or other jurisdiction where such distribution, publication, availability or use would be contrary to law or regulation or which would require any registration or licensing within such jurisdiction.

Investments (or any short-term transactions) in emerging markets involve significant risk and volatility and may not be suitable for everyone. The recipients of this document must make their own investment decisions as they believe appropriate based on their specific objectives and financial situation. When doing so, such recipients should be sure to make their own assessment of the risks inherent in emerging market investments, including potential political and economic instability, other political risks including without limitation changes to laws and tariffs, and nationalization of assets, and currency exchange risk.

No representation, warranty or undertaking, express or implied, is or will be made by Galt & Taggart or any other member of the Group or their respective directors, employees, affiliates, advisers or agents or any other person as to, and no reliance should be placed on, the fairness, accuracy, completeness or correctness of this document and the information contained herein (and whether any information has been omitted from this document) and no reliance should be placed on it. This document should not be considered as a complete description of the markets, industries and/or companies referred to herein. Nothing contained in this document is, is to be construed as, or shall be relied on as legal, investment, business or tax advice, whether relating to the past or the future, by Galt & Taggart any other member of the Group or any of their respective directors, employees, affiliates, advisers or agents in any respect. Recipients are required to make their own independent investigation and appraisal of the matters discussed herein. Any investment decision should be made at the investor's sole discretion. To the extent permitted by law, Galt & Taggart, any other member of the Group and their respective directors, employees, affiliates, advisers and agents disclaim all liability whatsoever (in negligence or otherwise) for any loss or damages however arising, directly or indirectly, from any use of this document or its contents or otherwise arising in connection with this document, or for any act, or failure to act, by any party, on the basis of this document.

The information in this document is subject to verification, completion and change without notice and Galt & Taggart is not under any obligation to update or keep current the information contained herein. The delivery of this document shall not, under any circumstances, create any implication that there has been no change in the information since the date hereof or the date upon which this document has been most recently updated, or that the information contained in this document is correct as at any time subsequent to the date on which it is supplied or, if different, the date indicated in the document containing the same. No representation or warranty, expressed or implied, is made by Galt & Taggart or any other member of the Group, or any of their respective directors, employees, affiliates, advisers or agents with respect to the accuracy or completeness of such information.

The information provided and opinions expressed in this document are based on the information available as of the issue date and are solely those of Galt & Taggart as part of its internal research coverage. Opinions, forecasts and estimates contained herein are based on information obtained from third party sources believed to be reliable and in good faith, and may change without notice. Third party publications, studies and surveys generally state that the data contained therein have been obtained from sources believed to be reliable, but that there is no guarantee of the accuracy or completeness of such data. Accordingly, undue reliance should not be placed on any such data contained in this document. Neither Galt & Taggart, any other member of the Group, nor their respective directors, employees, affiliates, advisors or agents make any representation or warranty, express or implied, of this document's usefulness in predicting the future performance, or in estimating the current or future value, of any security or asset.

Galt & Taggart does, and seeks to do, and any other member of the Group may or seek to do business with companies covered in its research. As a result, investors should be aware of a potential conflict of interest that may affect the objectivity of the information contained in this document.

Unauthorized copying, distribution, publication or retransmission of all or any part of this document by any medium or in any form for any purpose is strictly prohibited.

The recipients of this document are responsible for protecting against viruses and other destructive items. Receipt of the electronic transmission is at risk of the recipient and it is his/her responsibility to take precautions to ensure that it is free from viruses and other items of a destructive nature.

Galt & Taggart

Address: 79 D. Agmashenebeli Avenue, Tbilisi 0102, Georgia

Tel: + (995) 32 2401 111 **Email:** gt@gt.ge