

Weekly Market Watch

Weekly Market Watch | Georgia September 21, 2020

Economy

Money transfers up 25.8% y/y in August 2020

In August 2020, money transfers increased 25.8% y/y to US\$ 184.2mn, after growing 22.1% y/y in the previous month, according to NBG. From major remitting countries, money transfers increased strongly from Italy (+35.9% y/y, 15.2% of total), USA (+45.8% y/y, 12.0% of total) and Greece (+40.1% y/y, 11.2% of total). Meanwhile, remittances declined from Russia (-1.5% y/y, 19.0% of total). Overall, in 8M20 money transfers were up 3.2% y/y to US\$ 1.1bn.

Trade deficit down 27.1% y/y in August 2020

In August 2020, trade deficit narrowed by 27.1% y/y to US\$ 350.8mn according to Geostat's preliminary figures as exports decreased by 7.5% y/y to US\$ 292.4mn and imports fell by 19.3% y/y to US\$ 643.3mn. In 8M20, trade deficit was down 19.3% y/y to US\$ 2.9bn as exports decreased by 14.7% y/y and imports were down 17.5% y/y. Detailed foreign trade statistics will be available on September 21, 2020.

NBG kept its policy rate unchanged at 8.0%

At its meeting on 16 September 2020, NBG's monetary policy committee decided to keep its policy rate unchanged at 8.0%. Based on NBG's forecast, the downward trend of inflation will continue through 1H21. According to NBG, expected change in inflation is largely driven by weak demand. However, the committee took into consideration the risks of inflation expectation associated with the increased volatility in FX markets and the potential supply-side risks. The next committee meeting is scheduled for 28 October 2020.

NBG sold US\$ 40mn

On 16 September 2020, the NBG intervened on the FX market and sold US\$ 40mn to limit GEL volatility. This was 13th FX intervention YTD for a total sale of US\$ 409.7mn through FX auctions.

Key mac	ro indica	ators	
	2017	2018	2019
GDP (% change)	4.8%	4.8%	5.1%
GDP per capita (ppp)	11,485	12,417	13,559
GDP per capita (US\$)	4,359	4,722	4,763
Population (mn)	3.7	3.7	3.7
Inflation (eop)	6.7%	1.5%	7.0%
Gross reserves (US\$ bn)	3.0	3.3	3.5
CAD (% of GDP)	8.1%	6.8%	5.1%
Fiscal deficit (% of GDP)	2.7%	2.3%	2.0%
Total public debt (% of GDP)	39.4%	38.9%	39.8%

Source: Official data, Galt & Taggart

Real GDP growth, % 8% 4% 0% -4% -8% -12% -16%

Source: Geostat

International ranking, 2019-20

Ease of Doing Business # 7 (Top 10)
Economic Freedom Index # 12 (mostly free)
Global Competitiveness Index # 74

Source: World Bank, Heritage Foundaition and World Economic Forum

Georgia sovereign credit ratings STANDARD **Fitch** Katings Moody's &POOR'S INVESTORS SERVICE вв Ba2 BB Stable Stable Negative Affirmed Affirmed Affirmed Aug-2020 Mar-2020 Aug-2020

Source: Rating agencies

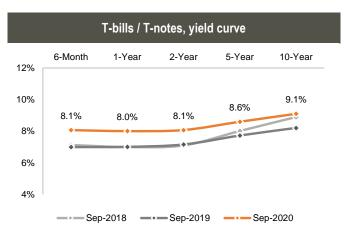


Money market

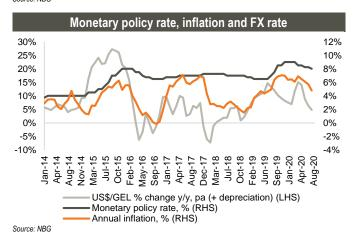
There were no treasury securities auction last week. The nearest treasury securities auction is scheduled for September 22, 2020, where GEL 80.0mn nominal value 5-year Benchmark Bonds will be sold.

	I-DIIIS / I-N	otes in zuzi	J
Maturity	YTD placements, GEL mn	Remaining placements, GEL mn	Outstanding amount, GEL mn*
6-month	290	60	180
1-year	510	150	680
2-year	630	210	1,250
5-year	640	320	1,928
10-year	110	40	1,197
Total	2,200	780	5,235

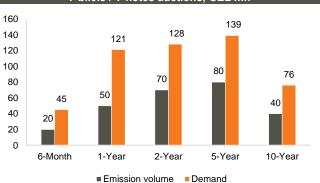
Source: MoF Note: * As of 31 August 2020



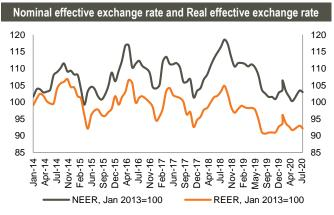
Source: NBG



Emission volume vs. demand on latest T-bil0ls / T-notes auctions, GEL mn



Source: NBG



Source: NBG Note: Index growth means appreciation of exchange rate, decline means depreciation of exchange rate

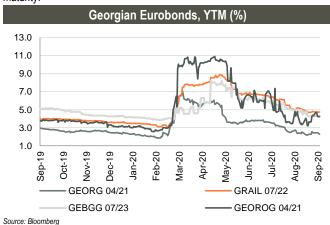


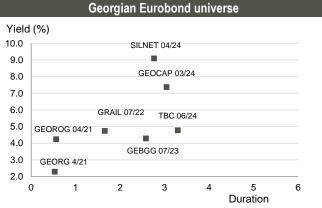
Fixed income

Corporate Eurobonds: Bank of Georgia Group Eurobonds (GEBGG) closed at 4.29% yield, trading at 104.54 (-0.01% w/w). Georgia Capital Eurobonds (GEOCAP) were trading at 96.25 (+0.19% w/w), yielding 7.37%.

GOGC Eurobonds (GEOROG) were trading at 101.45 (+0.10% w/w), yielding 4.24%. Georgian Railway Eurobonds (GRAIL) traded at a premium at 105.14 (-0.03% w/w), yielding 4.74%.

 $\textbf{Georgian Sovereign Eurobonds} \ (\text{GEORG}) \ \text{closed at } 102.52 \ (\text{unchanged w/w}) \ \text{at } 2.29\% \ \text{yield to maturity}.$





Source: Bloomberg

			Geor	gian bonds perf	ormance			
			Georgia	n Eurobonds p	erformance			
Issuer	Currency	Amount, mn	Coupon	Maturity date	Ratings (Fitch/S&P/Moody/ Scope)	Mid price	Mid yield, %	Z-spread, bps
Georgia	US\$	500	6.875%	Apr-21	BB/BB/Ba2	102.52	2.29	203.75
GRAIL 07/22	US\$	500	7.750%	Jul-22	BB-/B+/-	105.14	4.74	443.60
GEOROG 04/21	US\$	250	6.750%	Apr-21	BB/BB-/-	101.45	4.24	411.65
GEBGG 07/23	US\$	350	6.000%	Jul-23	BB-/-/Ba2	104.54	4.29	410.51
GEBGG 11 1/8 PERP	US\$	100	11.125%	n/a	B-/-/-	101.94	9.48	1,022.05
GEOCAP 03/24	US\$	300	6.125%	Mar-24	-/B/B2	96.25	7.37	712.82
SILKNET 04/24	US\$	200	11.000%	Apr-24	B+/-/B1	105.66	9.09	883.27
TBC 06/24	US\$	300	5.750%	Jun-24	BB-/-/Ba2	103.29	4.78	451.18
TBC PERP	US\$	125	10.775%	n/a	B-/-/-	102.52	9.61	989.81
GGU 07/25	US\$	250	7.750%	Jul-25	-/B/-/-	101.07	7.48	715.29
			Georgia	n local bonds p	performance			
GWP 12/21	GEL	30	12.50%	Dec-21	BB-/-/-	n/a	n/a	n/a
M2CA 12/21	US\$	30	7.50%	Dec-21	-/-/-	99.40	8.00	n/a
M2RE 10/22	US\$	35	7.50%	Oct-22	-/-/-	97.07	8.00	n/a
GLC 06/21	US\$	5	6.50%	Jun-21	-/-/-	99.08	7.75	n/a
GLC 08/21	US\$	10	7.50%	Aug-21	-/-/-	99.78	7.75	n/a
GLC 08/22	US\$	10	7.50%	Aug-22	-/-/-	100.45	7.25	n/a
CRYSTAL 02/21	GEL	15	13.00%	Feb-21	B/-/-/-	100.00	12.00	n/a
Nikora Trade 08/21	GEL	25	9.00%	Aug-21	-/-/-/B+	n/a	n/a	n/a
SILKNET 04/24	GEL	34	12.50%	Apr-24	B+/-/B1/-	n/a	n/a	n/a
Geo. Beer Company	GEL	25	13.00%	Dec-23	-/-/-/BB-	n/a	n/a	n/a
Lisi Lake Development	US\$	12	8.00%	Dec-21	-/-/-/B+	n/a	n/a	n/a
Tegeta 04/22	GEL	30	10.75%	Apr-22	-/-/-/BB-	n/a	n/a	n/a
Swiss Capital 09/21	GEL	10	13.25%	Sep-21	B-/-/-	100.00	14.25	n/a
EVEX 11/24	GEL	50	12.10%	Nov-24	-/-/-/BB	n/a	n/a	n/a



Fixed income, continued

	Eastern European sovereign 10-year bonds performance									
Issuer	Currency	Amount, mn	Coupon	Maturity date	Ratings (Fitch/S&P/Moody)	Mid price	Mid yield, %	Z-spread, bps		
Georgia	US\$	500	6.875%	Apr-21	BB/BB/Ba2	102.52	2.29	203.75		
Armenia	US\$	500	6.000%	Sep-20	BB-/-/Ba3	99.92	9.49	1,361.45		
Azerbaijan	US\$	174	2.820%	Sep-21	BB+/-/Ba2	101.13	1.61	136.65		
Belarus	US\$	800	6.875%	Feb-23	B/B/B3	99.65	7.03	673.31		
Kazakhstan	US\$	1,500	3.875%	Oct-24	BBB/BBB-/Baa3	110.14	1.30	100.23		
Russia	US\$	3,000	4.875%	Sep-23	BBB/BBB-/Baa3	110.21	1.37	111.70		
Turkey	US\$	2,000	5.625%	Mar-21	BB-/-/B1	101.04	3.59	325.42		
Ukraine	US\$	1,409	7.750%	Sep-21	B/B/Caa1	103.49	3.93	362.96		

Source: Bloomberg

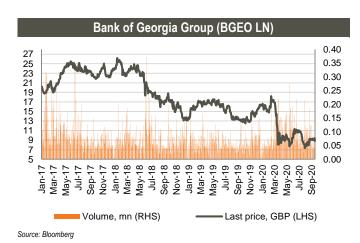


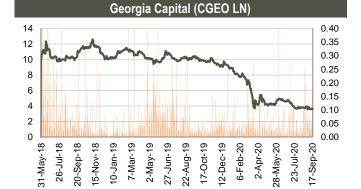
Equities

Bank of Georgia Group (BGEO LN) shares closed at GBP 8.85/share (-2.32% w/w and +11.60% m/m). More than 1.2mn shares traded in the range of GBP 8.85 -9.52/share. Average daily traded volume was 117k in the last 4 weeks. FTSE 250 Index, of which BGEO is a constituent, gained 0.08% w/w and lost 0.30% m/m. The volume of BGEO shares traded was at 2.54% of its capitalization.

Georgia Capital (CGEO LN) shares closed at GBP 3.63/share (+0.83% w/w and -4.22% m/m). More than 1.5mn shares traded in the range of GBP 3.50 - 3.74/share. Average daily traded volume was 140k in the last 4 weeks. The volume of CGEO shares traded was at 4.33% of its capitalization.

TBC Bank Group (TBCG LN) closed the week at GBP 10.14/share (+6.74% w/w and +16.42% m/m). More than 469k shares changed hands in the range of GBP 9.32 - 10.16/share. Average daily traded volume was 66k in the last 4 weeks. The volume of TBCG shares traded was at 0.85% of its capitalization.

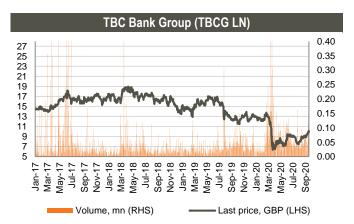




Last price, GBP (LHS)

Source: Bloomberg

Volume, mn (RHS)





Equities, continued

Eastern European banks											
								P/E		P/B	
	Ticker	Currency	Share price	Mcap, mn	6M chg	y/y chg	YTD chg	2019	2020F	2019	2020F
Bank of Georgia TBC	BGEO TBC	GBP GBP	8.85 10.14	435 558	6.4% 11.1%	-32.2% -17.7%	-45.5% -22.0%	3.57x 4.14x	7.29x 6.97x	0.78x 0.80x	0.73x 0.81x
Halyk Bank	HSBK	US\$	11.35	3,335	51.3%	-14.7%	-15.0%	3.97x	4.51x	0.80x 0.95x	0.01x 0.91x
VTB Bank	VTBR	US\$	0.88	5,712	24.3%	-33.3%	-39.7%	2.18x	4.45x	0.33x	0.33x
Akbank	AKBNK	TRY	4.87	25,324	-16.9%	-36.1%	-40.0%	5.24x	5.83x	0.54x	0.59x
Garanti	GARAN	TRY	6.66	27,972	-16.8%	-29.7%	-40.2%	4.84x	5.40x	0.57x	0.63x
Isbank	ISCTR	TRY	4.97	22,365	-0.6%	-17.2%	-22.5%	4.29x	4.89x	0.45x	0.48x
PKO	PKO	PLN	21.41	26,763	2.0%	-48.1%	-37.9%	6.25x	10.41x	0.64x	0.59x
PEKAO	PEO	PLN	50.52	13,260	-4.2%	-52.3%	-49.7%	5.96x	12.53x	0.56x	0.53x
Millennium	MIL	PLN	2.83	3,433	-22.6%	-55.0%	-51.6%	4.58x	12.65x	0.37x	0.37x
Mbank	MBK	PLN	182.60	7,731	-24.5%	-43.2%	-53.1%	6.15x	15.18x	0.47x	0.44x
BRD	BRD	RON	12.86	8,962	12.8%	-6.1%	-18.8%	5.89x	11.88x	1.14x	0.99x
Banca Transilvania	TLV	RON	2.46	12,831	42.2%	3.6%	-5.2%	7.04x	14.65x	1.45x	1.55x
OTP	OTPD	USD	22.80	12,768	0.0%	7.5%	7.5%	9.60x	14.05x	0.82x	0.74x
Komercni	KOMB	CZK	494.50	93,979	1.8%	-39.0%	-40.4%	6.23x	12.27x	0.89x	0.82x
Mean								5.33x	9.53x	0.72x	0.70x
Median								5.24x	10.41x	0.64x	0.63x

Source: Bloomberg, S&P Capital IQ

Investment management companies											
								Р	/E	P	P/B
	Ticker	Currency	Share price	Mcap, mn	6M chg	y/y chg	YTD chg	2019	2020F	2019	2020F
Georgia Capital	CGEO	GBP	3.63	133	-15.8%	-64.6%	-60.6%	5.09x	n/a	0.36x	n/a
Tinc Comm	TINC	EUR	13.30	363	16.7%	0.2%	-0.4%	n/a	n/a	n/a	n/a
Sabanci Holding	SAHOL	TRY	7.77	15,854	5.6%	-16.7%	-18.6%	4.66x	4.83x	0.54x	0.59x
Deutsche Beteiligungs	DBAN	EUR	31.75	478	32.6%	0.5%	-19.5%	11.86x	nmf	1.06x	1.03x
Eurazeo	RF	EUR	47.34	3,729	17.5%	-24.8%	-22.4%	11.68x	26.27x	0.70x	0.64x
Carlyle Group	CG	USD	24.73	2,737	44.8%	-5.3%	-22.9%	14.27x	4.38x	1.53x	3.50x
Mean								9.51x	11.82x	0.84x	1.44x
Median								11.68x	4.83x	0.70x	0.84x
Median Source: Pleambora, S&P Capita	110							11.68X	4.83x	0.70x	_

Source: Bloomberg, S&P Capital IQ



Disclaimer

This document is the property of and has been prepared by JSC Galt & Taggart ("Galt & Taggart"), a member of Bank of Georgia group PLC ("Group") solely for informational purposes and independently of the respective companies mentioned herein. This document does not constitute or form part of, and should not be construed as, an offer or solicitation or invitation of an offer to buy, sell or subscribe for any securities or assets and nothing contained herein shall form the basis of any contract or commitment whatsoever or shall be considered as a recommendation to take any such actions.

Galt & Taggart is authorized to perform professional activities on the Georgian market. The distribution of this document in certain jurisdictions may be restricted by law. Persons into whose possession this document comes are required by Galt & Taggart to inform themselves about and to observe any and all restrictions applicable to them. This document is not directed to, or intended for distribution, directly or indirectly, to, or use by, any person or entity that is a citizen or resident located in any locality, state, country or other jurisdiction where such distribution, publication, availability or use would be contrary to law or regulation or which would require any registration or licensing within such jurisdiction.

Investments (or any short-term transactions) in emerging markets involve significant risk and volatility and may not be suitable for everyone. The recipients of this document must make their own investment decisions as they believe appropriate based on their specific objectives and financial situation. When doing so, such recipients should be sure to make their own assessment of the risks inherent in emerging market investments, including potential political and economic instability, other political risks including without limitation changes to laws and tariffs, and nationalization of assets, and currency exchange risk.

No representation, warranty or undertaking, express or implied, is or will be made by Galt & Taggart or any other member of the Group or their respective directors, employees, affiliates, advisers or agents or any other person as to, and no reliance should be placed on, the fairness, accuracy, completeness or correctness of this document and the information contained herein (and whether any information has been omitted from this document) and no reliance should be placed on it. This document should not be considered as a complete description of the markets, industries and/or companies referred to herein. Nothing contained in this document is, is to be construed as, or shall be relied on as legal, investment, business or tax advice, whether relating to the past or the future, by Galt & Taggart any other member of the Group or any of their respective directors, employees, affiliates, advisers or agents in any respect. Recipients are required to make their own independent investigation and appraisal of the matters discussed herein. Any investment decision should be made at the investor's sole discretion. To the extent permitted by law, Galt & Taggart, any other member of the Group and their respective directors, employees, affiliates, advisers and agents disclaim all liability whatsoever (in negligence or otherwise) for any loss or damages however arising, directly or indirectly, from any use of this document or its contents or otherwise arising in connection with this document, or for any act, or failure to act, by any party, on the basis of this document.

The information in this document is subject to verification, completion and change without notice and Galt & Taggart is not under any obligation to update or keep current the information contained herein. The delivery of this document shall not, under any circumstances, create any implication that there has been no change in the information since the date hereof or the date upon which this document has been most recently updated, or that the information contained in this document is correct as at any time subsequent to the date on which it is supplied or, if different, the date indicated in the document containing the same. No representation or warranty, expressed or implied, is made by Galt & Taggart or any other member of the Group, or any of their respective directors, employees, affiliates, advisers or agents with respect to the accuracy or completeness of such information.

The information provided and opinions expressed in this document are based on the information available as of the issue date and are solely those of Galt & Taggart as part of its internal research coverage. Opinions, forecasts and estimates contained herein are based on information obtained from third party sources believed to be reliable and in good faith, and may change without notice. Third party publications, studies and surveys generally state that the data contained therein have been obtained from sources believed to be reliable, but that there is no guarantee of the accuracy or completeness of such data. Accordingly, undue reliance should not be placed on any such data contained in this document. Neither Galt & Taggart, any other member of the Group, nor their respective directors, employees, affiliates, advisors or agents make any representation or warranty, express or implied, of this document's usefulness in predicting the future performance, or in estimating the current or future value, of any security or asset.

Galt & Taggart does, and seeks to do, and any other member of the Group may or seek to do business with companies covered in its research. As a result, investors should be aware of a potential conflict of interest that may affect the objectivity of the information contained in this document.

Unauthorized copying, distribution, publication or retransmission of all or any part of this document by any medium or in any form for any purpose is strictly prohibited.

The recipients of this document are responsible for protecting against viruses and other destructive items. Receipt of the electronic transmission is at risk of the recipient and it is his/her responsibility to take precautions to ensure that it is free from viruses and other items of a destructive nature.

Galt & Taggart

Address: 79 D. Agmashenebeli Avenue, Tbilisi 0102, Georgia

Tel: + (995) 32 2401 111 **Email:** gt@gt.ge