

Weekly Market Watch

Weekly Market Watch | Georgia June 15, 2020

Economy

Government creates GEL 2.7bn fiscal buffer in the 2020 revised budget document

The Georgian government has submitted to the parliament the 2020 revised budget document, which incorporates the fiscal parameters agreed with IMF, US\$ 1.5bn donor funding and fiscal stimulus measures for affected businesses and households to respond to COVID-19 pandemic associated economic crisis. Budget framework assumes -4.0% GDP growth in 2020 and sets deflator at 4.8%. Fiscal deficit is projected to increase to 8.5% of GDP due to the revenues shortfall (GEL 1.45bn reduction compared to the initial budget) and rise in expenditures for anti-crisis measures (GEL 1.4bn increase compared to the initial budget). To meet spending needs the government's external debt increased by GEL 4.3bn and domestic debt by GEL 649mn, with total public debt projected at 54.4% of GDP in 2020, and government plans to return the pre-crisis debt parameters in medium term. Notably, government borrows more from donors than it currently needs and creates a fiscal buffer in the amount of GEL 2.7bn in the revised budget document. These buffers build confidence as funds can be utilized if crisis deepens or recovery takes longer than is currently projected.

FDI stood at 4.4% of GDP in 1Q20

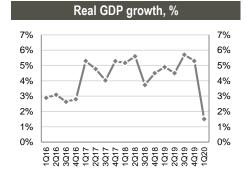
FDI was down 41.7% y/y amounting US\$ 165mn (4.4% of GDP) in 1Q20, according to Geostat's preliminary figures. The major reasons behind this decrease were completion of BP pipeline project and ownership transfer from non-residents to residents in some companies. Notably, reinvestments accounted for 81.6% of total FDI in 1Q20. The financial sector was the largest FDI recipient at US\$ 94.9mn (+96.3% y/y, 57.4% of total), followed by real estate at US\$ 34.0mn (20.6% of total), transport & communication at US\$ 19.1mn (-51.4% y/y, 11.6% of total), hotels and restaurants at US\$ 15.8mn (-76.3 y/y, 9.5% of total) and mining at US\$ 10.4mn (+22.0% y/y, 6.3% of total). UK topped the list of investors with US\$ 73.1mn (+18.8% y/y), followed by USA at US\$ 28.1mn (+34.2% y/y), and Panama at US\$ 19.6mn (-56.8% y/y).

NBG sold US\$ 29.7mn

On 10 June 2020, the NBG intervened on the FX market and sold US\$ 29.7mn out of offered US\$ 40mn to limit GEL volatility. This was 6th FX intervention YTD for a total sale of US\$ 189.7mn through FX auctions.

Key mac	ro indica	itors	
	2017	2018	2019
GDP (% change)	4.8%	4.8%	5.1%
GDP per capita (ppp)	11,485	12,417	13,559
GDP per capita (US\$)	4,359	4,722	4,763
Population (mn)	3.7	3.7	3.7
Inflation (eop)	6.7%	1.5%	7.0%
Gross reserves (US\$ bn)	3.0	3.3	3.5
CAD (% of GDP)	8.1%	6.8%	5.1%
Fiscal deficit (% of GDP)	2.7%	2.3%	2.0%
Total public debt (% of GDP)	39.4%	38.9%	39.8%

Source: Official data, Galt & Taggart



Source: Geostat

International ranking, 2019-20

Ease of Doing Business # 7 (Top 10)
Economic Freedom Index # 16 (mostly free)
Global Competitiveness Index # 74

Source: World Bank, Heritage Foundaition and World Economic Forum

Georgia sovereign credit ratings

STANDARD
BPOORS

BB
Stable
Upgraded
Oct-2019

MOODY'S
INVESTORS SERVICE

Ba2
Stable
Affirmed
Mar-2020

BB
Negative
Affirmed
Apr-2020

Source: Rating agencies

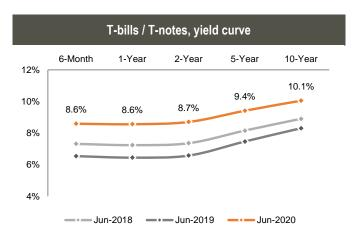


Money market

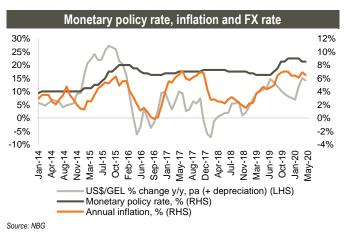
Ministry of Finance T-Bills: 1-year GEL 80.0mn (US\$ 26.8mn) T-Bills were sold at the auction held at NBG on June 9, 2020. Total demand was 1.9x higher and the weighted average yield was fixed at 8.699%, slightly down 0.02ppts from previous auction held in May, 2020. The nearest treasury security auction is scheduled for June 23, 2020, where GEL 80.0mn nominal value 5-year Benchmark Bonds will be sold.

T-bills / T-notes in 2020										
Maturity	YTD placements, GEL mn	Remaining placements, GEL mn	Outstanding amount, GEL mn*							
6-month	230	60	250							
1-year	360	240	620							
2-year	420	420	1,280							
5-year	400	560	1,743							
10-year	70	80	563							
Total	1,480	1,360	4,455							

Source: MoF Note: * As of 31 May 2020



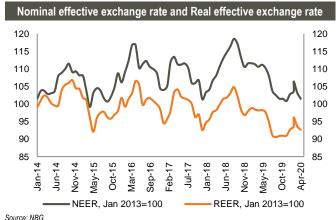




Emission volume vs. demand on latest T-bills / T-notes auctions, GEL mn 180 164 154 149 160 140 112 120 100 80 80 78 70 80 50 60 40 40 20 0 6-Month 2-Year 5-Year 10-Year 1-Year

■ Emission volume ■ Demand

Source: NBG



Source: NBG

Note: Index growth means appreciation of exchange rate, decline means depreciation of exchange rate

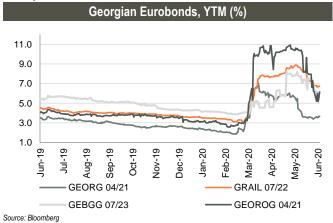


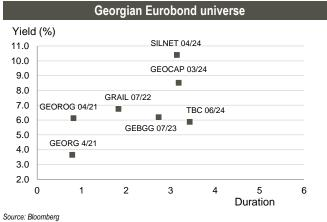
Fixed income

Corporate Eurobonds: Bank of Georgia Group Eurobonds (GEBGG) closed at 6.19% yield, trading at 99.46 (+0.31% w/w). Georgia Capital Eurobonds (GEOCAP) were trading at 92.47 (-0.06% w/w), yielding 8.52%.

GOGC Eurobonds (GEOROG) were trading at 100.50 (unchanged w/w), yielding 6.13%. Georgian Railway Eurobonds (GRAIL) traded at a premium at 101.89 (+0.06% w/w), yielding 6.75%.

Georgian Sovereign Eurobonds (GEORG) closed at 102.58 (-0.20% w/w) at 3.65% yield to maturity.





Source: Bioonibe

Georgian bonds performance										
	Georgian Eurobonds performance									
Issuer	Currency	Amount, mn	Coupon	Maturity date	Ratings (Fitch/S&P/Moody/ Scope)	Mid price	Mid yield, %	Z-spread, bps		
Georgia	US\$	500	6.875%	Apr-21	BB/BB/Ba2	102.58	3.65	341.13		
GRAIL 07/22	US\$	500	7.750%	Jul-22	BB-/B+/-	101.89	6.75	639.03		
GEOROG 04/21	US\$	250	6.750%	Apr-21	BB/BB-/-	100.50	6.13	604.69		
GEBGG 06/20	GEL	500	11.000%	Jun-20	BB-/-/Ba2	n/a	n/a	n/a		
GEBGG 07/23	US\$	350	6.000%	Jul-23	BB-/-/Ba2	99.46	6.19	593.82		
GEBGG 11 1/8 PERP	US\$	100	11.125%	n/a	B-/-/-	96.93	10.05	1,178.49		
GEOCAP 03/24	US\$	300	6.125%	Mar-24	-/B/B2	92.47	8.52	823.04		
SILKNET 04/24	US\$	200	11.000%	Apr-24	B+/-/B1	101.82	10.40	1,010.35		
TBC 06/24	US\$	300	5.750%	Jun-24	BB-/-/Ba2	99.55	5.88	559.08		
TBC PERP	US\$	125	10.775%	n/a	B-/-/-	95.95	10.35	1,171.32		
			Georgia	n local bonds p	performance					
GWP 12/21	GEL	30	12.50%	Dec-21	BB-/-/-	n/a	n/a	n/a		
M2CA 12/21	US\$	30	7.50%	Dec-21	-/-/-	99.63	7.75	n/a		
M2RE 10/22	US\$	35	7.50%	Oct-22	-/-/-	99.47	7.75	n/a		
GLC 08/20	US\$	10	7.00%	Aug-20	-/-/-	92.55	7.00	n/a		
GLC 06/21	US\$	5	6.50%	Jun-21	-/-/-	99.75	6.75	n/a		
GLC 08/21	US\$	10	7.50%	Aug-21	-/-/-	99.72	7.50	n/a		
CRYSTAL 02/21	GEL	15	13.00%	Feb-21	B/-/-/-	100.00	12.50	n/a		
Nikora Trade 08/21	GEL	25	9.00%	Aug-21	-/-/-/B+	n/a	n/a	n/a		
SILKNET 04/24	GEL	34	12.50%	Apr-24	B+/-/B1/-	n/a	n/a	n/a		
Geo. Beer Company	GEL	25	13.00%	Dec-23	-/-/-/BB-	n/a	n/a	n/a		
Lisi Lake Development	US\$	12	8.00%	Dec-21	-/-/-/B+	n/a	n/a	n/a		
Tegeta 04/22	GEL	30	10.75%	Apr-22	-/-/-/BB-	n/a	n/a	n/a		
Swiss Capital 09/21	GEL	10	13.25%	Sep-21	B-/-/-	100.00	14.75	n/a		
EVEX 11/24	GEL	50	12.10%	Nov-24	-/-/-/BB	n/a	n/a	n/a		

Source: Bloomberg



Fixed income, continued

	Eastern European sovereign 10-year bonds performance									
Issuer	Currency	Amount, mn	Coupon	Maturity date	Ratings (Fitch/S&P/Moody)	Mid price	Mid yield, %	Z-spread, bps		
Georgia	US\$	500	6.875%	Apr-21	BB/BB/Ba2	102.58	3.65	341.13		
Armenia	US\$	500	6.000%	Sep-20	BB-/-/Ba3	100.08	5.64	613.60		
Azerbaijan	US\$	174	2.820%	Sep-21	BB+/-/Ba2	100.77	2.17	191.49		
Belarus	US\$	800	6.875%	Feb-23	B/B/B3	103.55	5.44	517.95		
Kazakhstan	US\$	1,500	3.875%	Oct-24	BBB/BBB-/Baa3	109.85	1.51	123.62		
Turkey	US\$	2,000	5.625%	Mar-21	BB-/-/B1	102.02	3.01	289.51		
Ukraine	US\$	1,409	7.750%	Sep-21	B/B/Caa1	102.71	5.39	518.26		

Source: Bloomberg



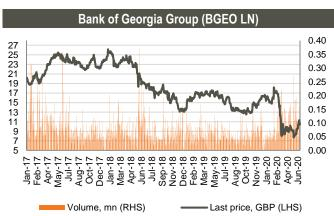
Equities

Bank of Georgia Group (BGEO LN) shares closed at GBP 10.50/share (-2.05% w/w and +14.13% m/m). More than 520k shares traded in the range of GBP 10.10 - 11.94/share. Average daily traded volume was 109k in the last 4 weeks. FTSE 250 Index, of which BGEO is a constituent, lost 6.32% w/w and gained 5.59% m/m. The volume of BGEO shares traded was at 1.06% of its capitalization.

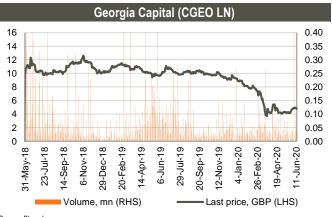
Georgia Capital (CGEO LN) shares closed at GBP 4.80/share (-2.83% w/w and +11.63% m/m). More than 178k shares traded in the range of GBP 4.56 - 5.20/share. Average daily traded volume was 53k in the last 4 weeks. The volume of CGEO shares traded was at 0.49% of its capitalization.

TBC Bank Group (TBCG LN) closed the week at GBP 9.01/share (-4.86% w/w and +16.26% m/m). More than 470k shares changed hands in the range of GBP 8.61 - 9.74/share. Average daily traded volume was 81k in the last 4 weeks. The volume of TBCG shares traded was at 0.85% of its capitalization.

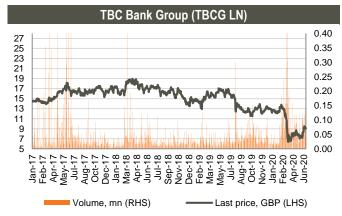
Georgia Healthcare Group (GHG LN) shares closed at GBP 0.90/share (+5.88% w/w and +2.62% m/m). More than 304k shares were traded in the range of GBP 0.84 - 0.95/share. Average daily traded volume was 57k in the last 4 weeks. The volume of GHG shares traded was at 0.23% of its capitalization.



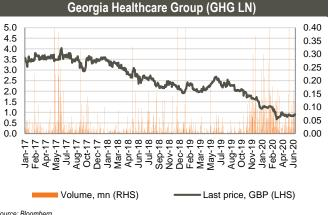




Source: Bloomberg



Source: Bloomberg



Source: Bloomberg



Equities, continued

				Easte	rn Europe	an banks	;					
	P/E								P/E	P/B		
	Ticker	Currency	Share price	Mcap, mn	6M chg	y/y chg	YTD chg	2019	2020F	2019	2020F	
Bank of Georgia	BGEO	GBP	10.50	516	-32.5%	-35.2%	-35.4%	3.73x	8.34x	0.83x	0.84x	
TBC	TBC	GBP	9.01	496	-30.9%	-45.1%	-30.7%	3.31x	8.13x	0.67x	0.66x	
Halyk Bank	HSBK	US\$	11.50	3,379	-13.5%	0.0%	-13.9%	3.87x	4.77x	0.98x	0.92x	
VTB Bank	VTBR	US\$	1.02	6,584	-28.7%	-18.7%	-30.6%	2.02x	5.11x	0.36x	0.35x	
Akbank	AKBNK	TRY	5.81	30,212	-26.2%	-7.9%	-28.4%	4.93x	4.67x	0.49x	0.49x	
Garanti	GARAN	TRY	8.14	34,188	-23.1%	-0.2%	-26.9%	4.84x	4.53x	0.56x	0.55x	
Isbank	ISCTR	TRY	5.15	23,175	-16.9%	1.0%	-19.7%	3.37x	4.13x	0.35x	0.37x	
PKO	PKO	PLN	22.57	28,213	-34.4%	-46.5%	-34.5%	6.71x	12.34x	0.65x	0.65x	
PEKAO	PEO	PLN	54.06	14,189	-45.2%	-51.0%	-46.2%	6.29x	11.36x	0.58x	0.59x	
Millennium	MIL	PLN	3.16	3,828	-44.7%	-66.5%	-46.1%	6.55x	15.17x	0.41x	0.42x	
Mbank	MBK	PLN	240.00	10,161	-35.3%	-43.9%	-38.4%	9.65x	18.44x	0.60x	0.60x	
BRD	BRD	RON	12.30	8,572	-19.7%	1.8%	-22.3%	5.70x	9.77x	1.05x	1.06x	
Banca Transilvania	TLV	RON	2.18	11,345	-13.3%	1.6%	-16.2%	6.32x	11.00x	1.27x	1.55x	
OTP	OTPD	USD	22.80	12,768	7.5%	7.5%	7.5%	9.13x	17.39x	0.82x	0.77x	
Komercni	KOMB	CZK	580.00	110,229	-27.5%	-34.5%	-30.1%	7.05x	13.92x	0.99x	0.96x	
Mean								5.57x	9.94x	0.71x	0.72x	
Median								5.70x	9.77x	0.65x	0.65x	

Source: Bloomberg, S&P Capital IQ

Investment management companies											
								P	/E	Р	/B
	Ticker	Currency	Share price	Mcap, mn	6M chg	y/y chg	YTD chg	2019	2020F	2019	2020F
Georgia Capital	CGEO	GBP	4.80	176	-47.8%	-52.9%	-47.9%	1.11x	4.28x	0.35x	n/a
Tinc Comm	TINC	EUR	13.40	365	-0.7%	8.0%	0.4%	17.84x	n/a	1.09x	n/a
Sabanci Holding	SAHOL	TRY	9.09	18,547	-4.7%	13.8%	-4.7%	4.29x	3.47x	0.49x	0.47x
Deutsche Beteiligungs	DBAN	EUR	29.15	439	-24.3%	-12.6%	-26.1%	9.87x	nmf	0.98x	1.14x
Eurazeo	RF	EUR	46.08	3,629	-25.4%	-26.8%	-24.5%	29.61x	8.54x	0.70x	0.66x
Carlyle Group	CG	USD	29.38	3,252	-1.5%	36.2%	-8.4%	8.54x	6.00x	5.60x	4.27x
Mean								11.88x	5.57x	1.54x	1.63x
Median								9.20x	5.14x	0.84x	0.90x
Source: Plaambara S&D Capita	110										

Source:	Bloomberg,	S&P	Capital IQ	
	0		,	

Healthcare sector companies											
								P	/E	EV/E	BITDA
	Ticker	Currency	Share price	Mcap, mn	6M chg	y/y chg	YTD chg	2019	2020F	2019	2020F
GHG	GHG	GBP	0.90	119	-44.3%	-65.4%	-26.8%	9.38x	7.18x	4.70x	4.02x
Mouwasat	MOUWASAT	SAR	87.20	8,720	2.6%	-2.0%	-0.9%	22.38x	22.93x	15.37x	14.83x
Fortis	FORH	INR	120.20	90,746	-12.4%	-8.3%	-8.9%	1.40x	1.34x	6.43x	6.66x
Raffles	RFMD	SGD	0.90	1,636	-8.7%	-11.4%	-10.5%	26.79x	32.97x	17.12x	19.16x
IHH	IHH	MYR	5.43	47,643	1.3%	-4.4%	-0.7%	51.50x	52.58x	15.01x	16.24x
Bangkok Chain	BCH	THB	14.30	35,661	-18.8%	-14.9%	-16.4%	29.16x	30.76x	16.22x	16.56x
Netcare	NTC	ZAR	13.86	20,123	-26.5%	-23.0%	-28.8%	8.13x	17.83x	5.42x	9.27x
Life Healthcare	LHC	ZAR	18.63	27,337	-19.0%	-21.8%	-24.4%	13.93x	40.41x	6.30x	8.50x
Mediclinic	MDC	GBP	2.66	1,964	-32.6%	-13.1%	-35.3%	9.58x	10.68x	7.33x	7.21x
Apollo Hospitals	APHS	INR	1,403.60	195,276	1.3%	1.6%	-2.7%	64.72x	58.12x	20.33x	14.75x
KPJ Healthcare	KPJ	MYR	0.85	3,621	-9.6%	-12.0%	-10.6%	18.72x	23.08x	9.10x	11.08x
NMC	NMC	GBP	0.90	119	-44.3%	-65.4%	-26.8%	9.38x	7.18x	4.70x	4.02x
Mean								23.24x	27.08x	11.21x	11.66x
Median								18.72x	23.08x	9.10x	11.08x

Source: Bloomberg, S&P Capital IQ



Disclaimer

This document is the property of and has been prepared by JSC Galt & Taggart ("Galt & Taggart"), a member of Bank of Georgia group PLC ('Group") solely for informational purposes and independently of the respective companies mentioned herein. This document does not constitute or form part of, and should not be construed as, an offer or solicitation or invitation of an offer to buy, sell or subscribe for any securities or assets and nothing contained herein shall form the basis of any contract or commitment whatsoever or shall be considered as a recommendation to take any such actions.

Galt & Taggart is authorized to perform professional activities on the Georgian market. The distribution of this document in certain jurisdictions may be restricted by law. Persons into whose possession this document comes are required by Galt & Taggart to inform themselves about and to observe any and all restrictions applicable to them. This document is not directed to, or intended for distribution, directly or indirectly, to, or use by, any person or entity that is a citizen or resident located in any locality, state, country or other jurisdiction where such distribution, publication, availability or use would be contrary to law or regulation or which would require any registration or licensing within such jurisdiction.

Investments (or any short-term transactions) in emerging markets involve significant risk and volatility and may not be suitable for everyone. The recipients of this document must make their own investment decisions as they believe appropriate based on their specific objectives and financial situation. When doing so, such recipients should be sure to make their own assessment of the risks inherent in emerging market investments, including potential political and economic instability, other political risks including without limitation changes to laws and tariffs, and nationalization of assets, and currency exchange risk.

No representation, warranty or undertaking, express or implied, is or will be made by Galt & Taggart or any other member of the Group or their respective directors, employees, affiliates, advisers or agents or any other person as to, and no reliance should be placed on, the fairness, accuracy, completeness or correctness of this document and the information contained herein (and whether any information has been omitted from this document) and no reliance should be placed on it. This document should not be considered as a complete description of the markets, industries and/or companies referred to herein. Nothing contained in this document is, is to be construed as, or shall be relied on as legal, investment, business or tax advice, whether relating to the past or the future, by Galt & Taggart any other member of the Group or any of their respective directors, employees, affiliates, advisers or agents in any respect. Recipients are required to make their own independent investigation and appraisal of the matters discussed herein. Any investment decision should be made at the investor's sole discretion. To the extent permitted by law, Galt & Taggart, any other member of the Group and their respective directors, employees, affiliates, advisers and agents disclaim all liability whatsoever (in negligence or otherwise) for any loss or damages however arising, directly or indirectly, from any use of this document or its contents or otherwise arising in connection with this document, or for any act, or failure to act, by any party, on the basis of this document.

The information in this document is subject to verification, completion and change without notice and Galt & Taggart is not under any obligation to update or keep current the information contained herein. The delivery of this document shall not, under any circumstances, create any implication that there has been no change in the information since the date hereof or the date upon which this document has been most recently updated, or that the information contained in this document is correct as at any time subsequent to the date on which it is supplied or, if different, the date indicated in the document containing the same. No representation or warranty, expressed or implied, is made by Galt & Taggart or any other member of the Group, or any of their respective directors, employees, affiliates, advisers or agents with respect to the accuracy or completeness of such information.

The information provided and opinions expressed in this document are based on the information available as of the issue date and are solely those of Galt & Taggart as part of its internal research coverage. Opinions, forecasts and estimates contained herein are based on information obtained from third party sources believed to be reliable and in good faith, and may change without notice. Third party publications, studies and surveys generally state that the data contained therein have been obtained from sources believed to be reliable, but that there is no guarantee of the accuracy or completeness of such data. Accordingly, undue reliance should not be placed on any such data contained in this document. Neither Galt & Taggart, any other member of the Group, nor their respective directors, employees, affiliates, advisors or agents make any representation or warranty, express or implied, of this document's usefulness in predicting the future performance, or in estimating the current or future value, of any security or asset.

Galt & Taggart does, and seeks to do, and any other member of the Group may or seek to do business with companies covered in its research. As a result, investors should be aware of a potential conflict of interest that may affect the objectivity of the information contained in this document.

Unauthorized copying, distribution, publication or retransmission of all or any part of this document by any medium or in any form for any purpose is strictly prohibited.

The recipients of this document are responsible for protecting against viruses and other destructive items. Receipt of the electronic transmission is at risk of the recipient and it is his/her responsibility to take precautions to ensure that it is free from viruses and other items of a destructive nature.

Galt & Taggart

Address: 79 D. Agmashenebeli Avenue, Tbilisi 0102, Georgia

Tel: + (995) 32 2401 111

Email: gt@gt.ge