

Weekly Market Watch | Georgia Feb 4, 2019

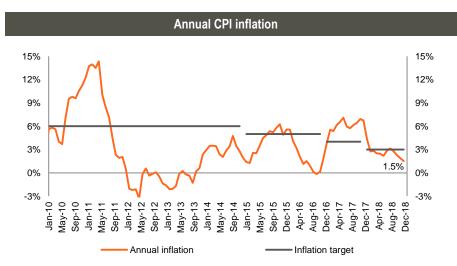
Economy

Real GDP growth was 5.6% y/y in December 2018

Georgia's economy expanded 5.6% y/y in December 2018 bringing 4Q18 real GDP growth at 4.8% y/y, according to Geostat's rapid estimates. Overall, real GDP growth averaged 4.8% y/y in 2018. In December 2018, the growth was recorded in manufacturing, construction, hotels and restaurants and real estate operations sectors, while growth was down in electricity, gas and water supply, transport and financial intermediation sectors. Monthly rapid estimates are based on VAT turnover, fiscal and monetary statistics. The quarterly real GDP growth figures will be updated in March 2019.

NBG reduces its policy rate by 0.25ppts to 6.75%

At its meeting on 30 January 2019, NBG's monetary policy committee decided to reduce its policy rate by 0.25ppts to 6.75%, quoting a weak inflationary pressure. The NBG noted that inflation remained close to the target level of 3% throughout 2018, with inflation rate at 1.5% in December 2018. The central bank expects the annual inflation rate to remain close the target rate of 3.0% during 2019 and sees room to reduce the monetary rate further in 2019; According to NBG, the speed of normalization will depend on how fast the output gap will close on one hand, and how strongly the increased regional macroeconomic risks will be transmitted to Georgian economy, on the other. The next committee meeting is scheduled for 13 March 2019.



Source: GeoStat, NBG

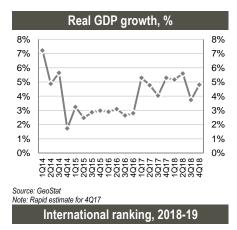
Key macro indicators									
2018	2017	2016							
4.8%	4.8%	2.8%							
11,600 ⁽²⁾	10,742	10,065							
4,363(2)	4,047	3,857							
3.7	3.7	3.7							
1.5%	6.7%	1.8%							
3.3	3.0	2.8							
6.5%(1)	8.8%	13.1%							
2.3%(2)	2.9%	3.0%							
44.8% ⁽²⁾	44.8%	44.4%							
	2018 4.8% 11,600 ⁽²⁾ 4,363 ⁽²⁾ 3.7 1.5% 3.3 6.5% ⁽¹⁾ 2.3% ⁽²⁾	2018 2017 4.8% 4.8% 11,600 ⁽²⁾ 10,742 4,363 ⁽²⁾ 4,047 3.7 3.7 1.5% 6.7% 3.3 3.0 6.5% ⁽¹⁾ 8.8% 2.3% ⁽²⁾ 2.9%							

Source: Official data, IMF

1) As of 9M18

(

²⁾ Preliminary estimate



Ease of Doing Business # 6 (Top 10) Economic Freedom Index # 16 (mostly free) Global Competitiveness Index # 66

Source: World Bank, Heritage Foundaition and World Economic Forum



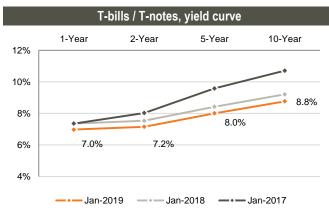
Source: Rating agencies



Georgia Weekly Market Watch Feb 4, 2019

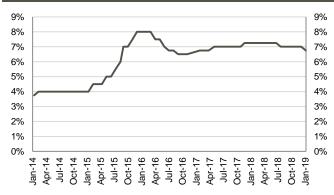
Money market

Ministry of Finance Benchmark Bonds: 5-year GEL 30.0mn (US\$ 11.29mn) Benchmark Bonds of Ministry of Finance were sold at the auction held at NBG on January 29, 2019. The weighted average yield was fixed at 7.540%. The nearest treasury securities auction is scheduled for February 5, 2019, where GEL 40.0mn nominal value 1-year T-Bills will be sold.



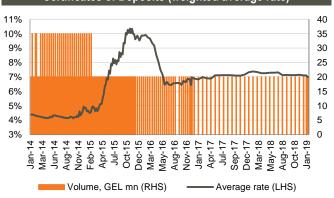
Source: NBG

Monetary policy rate



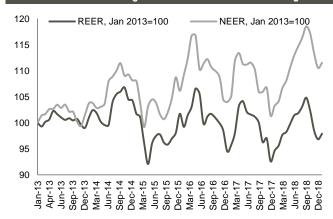
Source: NBG

Certificates of Deposits (weighted average rate)



Source: NBG

Nominal Effective Exchange Rate and Real Effective Exchange Rate



Source: NBG

Note: Index growth means appreciation of exchange rate, decline means depreciation of exchange rate

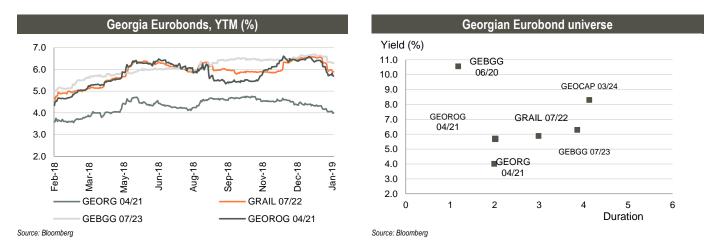


Fixed income

Corporate Eurobonds: Bank of Georgia Group Eurobonds (GEBGG) closed at 6.3% yield, trading at 98.9 (+0.1% w/w). Bank of Georgia GELdenominated Eurobonds (GEBGG) were trading at 99.5 (-1.0 w/w), yielding 10.6%. Georgia Capital Eurobonds (GEOCAP) were trading at 91.1 (+0.2% w/w), yielding 8.3%.

GOGC Eurobonds (GEOROG) were trading at 102.2 (unchanged w/w), yielding 5.7%. Georgian Railway Eurobonds (GRAIL) traded at a premium at 105.7 (+0.1% w/w), yielding 5.9%.

Georgian Sovereign Eurobonds (GEORG) closed at 105.9 (+0.1% w/w) at 4.0% yield to maturity.



			Georgia b	onds performance					
Georgia Eurobonds performance									
Issuer	Amount, US\$ mn	Coupon	Maturity date	Ratings (Fitch/S&P/Moody)	Mid price, US\$	Mid yield, %	Z-spread, bps		
Georgia	500	6.875%	04/12/2021	BB-/BB-/Ba2	105.9	4.00	136.08		
GRAIL 07/22	500	7.750%	07/11/2022	B+/B+/-	105.7	5.87	327.53		
GEOROG 04/21	250	6.750%	04/26/2021	BB-/B+/-	102.17	5.69	305.09		
GEBGG 06/20	500*	11.000%	06/01/2020	BB-/-/Ba2	99.5	10.56	n/a		
GEBGG 07/23	350	6.000%	07/26/2023	BB-/-/Ba2	98.88	6.29	369.84		
GEOCAP 03/24	300	6.125%	03/09/2024	-/B+/B2	91.10	8.30	570.29		
			Georgia loca	I bonds performance					
GWP 12/21	30*	10.50%**	06/12/2021	BB-****/-/-	n/a	n/a	n/a		
M2RE 10/19	25	7.500%	07/10/2019	-/-/-	100.97	6.00	n/a		
GLC 08/20	10	7.000%	29/08/2020	-/-/-	100.00	7.00	n/a		
GLC 06/21	5	6.500%	22/06/2021	-/-/-	98.92	7.00	n/a		
Nikora 06/19	10	9.000%	28/06/2019	-/-/-	n/a	n/a	n/a		
Silknet 08/22	34*	10.50%**	18/08/2022	B+****/-/-	n/a	n/a	n/a		
Crystal 12/19	10*	11.50%***	28/12/2019	B/-/-	100.84	11.00	n/a		
Source: Bloomberg									

*GEBGG 06/20 bonds, GWP 12/21 bonds, Silknet 08/22 and Crystal 12/19 bonds are in Georgian lari

***Coupon rate 4.5% over the NBG's refinancing rate ***Coupon rate 4.5% over the NBG's refinancing rate ***Company ratings

Eastern European sovereign 10-year bond performance									
Issuer	Amount, US\$ mn	Coupon	Maturity date	Ratings (Fitch/S&P/Moody)	Mid price, US\$	Mid yield, %	Z-spread, bps		
Georgia	500	6.875%	12/04/2021	BB-/BB-/Ba2	105.9	4.0	136.1		
Azerbaijan	1,250	4.750%	18/03/2024	BB+/-/Ba2	101.9	4.3	174.1		
Bulgaria	323	5.000%	19/07/2021	BBB/-/-	112.6	-0.1	n/a		
Croatia	1,250	3.875%	30/05/2022	BB+/BB/Ba2	110.6	0.6	65.8		
Hungary	2,654	6.375%	29/03/2021	BBB-/BBB-/Baa3	106.2	3.4	71.9		
Romania	2,019	6.750%	07/02/2022	BBB-/BBB-/Baa3	108.3	3.8	118.0		
Russia	3,500	5.000%	29/04/2020	BBB-/BBB-/Ba1	102.2	3.2	49.4		
Turkey	2,000	5.625%	30/03/2021	BB+/-/Ba2	101.1	5.1	243.8		

Source: Bloomberg



Equities

Bank of Georgia Group (BGEO LN) shares closed at GBP 15.94/share (+0.14% w/w and +15.73% m/m). More than 289k shares traded in the range of GBP 15.25 – 16.00/share. Average daily traded volume was 73k in the last 4 weeks. FTSE 250 Index, of which BGEO is a constituent, gained 0.86 % w/w and 7.44% m/m. The volume of BGEO shares traded was at 0.59% of its capitalization.

Georgia Capital (CGEO LN) shares closed at GBP 11.00/share (-0.99% w/w and +7.72% m/m). More than 84k shares traded in the range of GBP 10.80 – 11.13/share. Average daily traded volume was 25k in the last 4 weeks. The volume of CGEO shares traded was at 0.22% of its capitalization.

TBC Bank Group (TBCG LN) closed the week at GBP 14.52 (-1.49% w/w and -4.60% m/m). More than 90k shares changed hands in the range of GBP 14.26 – 14.92/share. Average daily traded volume was 21k in the last 4 weeks. The volume of TBCG shares traded was at 0.17% of its capitalization.

Georgia Healthcare Group (GHG LN) shares closed at GBP 2.28/share (-2.56% w/w and +11.76% m/m). More than 27k shares were traded in the range of GBP 2.26 – 2.43/share. Average daily traded volume was 84k in the last 4 weeks. The volume of GHG shares traded was at 0.02% of its capitalization.

Eastern European Banks									
	Ticker	Share price, US\$	MCap, US\$ mn	1M, chg	3M, chg	6M, chg	YTD, chg	1Y, chg	
Bank of Georgia	BGEO	15.94*	1,026	15.7%	0.1%	-11.5%	15.7%	-36.5%	
TBC	TBC	14.52*	1,031	-4.6%	-13.9%	-18.2%	-4.6%	-10.5%	
Halyk Bank	HSBK	10.85	3,188	4.8%	-5.2%	-5.7%	4.8%	-13.9%	
VTB Bank	VTBR	1.30	8,405	17.1%	2.5%	-18.2%	17.1%	-32.3%	
Vozrozhdenie	VZRZ	6.83	162	-0.4%	-2.5%	18.5%	-0.4%	-22.0%	
Sberbank	SBER	13.50	72,856	23.2%	14.8%	-2.3%	23.2%	-33.0%	
Source: Bloomhera									

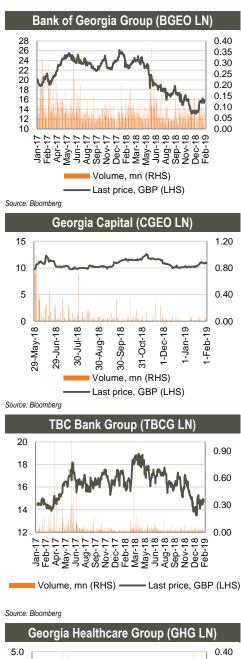
*BGEO and TBC share prices traded and shown in GBP

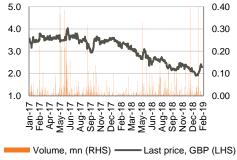
Investment Management Company Peers										
	Ticker	Share price, US\$	MCap, US\$ mn	1M, chg	3M, chg	6M, chg	YTD, chg	1Y, chg		
Georgia Capital	CGEO	11.00*	549	7.7%	-7.9%	10.1%	7.7%	n/a		
Creades	CREDA	30.67	251	9.6%	1.0%	0.9%	9.6%	-29.8%		
CIE du Bois	COMB	447.64	754	3.7%	5.2%	-3.4%	3.7%	-4.6%		
Tinc Comm	TINC	13.66	373	1.1%	-1.9%	-4.0%	1.1%	-13.5%		
Edify	EDIFY	58.54	284	-3.6%	-7.6%	-17.1%	-3.6%	-22.5%		

Source: Bloomberg *CGEO share price traded and shown in GBP

Healthcare Sector Peers								
	Ticker	Share price, US\$	MCap, US\$ mn	1M, chg	3M, chg	6M, chg	YTD, chg	1Y, chg
GHG	GHG	2.28*	393	11.8%	-0.9%	-13.0%	11.8%	-32.9%
Mouwasat	MOUWASAT	20.13	2,013	-5.5%	0.7%	-16.3%	-6.2%	-13.7%
Fortis	FORH	1.89	1,429	-5.7%	-1.7%	-11.4%	-6.1%	-8.7%
Raffles	RFMD	0.82	1,478	1.9%	7.8%	2.8%	1.9%	-2.1%
IHH	IHH	1.37	11,989	4.9%	14.3%	-7.7%	4.9%	-11.3%
Bangkok Chain	BCH	0.52	1,292	1.0%	-12.1%	3.5%	1.0%	-4.0%
Netcare	NTC	1.86	2,740	1.3%	7.5%	-10.8%	1.3%	-14.7%
Source: Bloombe	erg							

*GHG share price traded and shown in GBP





Source: Bloomberg



Disclaimer

This document is strictly confidential and has been prepared by JSC Galt & Taggart ("Galt & Taggart"), a member of Bank of Georgia group PLC ('Group") solely for informational purposes and independently of the respective companies mentioned herein. This document does not constitute or form part of, and should not be construed as, an offer or solicitation or invitation of an offer to buy, sell or subscribe for any securities or assets and nothing contained herein shall form the basis of any contract or commitment whatsoever or shall be considered as a recommendation to take any such actions.

Galt & Taggart is authorized to perform professional activities on the Georgian market. The distribution of this document in certain jurisdictions may be restricted by law. Persons into whose possession this document comes are required by Galt & Taggart to inform themselves about and to observe any and all restrictions applicable to them. This document is not directed to, or intended for distribution, directly or indirectly, to, or use by, any person or entity that is a citizen or resident located in any locality, state, country or other jurisdiction where such distribution, publication, availability or use would be contrary to law or regulation or which would require any registration or licensing within such jurisdiction.

Investments (or any short-term transactions) in emerging markets involve significant risk and volatility and may not be suitable for everyone. The recipients of this document must make their own investment decisions as they believe appropriate based on their specific objectives and financial situation. When doing so, such recipients should be sure to make their own assessment of the risks inherent in emerging market investments, including potential political and economic instability, other political risks including without limitation changes to laws and tariffs, and nationalization of assets, and currency exchange risk.

No representation, warranty or undertaking, express or implied, is or will be made by Galt & Taggart or any other member of the Group or their respective directors, employees, affiliates, advisers or agents or any other person as to, and no reliance should be placed on, the fairness, accuracy, completeness or correctness of this document and the information contained herein (and whether any information has been omitted from this document) and no reliance should be placed on it. This document should not be considered as a complete description of the markets, industries and/or companies referred to herein. Nothing contained in this document is, is to be construed as, or shall be relied on as legal, investment, business or tax advice, whether relating to the past or the future, by Galt & Taggart any other member of the Group or any of their respective directors, employees, affiliates, advisers or agents in any respect. Recipients are required to make their own independent investigation and appraisal of the matters discussed herein. Any investment decision should be made at the investor's sole discretion. To the extent permitted by law, Galt & Taggart, any other member of the Group and their respective directors, employees, affiliates, advisers or agents directors, employeever (in negligence or otherwise) for any loss or damages however arising, directly or indirectly, from any use of this document or its contents or otherwise arising in connection with this document, or for any act, or failure to act, by any party, on the basis of this document.

The information in this document is subject to verification, completion and change without notice and Galt & Taggart is not under any obligation to update or keep current the information contained herein. The delivery of this document shall not, under any circumstances, create any implication that there has been no change in the information since the date hereof or the date upon which this document has been most recently updated, or that the information contained in this document is correct as at any time subsequent to the date on which it is supplied or, if different, the date indicated in the document containing the same. No representation or warranty, expressed or implied, is made by Galt & Taggart or any other member of the Group, or any of their respective directors, employees, affiliates, advisers or agents with respect to the accuracy or completeness of such information.

The information provided and opinions expressed in this document are based on the information available as of the issue date and are solely those of Galt & Taggart as part of its internal research coverage. Opinions, forecasts and estimates contained herein are based on information obtained from third party sources believed to be reliable and in good faith, and may change without notice. Third party publications, studies and surveys generally state that the data contained therein have been obtained from sources believed to be reliable, but that there is no guarantee of the accuracy or completeness of such data. Accordingly, undue reliance should not be placed on any such data contained in this document. Neither Galt & Taggart, any other member of the Group, nor their respective directors, employees, affiliates, advisors or agents make any representation or warranty, express or implied, of this document's usefulness in predicting the future performance, or in estimating the current or future value, of any security or asset.

Galt & Taggart does, and seeks to do, and any other member of the Group may or seek to do business with companies covered in its research. As a result, investors should be aware of a potential conflict of interest that may affect the objectivity of the information contained in this document.

This document is confidential to clients of Galt & Taggart. Unauthorized copying, distribution, publication or retransmission of all or any part of this document by any medium or in any form for any purpose is strictly prohibited.

The recipients of this document are responsible for protecting against viruses and other destructive items. Receipt of the electronic transmission is at risk of the recipient and it is his/her responsibility to take precautions to ensure that it is free from viruses and other items of a destructive nature.

Galt & Taggart

Address: 79 D. Agmashenebeli Avenue, Tbilisi 0102, Georgia Tel: + (995) 32 2401 111 Email: gt@gt.ge