

Weekly Market Watch

Weekly Market Watch | Georgia May 11, 2020

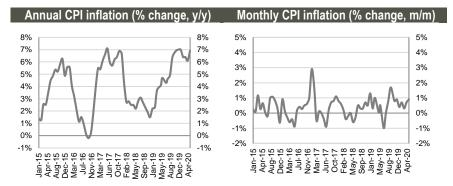
Economy

Inflation was 6.9% y/y and 0.9% m/m in April 2020

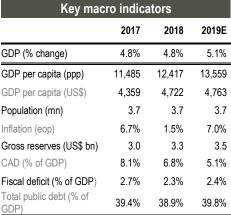
Annual CPI inflation was 6.9% in April 2020 up from 6.1% in March 2020, according to Geostat. The rise in inflation apart from GEL depreciation was affected by temporary logistical constraints due to COVID-19. Core inflation (non-food, non-energy) was 4.6% in April 2020, while core inflation excluding tobacco was 4.1%. Annual price changes were driven by price increases in food and non-alcoholic beverages (+16.1% y/y, +5.04ppts), furnishings, household equipment & maintenance (+9.6% y/y, +0.57ppts) and health (+4.9% y/y, +0.39ppts) categories. Meanwhile, prices were down in recreation and culture (-4.3% y/y, -0.16ppts) and clothing and footwear (-2.2% y/y, -0.09ppts) categories. On a monthly basis, there was 0.9% inflation in April 2020, affected by price increase in food and non-alcoholic beverages (+3.0% m/m, +1.01ppts).

International reserves down 4.0% y/y and up 2.3% m/m in April 2020

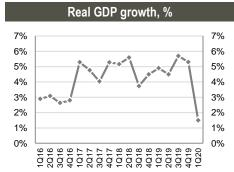
Gross international reserves decreased by 4.0% y/y to US\$ 3.5bn in April 2020 according to NBG. On a monthly basis reserves were up 2.3% (+US\$ 77mn). Growth is reserves were attributed to government and/or banking sector FX operations.



Source: Geostat



Source: Official data, Galt & Taggart



Source: Geosta

International ranking, 2019-20

Ease of Doing Business # 7 (Top 10)
Economic Freedom Index # 16 (mostly free)
Global Competitiveness Index # 74

Source: World Bank, Heritage Foundaition and World Economic Forum

Georgia sovereign credit ratings STANDARD **Fitch** Ratings Moody's &POOR'S INVESTORS SERVICE BB Ba2 ВВ Stable Stable Negative Upgraded Affirmed Affirmed Oct-2019 Mar-2020 Apr-2020

Source: Rating agencies



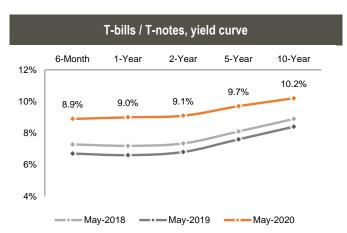
Money market

Ministry of Finance Benchmark Bonds: 2-year GEL 70.0mn (US\$ 22.8mn) Benchmark Bonds were sold at the auction held at NBG on May 5, 2020. Total demand was 2.2x higher and the weighted average yield was fixed at 8.887%, down 1.28ppts from previous auction held in April, 2020. The nearest treasury security auction is scheduled for May 11, 2020, where GEL 80.0mn nominal value 1-year T-Bills will be sold.

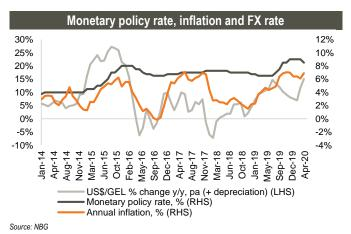
Ministry of Finance T-Bills: 6-month GEL 50.0mn (US\$ 15.6mn) T-Bills were sold at the auction held at NBG on May 5, 2020. Total demand was 2.1x higher and the weighted average yield was fixed at 8.715%, down 0.27ppts from previous auction held in April, 2020.

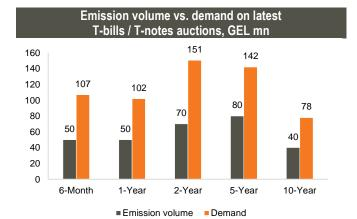
	T-bills / T-notes in 2020											
Maturity	YTD placements, GEL mn	Remaining placements, GEL mn	Outstanding amount, GEL mn*									
6-month	180	110	320									
1-year	200	400	570									
2-year	350	490	1,140									
5-year	320	640	1,623									
10-year	70	80	523									
Total	1.120	1.720	4.175									

Source: MoF Note: * As of 31 March 2020

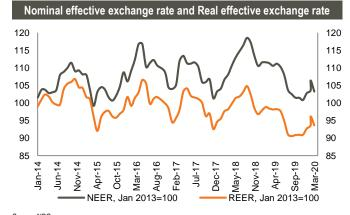








Source: NBG



Source: NBG Note: Index growth means appreciation of exchange rate, decline means depreciation of exchange rate

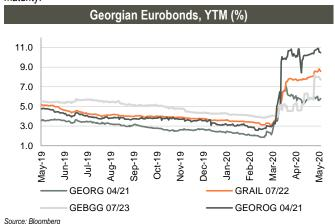


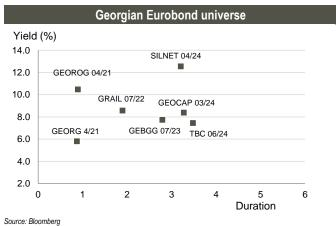
Fixed income

Corporate Eurobonds: Bank of Georgia Group Eurobonds (GEBGG) closed at 7.73% yield, trading at 95.16 (+0.75% w/w). Georgia Capital Eurobonds (GEOCAP) were trading at 92.71 (+0.15% w/w), yielding 8.39%.

GOGC Eurobonds (GEOROG) were trading at 96.69 (+0.28% w/w), yielding 10.48%. Georgian Railway Eurobonds (GRAIL) traded at 98.40 (+0.01% w/w), yielding 8.57%.

Georgian Sovereign Eurobonds (GEORG) closed at 100.94 (-0.02% w/w) at 5.80% yield to maturity.





Georgian bonds performance Georgian Eurobonds performance Ratings (Fitch/S&P/Moody/ Mid yield, % Maturity date Issuer Currency Amount, mn Coupon Mid price Z-spread, bps Scope) Georgia US\$ 500 6.875% Apr-21 BB/BB/Ba2 100.94 5.80 544.83 **GRAIL 07/22** US\$ 500 7.750% Jul-22 BB-/B+/-98.40 8.57 850.48 **GEOROG 04/21** BB/BB-/-950.51 US\$ 250 6.750% 96.69 10.48 Apr-21 **GEBGG 06/20 GEL** 500 11.000% Jun-20 BB-/-/Ba2 n/a n/a n/a **GEBGG 07/23** US\$ 350 6.000% BB-/-/Ba2 95.16 753.21 Jul-23 7.73 GEBGG 11 1/8 PERP US\$ 100 11.125% B-/-/-94.76 10.30 1,247.54 n/a **GEOCAP 03/24** 6.125% 804 90 US\$ 300 Mar-24 -/B/B2 92.71 8.39 SILKNET 04/24 US\$ 200 11.000% Apr-24 B+/-/B1 95.33 12.55 1,231.95 TBC 06/24 US\$ 300 5.750% Jun-24 BB-/-/Ba2 94.07 7.45 717.05 TBC PERP US\$ 125 11.18 1,252.04 10.775% n/a R-/-/-93.24 Georgian local bonds performance GWP 12/21 30 **GEL** 12.50% Dec-21 BB-/-/-/n/a n/a n/a M2CA 12/21 US\$ 30 7.50% Dec-21 -/-/-99.22 8.00 n/a M2RE 10/22 US\$ 35 7.50% Oct-22 -/-/-98.92 8.00 n/a 10 GLC 08/20 US\$ 7.00% Aug-20 -/-/-/-99.97 7.00 n/a GLC 06/21 US\$ 5 6.50% Jun-21 -/-/-/-98.94 7.50 n/a GLC 08/21 US\$ 10 7.50% -/-/-99.98 7.50 Aug-21 n/a CRYSTAL 02/21 15 13.00% B/-/-/-100.00 12.50 GFI Feb-21 n/a -/-/-/B+ Nikora Trade 08/21 **GEL** 25 9.00% Aug-21 n/a n/a n/a SILKNET 04/24 GEL 34 12.50% Apr-24 B+/-/B1/n/a n/a n/a 25 Geo. Beer Company **GEL** 13.00% Dec-23 -/-/-/BBn/a n/a n/a US\$ 8.00% Lisi Lake Development 12 -/-/-/R+ Dec-21 n/a n/a n/a Tegeta 04/22 **GEL** 30 10.75% Apr-22 -/-/-/BBn/a n/a n/a Swiss Capital 09/21 GEL 10 13.25% B-/-/-/-100.00 Sep-21 14.75 n/a

Nov-24

-/-/-/BB

n/a

n/a

12.10%

EVEX 11/24 Source: Bloomberg n/a



Fixed income, continued

Eastern European sovereign 10-year bonds performance											
Issuer	Currency	Amount, mn	Coupon	Maturity date	Ratings (Fitch/S&P/Moody)	Mid price	Mid yield, %	Z-spread, bps			
Georgia	US\$	500	6.875%	Apr-21	BB/BB/Ba2	100.94	5.80	544.83			
Armenia	US\$	500	6.000%	Sep-20	BB-/-/Ba3	98.50	10.00	930.99			
Azerbaijan	US\$	174	2.820%	Sep-21	BB+/-/Ba2	101.99	1.28	98.91			
Belarus	US\$	800	6.875%	Feb-23	B/B/B3	99.34	7.13	676.95			
Kazakhstan	US\$	1,500	3.875%	Oct-24	BBB/BBB-/Baa3	106.54	2.31	188.88			
Turkey	US\$	2.000	5.625%	Mar-21	BB-/-/B1	100.37	5.18	473.01			
Ukraine	US\$	1,409	7.750%	Sep-21	B/B/Caa1	99.52	8.13	788.42			

Source: Bloomberg



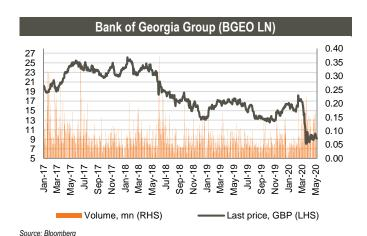
Equities

Bank of Georgia Group (BGEO LN) shares closed at GBP 9.17/share (-7.93% w/w and -0.97% m/m). More than 264k shares traded in the range of GBP 8.94 - 9.81/share. Average daily traded volume was 103k in the last 4 weeks. FTSE 250 Index, of which BGEO is a constituent, lost 1.26% w/w and gained 4.36% m/m. The volume of BGEO shares traded was at 0.54% of its capitalization.

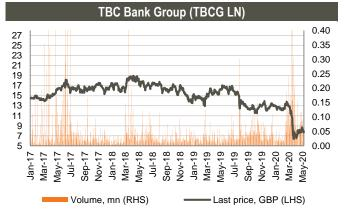
Georgia Capital (CGEO LN) shares closed at GBP 4.30/share (+2.38% w/w and -10.88% m/m). More than 113k shares traded in the range of GBP 4.03 - 4.35/share. Average daily traded volume was 39k in the last 4 weeks. The volume of CGEO shares traded was at 0.31% of its capitalization.

TBC Bank Group (TBCG LN) closed the week at GBP 7.88/share (-3.79% w/w and +9.75% m/m). More than 154k shares changed hands in the range of GBP 7.43 - 8.20/share. Average daily traded volume was 65k in the last 4 weeks. The volume of TBCG shares traded was at 0.28% of its capitalization.

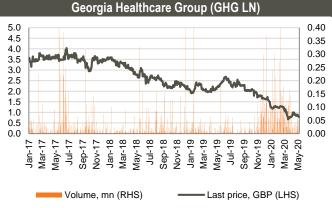
Georgia Healthcare Group (GHG LN) shares closed at GBP 0.81/share (-8.31% w/w and -12.97% m/m). More than 65k shares were traded in the range of GBP 0.77 - 0.90/share. Average daily traded volume was 21k in the last 4 weeks. The volume of GHG shares traded was at 0.05% of its capitalization.







Source: Bloomberg



Source: Bloomberg



Equities, continued

Eastern European banks											
								F	/E	P	/B
	Ticker	Currency	Share price	Mcap, mn	6M chg	y/y chg	YTD chg	2019F	2020F	2019F	2020F
Bank of Georgia TBC	BGEO TBC	GBP GBP	9.17 7.88	451 433	-37.7% -41.6%	-46.0% -51.4%	-43.6% -39.4%	3.52x 3.06x	5.11x 7.97x	0.77x 0.59x	0.69x 0.58x
Halyk Bank	HSBK	US\$	9.26	2,721	-30.1%	-17.7%	-30.6%	3.24x	4.27x	0.78x	0.96x
VTB Bank	VTBR	US\$	0.94	6,104	-32.2%	-15.1%	-35.6%	2.33x	4.26x	0.35x	0.33x
Akbank	AKBNK	TRY	5.66	29,432	-22.9%	-2.4%	-30.2%	4.57x	4.53x	0.47x	0.48x
Garanti	GARAN	TRY	8.02	33,684	-17.9%	3.5%	-28.0%	4.37x	4.03x	0.52x	0.54x
Isbank	ISCTR	TRY	4.89	22,005	-21.3%	-3.6%	-23.7%	3.17x	3.28x	0.33x	0.34x
PKO	PKO	PLN	21.00	26,250	-46.2%	-44.4%	-39.1%	5.60x	9.50x	0.57x	0.59x
PEKAO	PEO	PLN	49.80	13,071	-53.0%	-54.0%	-50.4%	5.37x	7.28x	0.51x	0.53x
Millennium	MIL	PLN	2.30	2,788	-62.1%	-75.4%	-60.7%	3.41x	11.79x	0.28x	0.32x
Mbank	MBK	PLN	188.20	7,968	-51.8%	-56.0%	-51.7%	5.77x	16.35x	0.44x	0.47x
BRD	BRD	RON	11.48	8,000	-20.9%	-15.0%	-27.5%	4.95x	9.10x	0.96x	0.99x
Banca Transilvania	TLV	RON	2.00	10,411	-17.9%	0.3%	-23.1%	5.38x	10.08x	1.11x	1.42x
OTP	OTPD	USD	22.80	12,768	7.5%	1.8%	7.5%	9.60x	22.00x	0.82x	0.78x
Komercni	KOMB	CZK	525.00	99,776	-33.9%	-39.9%	-36.7%	5.96x	12.09x	0.85x	0.87x
Mean								4.69x	8.78x	0.62x	0.66x
Median								4.57x	7.97x	0.57x	0.58x

Source: Bloomberg, S&P Capital IQ

Investment management companies											
								P	Æ	P/B	
	Ticker	Currency	Share price	Mcap, mn	6M chg	y/y chg	YTD chg	2019F	2020F	2019F	2020F
Georgia Capital	CGEO	GBP	4.30	158	-57.8%	-57.2%	-53.4%	5.73x	4.00x	0.41x	n/a
Tinc Comm	TINC	EUR	13.05	356	-3.8%	12.2%	-2.2%	n/a	n/a	n/a	n/a
Sabanci Holding	SAHOL	TRY	7.97	16,262	-7.5%	10.4%	-16.5%	3.58x	3.66x	0.42x	0.45x
Deutsche Beteiligungs	DBAN	EUR	29.20	439	-25.1%	-17.3%	-26.0%	10.43x	nmf	0.93x	1.03x
Eurazeo	RF	EUR	42.64	3,359	-32.0%	-35.9%	-30.1%	10.06x	nmf	0.61x	0.58x
Carlyle Group	CG	USD	23.90	2,645	-13.1%	14.6%	-25.5%	13.80x	4.88x	1.48x	3.58x
Mean								8.72x	4.18x	0.77x	1.41x
Median								10.06x	4.00x	0.61x	0.80x

Healthcare sector companies											
								P/E		EV/E	BITDA
	Ticker	Currency	Share price	Mcap, mn	6M chg	y/y chg	YTD chg	2019F	2020F	2019F	2020F
GHG	GHG	GBP	0.81	106	-55.3%	-64.4%	-34.6%	8.30x	6.70x	4.39x	3.86x
Mouwasat	MOUWASAT	SAR	83.30	8,330	-1.9%	-3.1%	-5.3%	21.36x	20.68x	14.71x	13.41x
Fortis	FORH	INR	124.00	93,615	-17.8%	-8.3%	-6.0%	1.45x	1.41x	6.44x	6.68x
Raffles	RFMD	SGD	0.88	1,609	-12.0%	-16.2%	-12.0%	25.96x	32.38x	16.63x	18.83x
IHH	IHH	MYR	5.19	45,537	-6.5%	-6.7%	-5.1%	48.42x	50.21x	14.16x	15.57x
Bangkok Chain	BCH	THB	13.30	33,167	-20.4%	-26.5%	-22.2%	26.05x	27.84x	14.69x	14.83x
Netcare	NTC	ZAR	15.50	22,504	-12.2%	-35.1%	-20.3%	8.46x	10.43x	5.58x	6.67x
Life Healthcare	LHC	ZAR	17.60	25,825	-27.7%	-33.7%	-28.6%	12.25x	12.55x	5.79x	6.36x
Mediclinic	MDC	GBP	2.52	1,858	-33.6%	-25.0%	-38.8%	8.97x	9.89x	7.08x	6.49x
Apollo Hospitals	APHS	INR	1,271.15	176,849	-13.2%	9.1%	-11.8%	58.84x	52.82x	18.75x	13.42x
KPJ Healthcare	KPJ	MYR	0.87	3,728	-5.4%	-10.3%	-7.9%	18.96x	20.24x	9.18x	9.15x
NMC	NMC	GBP	9.38	1,959	-61.0%	-65.6%	-46.9%	n/a	n/a	n/a	n/a
Mean								21.73x	22.29x	10.67x	10.48x
Median								18.96x	20.24x	9.18x	9.15x

Source: Bloomberg, S&P Capital IQ



Disclaimer

This document is the property of and has been prepared by JSC Galt & Taggart ("Galt & Taggart"), a member of Bank of Georgia group PLC ('Group") solely for informational purposes and independently of the respective companies mentioned herein. This document does not constitute or form part of, and should not be construed as, an offer or solicitation or invitation of an offer to buy, sell or subscribe for any securities or assets and nothing contained herein shall form the basis of any contract or commitment whatsoever or shall be considered as a recommendation to take any such actions.

Galt & Taggart is authorized to perform professional activities on the Georgian market. The distribution of this document in certain jurisdictions may be restricted by law. Persons into whose possession this document comes are required by Galt & Taggart to inform themselves about and to observe any and all restrictions applicable to them. This document is not directed to, or intended for distribution, directly or indirectly, to, or use by, any person or entity that is a citizen or resident located in any locality, state, country or other jurisdiction where such distribution, publication, availability or use would be contrary to law or regulation or which would require any registration or licensing within such jurisdiction.

Investments (or any short-term transactions) in emerging markets involve significant risk and volatility and may not be suitable for everyone. The recipients of this document must make their own investment decisions as they believe appropriate based on their specific objectives and financial situation. When doing so, such recipients should be sure to make their own assessment of the risks inherent in emerging market investments, including potential political and economic instability, other political risks including without limitation changes to laws and tariffs, and nationalization of assets, and currency exchange risk.

No representation, warranty or undertaking, express or implied, is or will be made by Galt & Taggart or any other member of the Group or their respective directors, employees, affiliates, advisers or agents or any other person as to, and no reliance should be placed on, the fairness, accuracy, completeness or correctness of this document and the information contained herein (and whether any information has been omitted from this document) and no reliance should be placed on it. This document should not be considered as a complete description of the markets, industries and/or companies referred to herein. Nothing contained in this document is, is to be construed as, or shall be relied on as legal, investment, business or tax advice, whether relating to the past or the future, by Galt & Taggart any other member of the Group or any of their respective directors, employees, affiliates, advisers or agents in any respect. Recipients are required to make their own independent investigation and appraisal of the matters discussed herein. Any investment decision should be made at the investor's sole discretion. To the extent permitted by law, Galt & Taggart, any other member of the Group and their respective directors, employees, affiliates, advisers and agents disclaim all liability whatsoever (in negligence or otherwise) for any loss or damages however arising, directly or indirectly, from any use of this document or its contents or otherwise arising in connection with this document, or for any act, or failure to act, by any party, on the basis of this document.

The information in this document is subject to verification, completion and change without notice and Galt & Taggart is not under any obligation to update or keep current the information contained herein. The delivery of this document shall not, under any circumstances, create any implication that there has been no change in the information since the date hereof or the date upon which this document has been most recently updated, or that the information contained in this document is correct as at any time subsequent to the date on which it is supplied or, if different, the date indicated in the document containing the same. No representation or warranty, expressed or implied, is made by Galt & Taggart or any other member of the Group, or any of their respective directors, employees, affiliates, advisers or agents with respect to the accuracy or completeness of such information.

The information provided and opinions expressed in this document are based on the information available as of the issue date and are solely those of Galt & Taggart as part of its internal research coverage. Opinions, forecasts and estimates contained herein are based on information obtained from third party sources believed to be reliable and in good faith, and may change without notice. Third party publications, studies and surveys generally state that the data contained therein have been obtained from sources believed to be reliable, but that there is no guarantee of the accuracy or completeness of such data. Accordingly, undue reliance should not be placed on any such data contained in this document. Neither Galt & Taggart, any other member of the Group, nor their respective directors, employees, affiliates, advisors or agents make any representation or warranty, express or implied, of this document's usefulness in predicting the future performance, or in estimating the current or future value, of any security or asset.

Galt & Taggart does, and seeks to do, and any other member of the Group may or seek to do business with companies covered in its research. As a result, investors should be aware of a potential conflict of interest that may affect the objectivity of the information contained in this document.

Unauthorized copying, distribution, publication or retransmission of all or any part of this document by any medium or in any form for any purpose is strictly prohibited.

The recipients of this document are responsible for protecting against viruses and other destructive items. Receipt of the electronic transmission is at risk of the recipient and it is his/her responsibility to take precautions to ensure that it is free from viruses and other items of a destructive nature.

Galt & Taggart

Address: 79 D. Agmashenebeli Avenue, Tbilisi 0102, Georgia

Tel: + (995) 32 2401 111 **Email:** gt@gt.ge