

# Georgia's Energy Sector Electricity Market Watch

**New Year - new tariffs.** GNERC has announced new tariffs for certain HPPs and TPPs, as well as for commercial users of Telasi and Energo-Pro; residential tariffs remain unchanged in 2017.

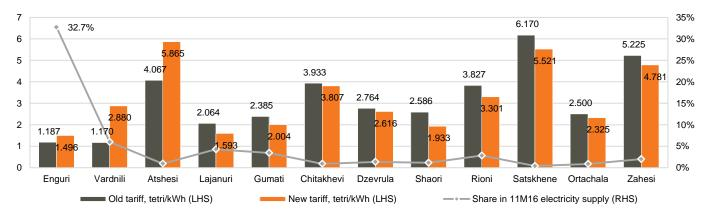
**Enguri and Vardnili tariffs were revised for the first time since 2006.** The tariff was increased to 1.496 tetri/kWh (from 1.187 tetri) for Enguri and to 2.88 tetri/kWh (from 1.17 tetri) for Vardnili. Enguri and Vardnili are the largest state-owned HPPs, generating 38.9% of total and 51.7% of hydro generation, on average. Tariffs were revised for ten other HPPs (all owned by Energo-Pro), which together accounted for 18.1% of total generation in 11M16. Only one of them got a tariff increase, while tariffs were lowered by 12.5%, on average, for the remainder.

Georgia | Energy Monthly Bulletin December 29, 2016

Electricity market highlights	
Balancing price of electricity in Georgia, November*	USc 4.3 / kWh
Market clearing price of electricity in Turkey, November *	USc 4.7 / kWh
Average export price for Georgian electricity, November **	USc 4.2 / kWh
Average import price for electricity, November	USc 5.5 / kWh
Y/Y change in domestic consumption in kWh, 11M16	5.3%
Y/Y change in exports in kWh, 11M16	-15.3%
Y/Y change in exports to Turkey in kWh, 11M16	-29.8%

\*Average exchange rates in November GEL/US\$ = 2.4758 ; TRY/US\$ = 3.2675 \*\* Exports were negligible in November (0.004 gWh)

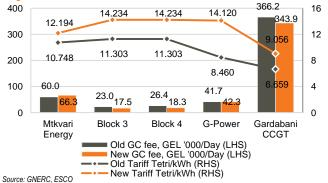
### Figure 1: HPP tariff changes and share in electricity supply



Source: GNERC, ESCO

**Tariffs were revised upward for all TPPs for the year 2017.** Revisions varied from a 13.5% increase for the Gardabani CCGT to a 66.9% increase for GPower. The highest tariff (14.234 tetri/kWh) was received by Blocks 3 and 4, owned by Georgian International Energy Corporation Ltd (GIEC). According to Market Rules, this tariff is the new balancing electricity price that deregulated power plants will receive for electricity sold to ESCO without a contract September through April. The guaranteed capacity fee, received by TPPs for the number of days they are on standby, was decreased for Block 3 (-23.8%), Block 4 (-30.6%), and the Gardabani CCGT (-6.1%), while it was increased for Block 9 (+10.5%) and GPower (+1.4%). The guaranteed capacity payments are collected by ESCO from all consumers and exporters in proportion to their consumption or export.

### Figure 2: TPP tariffs and GC fees, 2016 vs 2017



**Changes were applied to GSE and Energo-Trans tariffs as well.** GSE is a transmission and dispatch licensee, while Energo-Trans (subsidiary of GSE) is only a transmission licensee. GSE was granted a 15.6% increase for transmission services (0.872 vs.0.754 tetri/kWh), while its tariff for dispatch services was lowered by 16.3% (0.082 vs. 0.098 tetri/kWh). Energo-Trans saw its tariff lowered by 7.9% for the 500kv lines and increased by 71.0% for its 400kv lines. The latter is paid mainly by exporters, while the former three tariffs are payable by both consumers and exporters. The aforementioned changes resulted in a 5.4% increase in the total fees for transmission and dispatch services for consumers and a 17.6% increase for exporters.

Despite all the changes on the regulated wholesale electricity market, household tariffs remain unchanged. The Telasi and Energo-Pro tariffs were increased insignificantly and only for commercial users connecting to high voltage lines (6kv and above).

The new tariffs become effective on January 1, 2017.

Nino Papava Head of Investment Research | n.papava@gt.ge | +995 322 401 111 ext.4693 Mariam Chakhvashvili Analyst | mchakhvashvili@gt.ge | +995 322 401 111 ext.7897



Georgia | Energy Monthly Bulletin December 29, 2016

EBRD has approved a US\$ 5.5mn loan for the 17.2MW Lukhuni 2, a run-of-the-river hydropower plant on the Lukhuni river near the Uravi village in the Ambrolauri region of northern Georgia. Rustavi Group LLC is a special purpose vehicle (SPV) established for the sole purpose of constructing the HPP. Rustavi Group LLC is owned by Rusmetali Ltd (51%), a company registered in Georgia, and JSC Partnership Fund (49%). EBRD is providing a senior loan of up to US\$ 5.5mn, partnering with TBC Bank on the project. Total investment cost of the project is estimated at US\$ 26.4mn.

The Ten Year Network Development Plan (TYNDP) 2017-2027 was approved by Ministry of Energy on December 15, 2016 TYNDP is to be updated on an annual basis, starting in 2015. This (third) edition of TYNDP features revised forecasts of electricity consumption growth and updated pipelines of power plant and transmission network projects. The annual consumption growth rate in the optimistic scenario is revised downward from 5.0% to 3.5%, which would result in 16.4tWh of electricity consumption in 2027. Expected commissioning dates for several large HPPs (Khudoni, Nenskra, Oni) have been pushed back, resulting in certain infrastructural projects also being postponed. Total investment over 2017-2027 is estimated at EUR 735.4mn, with 40% of that amount to be spent over the first three years. The previous edition of TYNDP featured total estimated investment of EUR 800mn, with the decrease largely attributable to projects already implemented in 2016 (500kv Marneuli S/S, 500kv Jvari S/S, etc.).

# Electricity Consumption, Exports, and Generation

Domestic consumption increased 11.5% y/y in November 2016, with Telasi and other DNOs driving the growth. DNO consumption was up 14.0% y/y, with the greater Tbilisi area (Telasi subscribers) posting an outsized 21.5% y/y growth rate. Usage of Energo-Pro subscribers was up 10.3% y/y, while Kakheti Energy Distribution usage was up 5.9% y/y. Consumption of the Abkhazian region was up 10.4% y/y, following a 20.8% y/y increase in October 2016. Eligible consumer usage was down 4.3% y/y from an already very low base in November 2015 (-32.7% y/y). Consumption by Georgian Manganese, the largest direct consumer (73.9% of direct consumption), was up 1.7% y/y from the November 2015 low base (-35.7 % y/y). Consumption by GWP, the second-largest direct consumer (24.8% of direct consumption), declined 6.3% y/y.

Electricity exports were negligible in November 2016, compared to 19.8GWh in November 2015. Exports in 11M16 are down 15.3% y/y, largely due to the fewer export months in 2016 for Paravani HPP, per the amended MoU with Georgian Urban Energy. A significant amount of electricity transit (131.5gWh) took place from Azerbaijan to Turkey.

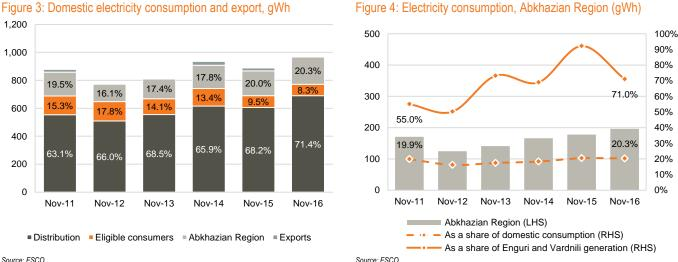
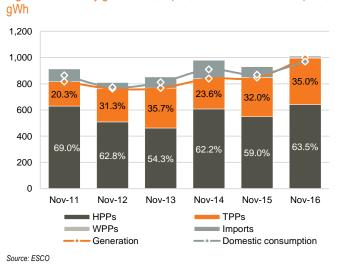


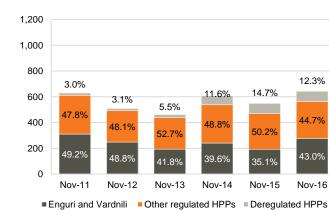
Figure 3: Domestic electricity consumption and export, gWh

Domestic consumption needs were met almost entirely by domestic generation in November 2016. Imports accounted for a mere 1.3% of total electricity supplied to the grid. The newly commissioned wind power plant generated 1.8gWh, accounting for 0.2% of total electricity supplied to the grid. Total generation increased 17.9% v/v, with HPP generation up 17.0% v/v (63.5% of total) and TPP generation up 18.9% v/v (35.0% of total). The main drivers of the increase in hydro generation were Enguri and Vardnili (+43.3% y/y). Electricity imports in November 2016 were down 84.8% y/y to 12.7gWh, with 76.4% coming from Azerbaijan and the rest from Russia. The GC fee was down 5.4% y/y to USc 0.8/kWh. Guaranteed capacity was provided by each of the five guaranteed capacity sources for most of the month. Mtkvari Energy and Gardabani CCGT operated at full power for the whole month, while Blocks 3 and 4 and GPower were mainly providing reserve for the system.





### Figure 5: Electricity generation, import, and domestic consumption,



# Figure 6: Hydro generation, gWh

# Electricity Prices in Georgia and Turkey

Wholesale market prices in Georgia decreased 21.2% y/y to USc 4.3/kWh, 9.0% below the Turkish market clearing price in November 2016. Turkish electricity prices decreased 0.2% y/y to USc 4.7/kWh from a significantly low base in November 2015 (-42.4% y/y). 16.2% of total electricity supplied to the grid in November 2016 was traded through the market operator, with the rest traded through bilateral contracts.

Source: ESCO



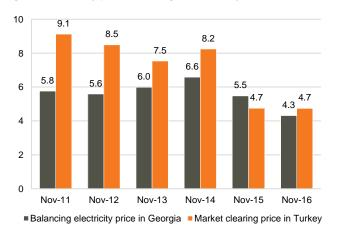
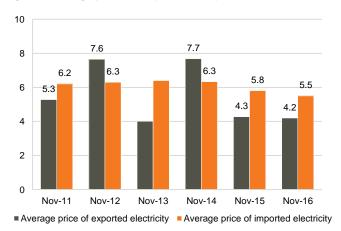


Figure 8: Average prices for imports and exports, USc/kWh



Source: ESCO, EPIAS

#### Source: ESCO, GeoStat Note: Exports were negligible in November 2016.



# Disclaimer

This document is strictly confidential and has been prepared by JSC Galt & Taggart ("Galt & Taggart"), a member of JSC Bank of Georgia group ('Group") solely for informational purposes and independently of the respective companies mentioned herein. This document does not constitute or form part of, and should not be construed as, an offer or solicitation or invitation of an offer to buy, sell or subscribe for any securities or assets and nothing contained herein shall form the basis of any contract or commitment whatsoever or shall be considered as a recommendation to take any such actions.

Galt & Taggart is authorized to perform professional activities on the Georgian market. The distribution of this document in certain jurisdictions may be restricted by law. Persons into whose possession this document comes are required by Galt & Taggart to inform themselves about and to observe any and all restrictions applicable to them. This document is not directed to, or intended for distribution, directly or indirectly, to, or use by, any person or entity that is a citizen or resident located in any locality, state, country or other jurisdiction where such distribution, publication, availability or use would be contrary to law or regulation or which would require any registration or licensing within such jurisdiction.

Investments (or any short-term transactions) in emerging markets involve significant risk and volatility and may not be suitable for everyone. The recipients of this document must make their own investment decisions as they believe appropriate based on their specific objectives and financial situation. When doing so, such recipients should be sure to make their own assessment of the risks inherent in emerging market investments, including potential political and economic instability, other political risks including without limitation changes to laws and tariffs, and nationalization of assets, and currency exchange risk.

No representation, warranty or undertaking, express or implied, is or will be made by Galt & Taggart or any other member of the Group or their respective directors, employees, affiliates, advisers or agents or any other person as to, and no reliance should be placed on, the fairness, accuracy, completeness or correctness of this document and the information contained herein (and whether any information has been omitted from this document) and no reliance should be placed on it. This document should not be considered as a complete description of the markets, industries and/or companies referred to herein. Nothing contained in this document is, is to be construed as, or shall be relied on as legal, investment, business or tax advice, whether relating to the past or the future, by Galt & Taggart any other member of the Group or any of their respective directors, employees, affiliates, advisers or agents in any respect. Recipients are required to make their own independent investigation and appraisal of the matters discussed herein. Any investment decision should be made at the investor's sole discretion. To the extent permitted by law, Galt & Taggart, any other member of the Group and their respective directors, employees, affiliates, advisers or investigation and their respective, advisers and agents disclaim all liability whatsoever (in negligence or otherwise) for any loss or damages however arising, directly or indirectly, from any use of this document, or failure to act, by any party, on the basis of this document.

The information in this document is subject to verification, completion and change without notice and Galt & Taggart is not under any obligation to update or keep current the information contained herein. The delivery of this document shall not, under any circumstances, create any implication that there has been no change in the information since the date hereof or the date upon which this document has been most recently updated, or that the information contained in this document is correct as at any time subsequent to the date on which it is supplied or, if different, the date indicated in the document containing the same. No representation or warranty, expressed or implied, is made by Galt & Taggart or any other member of the Group, or any of their respective directors, employees, affiliates, advisers or agents with respect to the accuracy or completeness of such information.

The information provided and opinions expressed in this document are based on the information available as of the issue date and are solely those of Galt & Taggart as part of its internal research coverage. Opinions, forecasts and estimates contained herein are based on information obtained from third party sources believed to be reliable and in good faith, and may change without notice. Third party publications, studies and surveys generally state that the data contained therein have been obtained from sources believed to be reliable, but that there is no guarantee of the accuracy or completeness of such data. Accordingly, undue reliance should not be placed on any such data contained in this document. Neither Galt & Taggart, any other member of the Group, nor their respective directors, employees, affiliates, advisors or agents make any representation or warranty, express or implied, of this document's usefulness in predicting the future performance, or in estimating the current or future value, of any security or asset.

Galt & Taggart does, and seeks to do, and any other member of the Group may or seek to do business with companies covered in its research. As a result, investors should be aware of a potential conflict of interest that may affect the objectivity of the information contained in this document.

This document is confidential to clients of Galt & Taggart. Unauthorized copying, distribution, publication or retransmission of all or any part of this document by any medium or in any form for any purpose is strictly prohibited.

The recipients of this document are responsible for protecting against viruses and other destructive items. Receipt of the electronic transmission is at risk of the recipient and it is his/her responsibility to take precautions to ensure that it is free from viruses and other items of a destructive nature.

# Head of Investment Research

Nino Papava | n.papava@gt.ge

#### Economist Eva Bochorishvili | evabochorishvili@qt.ge

Economist Alim Hasanov | ahasanov@gt.ge

Senior Associate Giorgi Iremashvili | giremashvili@gt.ge

Senior Analyst David Ninikelashvili | dninikelashvili@gt.ge

Analyst David Kutidze | dkutidze@gt.ge

Analyst Mariam Chakhvashvili | mchakhvashvili@gt.ge

Analyst Kakhaber Samkurashvili | ksamkurashvili@gt.ge

# Analyst

loseb Kumsishvili | ikumsishvili@gt.ge

Address: 79 D. Agmashenebeli Avenue, Tbilisi 0102, Georgia Tel: + (995) 32 2401 111 Email: research@gt.ge