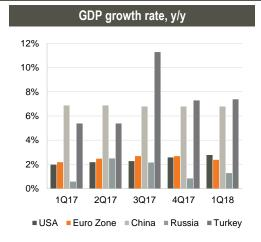
### Regional Fixed Income Market Watch

Georgia, Armenia, Azerbaijan, Belarus, Kazakhstan, Ukraine

Regional | Fixed Income Monthly Bulletin June 15, 2018

#### **Highlights**

- Real GDP growth in the US was revised down to an annualized 2.2% y/y (2<sup>nd</sup> estimate) in 1Q18 from an annualized 2.3% y/y (advance estimate). Turkish economy grew by 7.4% y/y in 1Q18.
- Based on rapid estimates, in April 2018 economic growth came in at 7.3% y/y in Armenia, 6.5% y/y in Georgia, 4.4% y/y in Kazakhstan and 1.7% y/y in Russia. In 4M18, GDP was up 4.8% y/y in Belarus and 1.2% y/y in Azerbaijan.
- In May 2018, annual inflation in the US was 2.8% up from 2.5% in previous month. Based on the Eurostat flash estimate, annual inflation in EU19 was 1.9% in May 2018 up from 1.2% in April 2018.
- In May 2018, annual inflation was below to the target level in Georgia (2.5%), Russia (2.4%), Armenia (1.6%) and Belarus (4.4%); inflation was below expectation in Azerbaijan (2.0%); Inflation was within the target in Kazakhstan (6.2%), and above the target in Turkey (12.2%) and Ukraine (11.7%).
- The Federal Reserve (central bank of the US) raised the target range for the federal funds rate for the 2<sup>nd</sup> time this year by 25 basis points to 1.75%-2.0%, in June 2018.
- Monetary policy rate was raised to 17.75% (from 8.0%) in Turkey and cut to 9.0% (from 9.25%) in Kazakhstan as of 14 June 2018. The policy rate has remained unchanged in other countries as of mentioned date.



Source: Central banks, Statistics Offices, Bloomberg

	Key macro indicators																	
	GDP, % change			GDP, US\$ bn		GD	GDP per capita, US\$		Inflation, period average		Fiscal balance, % of GDP			Current account balance, % of GDP				
	2017	2018F	2019F	2017	2018F	2019F	2017	2018F	2019F	2017	2018F	2019F	2017	2018F	2019F	2017	2018F	2019F
Armenia	7.5%	3.4%	3.5%	11.5	12.0	12.7	3,872	4,022	4,244	0.9%	3.5%	4.0%	-4.8%	-2.6%	-1.7%	-3.5%	-2.8%	-2.8%
Azerbaijan	0.1%	2.0%	3.9%	40.8	45.5	47.9	4,155	4,576	4,764	12.9%	7.0%	6.0%	0.9%	2.4%	2.1%	4.1%	5.6%	7.0%
Belarus	2.4%	2.8%	2.5%	54.4	59.2	61.5	5,760	6,301	6,575	6.0%	6.0%	6.0%	-1.7%	-2.4%	-3.0%	-1.7%	-2.5%	-2.7%
Georgia	5.0%	4.5%	4.8%	15.2	16.1	17.4	4,079	4,370	4,718	6.0%	3.6%	3.0%	-0.9%	-1.3%	-1.4%	-8.7%	-10.5%	-9.5%
Kazakhstan	4.0%	3.2%	2.8%	158.1	179.3	190.5	8,841	9,709	10,166	7.4%	6.4%	5.6%	-6.3%	-2.3%	-2.2%	-3.4%	-1.4%	-1.3%
Ukraine	2.5%	3.2%	3.3%	112.1	119.1	126.7	2,633	2,821	3,007	14.4%	11.0%	8.0%	-2.4%	-2.5%	-2.7%	-1.9%	-3.7%	-3.5%
Russia	1.5%	1.7%	1.5%	1,578.7	1,719.9	1,754.3	10,754	11,947	12,191	3.7%	2.8%	3.8%	-1.5%	0.0%	0.1%	2.2%	4.5%	3.8%
Turkey	7.4%	4.4%	4.0%	851.8	909.9	961.7	10,597	11,114	11,603	11.1%	11.4%	10.5%	-2.3%	-2.9%	-3.2%	-5.6%	-5.4%	-4.8%

Source: IMF, Statistic Offices, Central Banks

	Sovereign credit ratings												
		Fitch			Moody's		S&P						
	LC	FC	Outlook	LC	FC	Outlook	LC	FC	Outlook				
Armenia	B+	B+	positive	B1	B1	positive	NA	NA	NA				
Azerbaijan	BB+	BB+	stable	Ba2	Ba2	stable	BB+	BB+	stable				
Belarus	В	В	stable	В3	В3	stable	В	В	stable				
Georgia	BB-	BB-	positive	Ba2	Ba2	stable	BB-	BB-	stable				
Kazakhstan	BBB	BBB	stable	Baa3	Baa3	stable	BBB-	BBB-	stable				
Ukraine	B-	B-	stable	Caa2	Caa2	positive	B-	B-	stable				
Russia	BBB-	BBB-	positive	Ba1	Ba1	positive	BBB	BBB-	stable				
Turkey	BBB-	BB+	stable	Ba2	Ba2	stable	BB	BB-	stable				

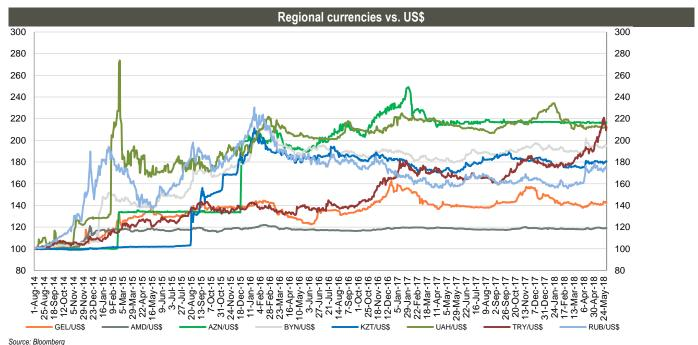
Source: Fitch Ratings, S&P Global, Moody's

Monetary stance									
	Inflation, y/y	MPR							
	May-18	Latest-18							
Armenia	1.6%	6.0%							
Azerbaijan	2.0%	11.0%							
Belarus	4.4%	10.5%							
Georgia	2.5%	7.25%							
Kazakhstan	6.2%	9.0%							
Ukraine	11.7%	17.0%							
Russia	2.4%	7.25%							
Turkey	12.2%	17.75%							

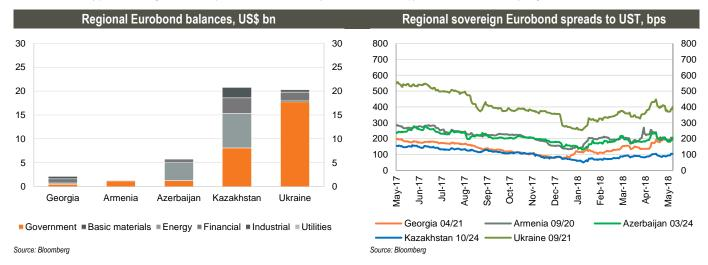
Source: Central banks, Statistics Offices



## **Eurobonds**

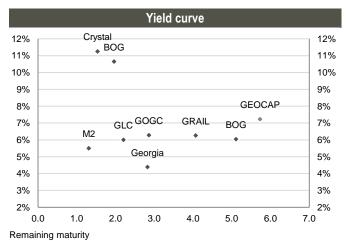


Note: National currency per US\$; Index growth means depreciation of the local currency, index decline means appreciation of the local currency; Aug-2014=100



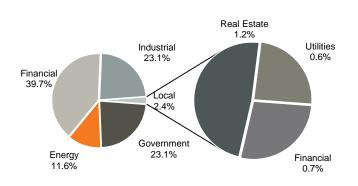


## **Snapshot: Georgia**

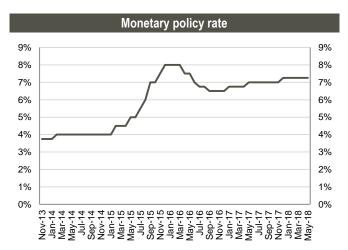


Source: Bloomberg, Galt & Taggart

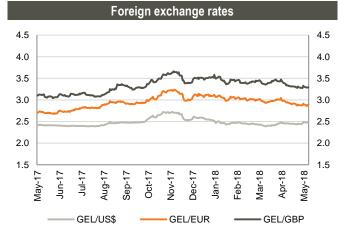
#### Bond universe by sector (US\$ 2.2bn total)



Source: Bloomberg



Source: National Bank of Georgia



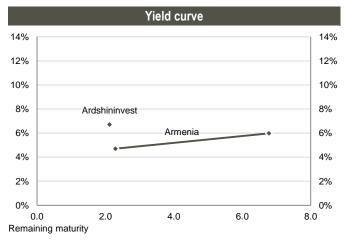
Source: Bloomberg

	Bond performance												
Issuer	Currency	Sector	Ticker	Maturity	Coupon	Issue Ratings (Fitch/S&P/Moody's)	Size (Currency mn)	Bid price	YTM Mid	Exchange			
Republic Of Georgia	US\$	Government	GEORG	Apr-21	6.88%	BB-/BB-/Ba2	500	106.29	4.38	London			
Georgian Oil & Gas Corp	US\$	Energy	GEOROG	Apr-21	6.75%	BB-/B+/-	250	100.96	6.28	London			
Bank Of Georgia	US\$	Financial	BGEOLN	Jul-23	6.00%	BB-/-/Ba2	350	99.74	6.04	Dublin			
Bank Of Georgia	GEL	Financial	GEBGG	Jun-20	11.00%	BB-/-/Ba2	500	99.47	10.65	Dublin			
Georgian Railway	US\$	Industrial	GRAIL	Jul-22	7.75%	B+/B+/-	500	105.00	6.26	London			
Georgia Capital	US\$	Financial	GEOCAP	Mar-24	6.13%	-/B+/B2	300	94.58	7.23	Dublin			
Georgian Leasing Co	US\$	Financial	GEBGG	Aug-20	7.00%	-/-/-	10	101.01	6.00	Georgia			
M2 Real Estate	US\$	Real Estate	GEBGG	Oct-19	7.50%	-/-/-	25	101.88	5.50	Georgia			
GWP	GEL	Utilities	GEWRPW	Dec-21	10.75%**	BB-/-/-	30	N/A	N/A	Not Listed			
MFO Crystal	GEL	Financial	MCFNOR	Dec-19	11.75%	B/-/-	10	100.00	11.25	Not Listed			

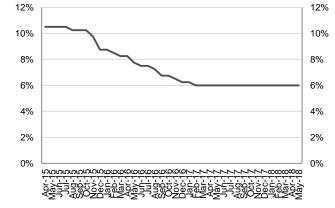
\*Company ratings \*\*Floating rate with 3.5% over the NBG's refinancing rate Source: Bloomberg, Galt & Taggart



# **Snapshot: Armenia**



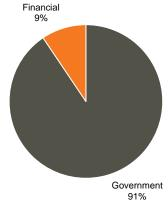
Source: Bloomberg



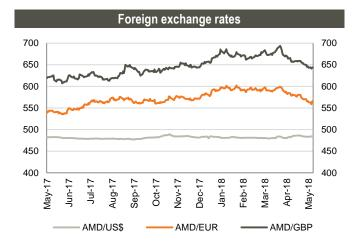
Monetary policy rate

Source: Central Bank of Armenia

### Bond universe by sector (US\$ 1.3bn total)



Source: Bloomberg

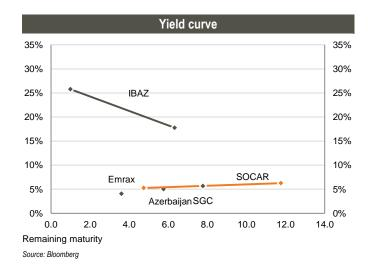


Source: Bloomberg

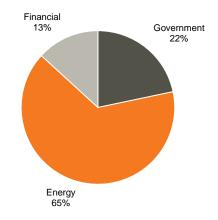
	Bond performance												
Issuer	Currency	Sector	Ticker	Maturity	Coupon	Issue Ratings (Fitch/S&P/Moody's)	Size (Currency mn)	Bid price	YTM Mid	Exchange			
Republic Of Armenia	US\$	Government	ARMEN	Sep-20	6.00%	B+/-/B1	700	102.54	4.70	Dublin			
Republic Of Armenia	US\$	Government	ARMEN	Mar-25	7.15%	B+/-/B1	500	106.35	5.98	Dublin			
Ameriabank	US\$	Financial	AMERIA	Jul-18	6.75%	WD/-/-	15	N/A	N/A	Armenia			
Ardshininvestbk	US\$	Financial	ARBANK	Jul-20	12.00%	B+/-/B1	100	109.59	6.70	Dublin			
Armswissbank	US\$	Financial	ARMSWI	Apr-19	8.00%	-/-/-	5	N/A	N/A	Armenia			
Armswissbank	US\$	Financial	ARMSWI	Apr-20	8.50%	-/-/-	5	N/A	N/A	Armenia			



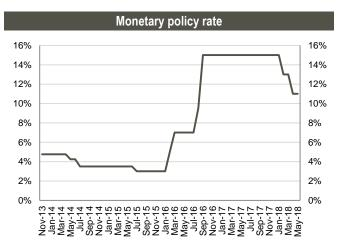
# **Snapshot: Azerbaijan**



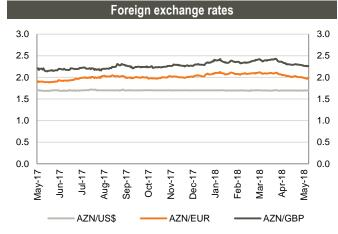




Source: Bloomberg



Source: Central Bank of Azerbaijan

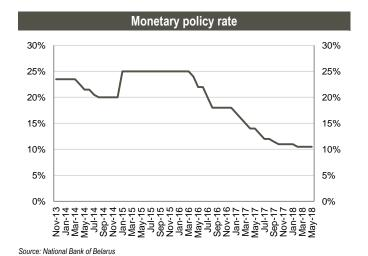


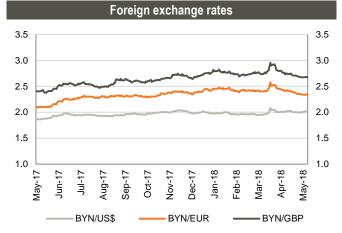
Source: Bloomberg

	Bond performance												
Issuer	Currency	Sector	Ticker	Maturity	Coupon	Issue Ratings (Fitch/S&P/Moody's)	Size (Currency mn)	Bid price	YTM Mid	Exchange			
Republic Of Azerbaijan	US\$	Government	AZERBJ	Mar-24	4.75%	BB+/-/Ba2	1,250	98.60	5.02	Stuttgart			
Southern Gas Corridor	US\$	Energy	SGCAZE	Mar-26	6.88%	BB+/-/Ba2	2,000	107.39	5.66	Dublin			
SOCAR	US\$	Energy	SOIAZ	Mar-23	4.75%	BB+/BB-/Ba2	1,000	97.76	5.25	London			
SOCAR	US\$	Energy	SOIAZ	Mar-30	6.95%	BB+/BB-/NR	750	105.53	6.25	London			
Emraxbank	US\$	Financial	EMRXAZ	Jan-22	9.00%	-/-/-	10	116.15	4.06	Baku			
IBAZ	US\$	Financial	IBAZAZ	Jun-19	5.63%	WD/-/WR	500	82.79	25.78	Stuttgart			
IBAZ	US\$	Financial	IBAZAZ	Oct-24	8.25%	-/-/WR	250	65.67	17.77	Dublin			



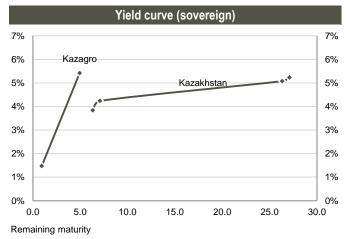
# **Snapshot: Belarus**



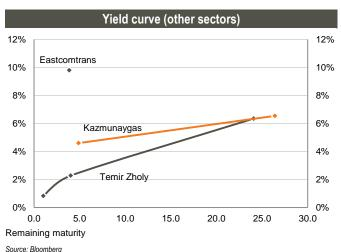


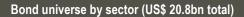


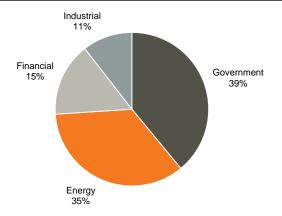
## **Snapshot: Kazakhstan**



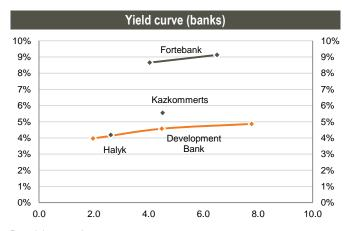
Source: Bloomberg





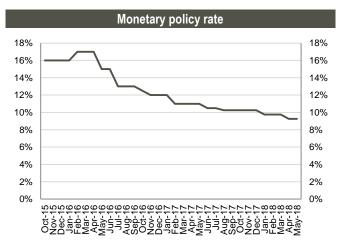


Source: Bloomberg

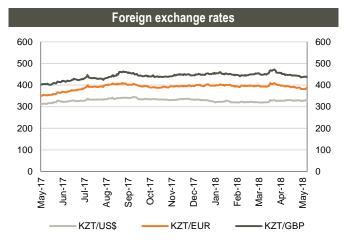


Remaining maturity

Source: Bloomberg



Source: National Bank of Kazakhstan

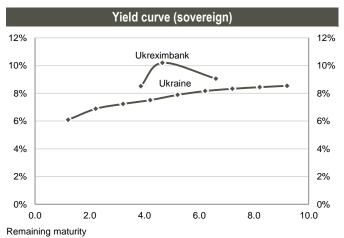




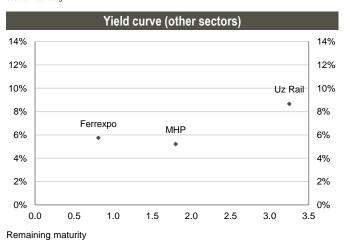
Bond performance												
Issuer	Currency	Sector	Ticker	Maturity	Coupon	Issue Ratings (Fitch/S&P/Moody's)	Size (Currency mn)	Bid price	YTM Mid	Exchange		
Republic Of Kazakhstan	US\$	Government	KAZAKS	Oct-24	3.88%	BBB/BBB-/Baa3	1,500	100.07	3.84	London		
Republic Of Kazakhstan	US\$	Government	KAZAKS	Jul-25	5.13%	BBB/BBB-/Baa3	2,500	105.24	4.24	London		
Republic Of Kazakhstan	US\$	Government	KAZAKS	Oct-44	4.88%	BBB/BBB-/Baa3	1,000	96.94	5.08	London		
Republic Of Kazakhstan	US\$	Government	KAZAKS	Jul-45	6.50%	BBB/BBB-/Baa3	1,500	118.13	5.23	London		
Kazagro Natl Mgmt Hldg	EUR	Government	KAZNMH	May-19	3.26%	BBB-/NR/Ba1	600	101.50	1.48	Dublin		
Kazagro Natl Mgmt Hldg	US\$	Government	KAZNMH	May-23	4.63%	BBB-/NR/Ba1	1,000	96.49	5.42	Dublin		
Kazmunaygas National Co	US\$	Energy	KZOKZ	May-20	7.00%	BBB-/BB-/WR	1,500	N/A	N/A	Frankfurt		
Kazmunaygas National Co	US\$	Energy	KZOKZ	Apr-21	6.38%	BBB-/BB-/WR	1,250	N/A	N/A	London		
Kazmunaygas National Co	US\$	Energy	KZOKZ	Apr-23	4.40%	BBB-/BB-/Baa3	1,000	98.88	4.60	Kazakhstan		
Kazmunaygas National Co	US\$	Energy	KZOKZ	May-25	4.88%	BBB-/BB-/Baa3	500	N/A	N/A	London		
Kazmunaygas National Co	US\$	Energy	KZOKZ	Apr-43	5.75%	BBB-/BB-/WR	2,000	N/A	N/A	Kazakhstan		
Kazmunaygas National Co	US\$	Energy	KZOKZ	Nov-44	6.00%	BBB-/BB-/Baa3	1,000	92.69	6.55	London		
Development Bank Of Kaz.	US\$	Financial	DBKAZ	Jun-20	6.50%	BBB-/BB+/Baa3	100	104.57	3.96	Kazakhstan		
Development Bank Of Kaz.	US\$	Financial	DBKAZ	Dec-22	4.13%	BBB-/BB+/Baa3	1,425	98.05	4.57	London		
Development Bank Of Kaz.	US\$	Financial	DBKAZ	Mar-26	6.00%	BBB-/BB+/Baa3	150	107.03	4.87	Kazakhstan		
Fortebank	US\$	Financial	ALLIBK	Jun-22	14.00%	NR/B/-	61	117.44	8.65	Kazakhstan		
Fortebank	US\$	Financial	ALLIBK	Dec-24	11.75%	-/B/-	237	112.18	9.13	Kazakhstan		
Halyk Savings Bank-Kaz.	US\$	Financial	HSBKKZ	Jan-21	7.25%	BB/BB/Ba3	500	107.28	4.19	London		
Kazkommertsbank	US\$	Financial	KKB	Dec-22	5.50%	BB-/B+/-	750	99.68	5.55	Kazakhstan		
Eastcomtrans	US\$	Industrial	EASTCM	Apr-22	8.00%	WD/-/B3	100	93.70	9.80	London		
Kazakhstan Temir Zholy	CHF	Industrial	KTZKZ	Jun-19	2.59%	BBB-/BB-/Baa3	100	101.50	0.83	Zurich		
Kazakhstan Temir Zholy	US\$	Industrial	KTZKZ	Oct-20	6.38%	WD/NR/WR	700	N/A	N/A	London		
Kazakhstan Temir Zholy	CHF	Industrial	KTZKZ	Jun-22	3.64%	BBB-/BB-/Baa3	185	105.04	2.28	Zurich		
Kazakhstan Temir Zholy	US\$	Industrial	KTZKZ	Jul-42	6.95%	BBB-/BB-/Baa3	1,100	107.21	6.35	London		

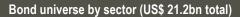


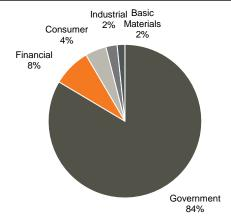
## **Snapshot: Ukraine**



Source: Bloomberg

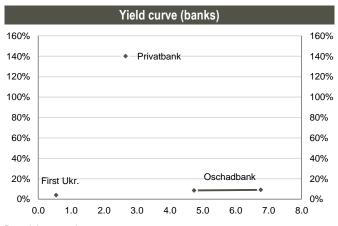






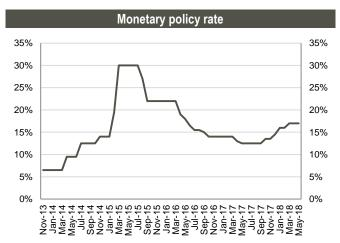
Source: Bloomberg

Source: Bloomberg

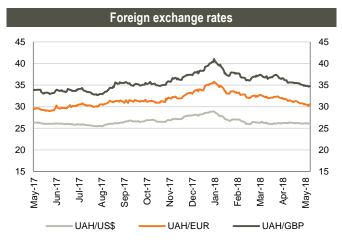


Remaining maturity

Source: Bloomberg



Source: National Bank of Ukraine





Bond performance											
Issuer	Currency	Sector	Ticker	Maturity	Coupon	Issue Ratings (Fitch/S&P/Moody's)	Size (Currency mn)	Bid price	YTM Mid	Exchange	
Ukraine Government	US\$	Government	UKRAIN	Sep-19	7.75%	B-/B-/Caa2	1,822	101.63	6.09	Dublin	
Ukraine Government	US\$	Government	UKRAIN	Sep-20	7.75%	B-/B-/Caa2	1,780	101.46	6.88	Dublin	
Ukraine Government	US\$	Government	UKRAIN	Sep-21	7.75%	B-/B-/Caa2	1,409	101.27	7.23	Dublin	
Ukraine Government	US\$	Government	UKRAIN	Sep-22	7.75%	B-/B-/Caa2	1,384	100.66	7.51	Dublin	
Ukraine Government	US\$	Government	UKRAIN	Sep-23	7.75%	B-/B-/Caa2	1,355	99.21	7.89	Dublin	
Ukraine Government	US\$	Government	UKRAIN	Sep-24	7.75%	B-/B-/Caa2	1,339	97.80	8.16	Dublin	
Ukraine Government	US\$	Government	UKRAIN	Sep-25	7.75%	B-/B-/Caa2	1,329	96.71	8.33	Dublin	
Ukraine Government	US\$	Government	UKRAIN	Sep-26	7.75%	B-/B-/Caa2	1,318	95.78	8.44	Dublin	
Ukraine Government	US\$	Government	UKRAIN	Sep-27	7.75%	B-/B-/Caa2	1,307	94.88	8.54	Dublin	
Ukraine Government	US\$	Government	UKRAIN	May-40	0.00%	-/B-/-	3,214	65.22	N/A	Dublin	
Ukreximbank	US\$	Government	EXIMUK	Apr-22	9.63%	B-/-/Caa2	750	103.39	8.52	Dublin	
Ukreximbank	US\$	Government	EXIMUK	Feb-23	8.16%	CCC/-/Caa3	125	97.06	10.20	Dublin	
Ukreximbank	US\$	Government	EXIMUK	Jan-25	9.75%	B-/-/Caa2	600	103.27	9.06	Dublin	
Ferrexpo Finance	US\$	Basic Materials	FXPOLN	Apr-19	10.38%	B/B/Caa1	186	103.46	5.73	Dublin	
Ferrexpo Finance	US\$	Basic Materials	FXPOLN	Apr-19	10.38%	B/B/Caa1	161	103.28	5.80	Dublin	
Avangardco Investments	US\$	Consumer	AVINPU	Oct-18	10.00%	WD/-/-	200	N/A	N/A	London	
MHP	US\$	Consumer	MHPSA	Apr-20	8.25%	B/B/-	750	104.68	5.21	Dublin	
First Ukr.	US\$	Financial	PUMBUZ	Dec-18	11.00%	NR/-/WR	275	102.77	4.03	Zurich	
Privatbank	US\$	Financial	PRBANK	Feb-21	11.00%	-/-/-	220	11.00	140.11	Channel Isl.	
Oschadbank	US\$	Financial	OSCHAD	Mar-23	9.38%	B-/-/Caa2	700	102.75	8.60	Dublin	
Oschadbank	US\$	Financial	OSCHAD	Mar-25	9.63%	B-/-/Caa2	500	102.30	9.12	Dublin	
Uz Rail Via Shortline	US\$	Industrial	RAILUA	Sep-21	9.88%	CCC/CCC+/-	500	103.12	8.65	Dublin	



### **Disclaimer**

This document is strictly confidential and has been prepared by JSC Galt & Taggart ("Galt & Taggart"), a member of Bank of Georgia Group plc ('Group") solely for informational purposes and independently of the respective companies mentioned herein. This document does not constitute or form part of, and should not be construed as, an offer or solicitation or invitation of an offer to buy, sell or subscribe for any securities or assets and nothing contained herein shall form the basis of any contract or commitment whatsoever or shall be considered as a recommendation to take any such actions.

Galt & Taggart is authorized to perform professional activities on the Georgian market. The distribution of this document in certain jurisdictions may be restricted by law. Persons into whose possession this document comes are required by Galt & Taggart to inform themselves about and to observe any and all restrictions applicable to them. This document is not directed to, or intended for distribution, directly or indirectly, to, or use by, any person or entity that is a citizen or resident located in any locality, state, country or other jurisdiction where such distribution, publication, availability or use would be contrary to law or regulation or which would require any registration or licensing within such jurisdiction.

Investments (or any short-term transactions) in emerging markets involve significant risk and volatility and may not be suitable for everyone. The recipients of this document must make their own investment decisions as they believe appropriate based on their specific objectives and financial situation. When doing so, such recipients should be sure to make their own assessment of the risks inherent in emerging market investments, including potential political and economic instability, other political risks including without limitation changes to laws and tariffs, and nationalization of assets, and currency exchange risk.

No representation, warranty or undertaking, express or implied, is or will be made by Galt & Taggart or any other member of the Group or their respective directors, employees, affiliates, advisers or agents or any other person as to, and no reliance should be placed on, the fairness, accuracy, completeness or correctness of this document and the information contained herein (and whether any information has been omitted from this document) and no reliance should be placed on it. This document should not be considered as a complete description of the markets, industries and/or companies referred to herein. Nothing contained in this document is, is to be construed as, or shall be relied on as legal, investment, business or tax advice, whether relating to the past or the future, by Galt & Taggart any other member of the Group or any of their respective directors, employees, affiliates, advisers or agents in any respect. Recipients are required to make their own independent investigation and appraisal of the matters discussed herein. Any investment decision should be made at the investor's sole discretion. To the extent permitted by law, Galt & Taggart, any other member of the Group and their respective directors, employees, affiliates, advisers and agents disclaim all liability whatsoever (in negligence or otherwise) for any loss or damages however arising, directly or indirectly, from any use of this document or its contents or otherwise arising in connection with this document, or for any act, or failure to act, by any party, on the basis of this document.

The information in this document is subject to verification, completion and change without notice and Galt & Taggart is not under any obligation to update or keep current the information contained herein. The delivery of this document shall not, under any circumstances, create any implication that there has been no change in the information since the date hereof or the date upon which this document has been most recently updated, or that the information contained in this document is correct as at any time subsequent to the date on which it is supplied or, if different, the date indicated in the document containing the same. No representation or warranty, expressed or implied, is made by Galt & Taggart or any other member of the Group, or any of their respective directors, employees, affiliates, advisers or agents with respect to the accuracy or completeness of such information.

The information provided and opinions expressed in this document are based on the information available as of the issue date and are solely those of Galt & Taggart as part of its internal research coverage. Opinions, forecasts and estimates contained herein are based on information obtained from third party sources believed to be reliable and in good faith, and may change without notice. Third party publications, studies and surveys generally state that the data contained therein have been obtained from sources believed to be reliable, but that there is no guarantee of the accuracy or completeness of such data. Accordingly, undue reliance should not be placed on any such data contained in this document. Neither Galt & Taggart, any other member of the Group, nor their respective directors, employees, affiliates, advisors or agents make any representation or warranty, express or implied, of this document's usefulness in predicting the future performance, or in estimating the current or future value, of any security or asset.

Galt & Taggart does, and seeks to do, and any other member of the Group may or seek to do business with companies covered in its research. As a result, investors should be aware of a potential conflict of interest that may affect the objectivity of the information contained in this document.

This document is confidential to clients of Galt & Taggart. Unauthorized copying, distribution, publication or retransmission of all or any part of this document by any medium or in any form for any purpose is strictly prohibited.

The recipients of this document are responsible for protecting against viruses and other destructive items. Receipt of the electronic transmission is at risk of the recipient and it is his/her responsibility to take precautions to ensure that it is free from viruses and other items of a destructive nature.

#### **Galt & Taggart**

Address: 79 D. Agmashenebeli Avenue, Tbilisi 0102, Georgia

Tel: + (995) 32 2401 111

Email: gt@gt.ge