

Georgia's Energy Sector Electricity Market Watch

Public-Private Partnership Law - new opportunity for energy sector projects

Energy sector (excluding oil & gas) is one of the strategically important sectors under newly adopted PPP legislation – which, among others, envisages the possibility of granting long-term guaranteed purchase agreement to the investor. The law on Public-Private partnership was approved by the Parliament of Georgia in May 2018. Later in August 2018, the government of Georgia adopted the rule for PPP projects screening and implementation. These documents define the general framework for PPP projects initiation, partner finding and monitoring.

The project qualifies under PPP legislation if: 1) the value of the project exceeds GEL 5mn and duration is more than 5 years; 2) the risks and investments are fairly shared between the private and public investors; 3) the project is of public interest. Furthermore, for some sectors additional criteria might be added to qualify the project under PPP framework.

The project initiation and private partner finding process is generally led by special entities, based on transparent and competitive principles. The energy sector has some exemptions from general rules, e.g. for the projects larger than 100MW, the initiation process must include feasibility study conducted by independent company; all energy sector PPP projects should be agreed with the government despite the size of the project; private companies are allowed to initiate the project; the Government has right to allow closed and direct negotiations with only one partner, skipping the public tendering and evaluation procedure.

The export season of 2018 ended with total export of 588.3GWh (-9.9% y/y). The decrease in 7M exports is explained by: 1) last year's high base due to unexpected surplus in hydro generation, 2) disruption of export caused by Enguri's emergency closure in May-2018, 3) low prices on Turkish market, incentivizing companies with TDAs (e.g. Georgian Urban Energy) to sign additional agreements with the GoG and limit export to only May-July period in favor of increased local supply.

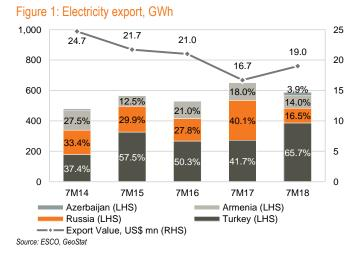
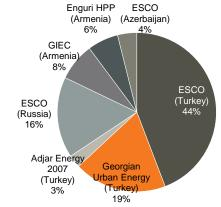


Figure 2: Electricity exporters and export directions, 7M18



Source: ESCO

Georgia | Energy Monthly Bulletin September 12, 2018

Eva Bochorishvili

Head of Research evabochorishvili@gt.ge +995 322 401 111 ext.8036

Mariam Chakhvashvili

Analyst mchakhvashvili@gt.ge +995 322 401 111 ext.7897



ESCO was the main exporter in 2018 (64.6% of total exports), selling electricity to Russia and Azerbaijan, also exporting to Turkey in exchange of already occurred or planned imports from Turkey. Other exporters in 2018 were Georgian Urban Energy (to Turkey), GIEC (to Armenia), Enguri HPP (to Armenia) and Adjar Energy 2007 (to Turkey).

Although the volume of exported electricity was down, its total value increased by 13.8% y/y to US\$ 19.0mn, as Russia's share (which pays low price vs other markets) in total exports decreased y/y. The electricity trade deficit stood at US\$ 11.8mn in 7M18 and was down 40.8% y/y as growth in exports partly absorbed imports.

Electricity Consumption, Exports, Generation and Imports - July 2018

Domestic electricity consumption increased 10.8% y/y in July 2018 and 8.8% y/y in 7M18. The eligible consumers and distribution licensees drove this growth.

Eligible consumers' increased their consumption by 33.6% y/y, accounting for 16.7% of total domestic consumption. This growth can be explained by addition of 3 new companies (GFDC Georgia, Geo Servers and Kutaisi Investments) to the group of eligible consumers. This was in line with legal changes effective since May 2018 as their average monthly consumption of electricity was above 15MWh.

Consumption by **distribution licensees** was up by 7.8% y/y in July 2018, as consumption of new commercial subscribers fully compensated the reduced consumption caused by reallocation of 3 above mentioned large companies into different category.

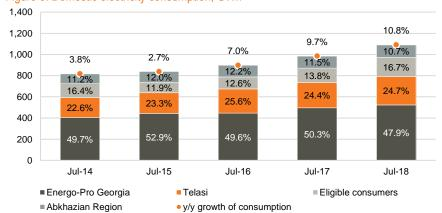


Figure 3: Domestic electricity consumption, GWh

Georgia | Energy Monthly Bulletin September 12, 2018

Table 1	<u>1 · г</u>)emand	growth	break	down	Jul-18
Table			GIOWUI	DICUN		

Consumer	Growth rate, y/y	Share in consumptior			
Domestic consumption	+10.8%	100.0%			
Abkhazian region	+2.8%	10.7%			
Eligible consumers	+33.6%	16.7%			
Distribution	+7.8%	72.7%			
Energo-Pro Georgia	+5.5%	47.9%			
Telasi	+12.5%	24.7%			
Source: ESCO	12.070	24.170			

Source: ESCO

Note: Kakheti Energy Distribution was purchased by Energo-Pro Georgia in August, 2017

Electricity exports were down 40.5% y/y and accounted for 10.4% of electricity supplied to the grid in July 2018. A 52.2% out of 132.0MWh total exports were directed to Turkey (-40.5% y/y), while the rest was exported to Russia (33.3% of total exports), Armenia (7.6% of total exports) and Azerbaijan (6.9% of total exports) in July 2018. A 70% of total exports were conducted by ESCO and were directed to Russia, Azerbaijan and Turkey. The private companies, exporting in Jul-18 were GIEC (to Armenia) and Georgian Urban Energy (to Turkey).



The demand was satisfied by hydro generation in July 2018

Hydro Generation increased slightly (+1.5% y/y) and reached 1.3TWh, supported by good hydrological conditions and commissioning of new HPPs. Meanwhile, the maintenance works on some regulated HPPs dragged the supply.

Enguri/Vardnili generation (+11.2% y/y) satisfied 65.9% of electricity demand in July 2018. In 7M18 generation of Enguri/Vardnili increased 24.8% y/y and reached its record high generation since 2010 (3.2TWh).

Thermal generation and imports accounted for 0.7% of total electricity supply, used only for system's balancing and stability purposes.

The guaranteed capacity fee was down 9.6% y/y to USc 0.38/kWh in July 2018. The GC fee is relatively low in summer months due to planned maintenance works on most of the TPPs. In July 2018, the TPPs under maintenance were Mtkvari Energy, Block 4 of Tbilsresi and Gardabani CCGT.

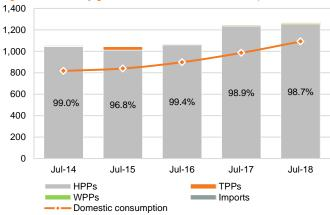
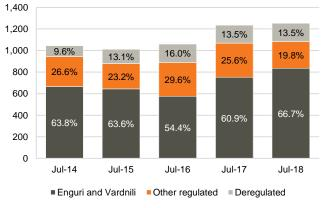


Figure 4: Electricity generation and domestic consumption, GWh

Georgia | Energy Monthly Bulletin September 12, 2018

Supply source	Growth rate, y/y	Share in supply
Total Supply	+1.7%	100.0%
Imports	+1.6%	0.1%
Domestic generation	+1.7%	99.9%
TPPs	+30.9%	0.6%
WPPs	+9.9%	0.6%
HPPs	+1.5%	98.7%
Enguri and Vardnili	+11.2%	65.9%
Other regulated HPPs	-21.7%	19.5%
Deregulated HPPs	+1.7%	13.3%

Figure 5: Hydro generation, GWh



Source: ESCO



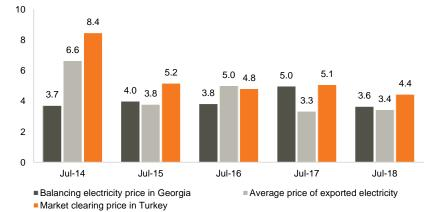
Electricity Prices in Georgia and Turkey - July 2018

Wholesale market prices in Georgia decreased 26.7% y/y to USc 3.6/kWh in July 2018. Only 5.4% of total electricity supplied to the grid in July 2018 was traded through the market operator ESCO, with the rest traded through bilateral contracts.

Average price of Georgia's electricity exports was up 3.1% y/y to USc 3.4/kWh in July 2018.

Turkish electricity prices were up 16.7% y/y in TRY terms, but due to Lira depreciation were down 12.5% y/y in US\$ terms to USc 4.4/kWh.

Figure 6: Electricity prices in Georgia and Turkey, USc/kWh



Source: ESCO, GeoStat, EPIAS Note: Imports in July are insignificant.



Georgia | Energy Monthly Bulletin September 12, 2018

Table 3: Electricity Balance (GWh)

	Aug-17	Sep-17	Oct-17	Nov-17	Dec-17	2017	Jan-18	Feb-18	Mar-18	Apr-18	May-18	Jun-18	Jul-18	7M18
Domestic consumption, total	1,037	918	947	1,032	1,163	11,856	1,168	1,059	1,114	979	961	980	1,091	7,352
% change y/y	14%	16%	7%	7%	0%	7.7%	8%	5%	9%	5%	12%	13%	11%	8.8%
Of which:														
- Abkhazian Region	119	101	136	194	241	2,002	247	216	207	149	100	101	116	1,138
% change y/y	2%	-8%	-4%	-1%	-5%	3.9%	-2%	-7%	1%	-13%	-24%	0%	3%	-5.9%
- Eligible consumers	138	122	121	107	102	1,427	108	104	115	109	180	176	182	974
% change y/y	66%	91%	62%	32%	-17%	18.1%	1%	-8%	-11%	-14%	90%	35%	34%	16.2%
- Distribution Companies	780	695	690	732	819	8,427	812	738	792	721	680	702	793	5,239
% change y/y	10%	13%	4%	6%	4%	7.1%	12%	11%	16%	14%	8%	10%	8%	11.2%
Of which:														
- Energo-Pro Georgia	519	456	457	481	528	5,493	521	476	521	485	466	476	523	3,468
% change y/y	11%	13%	5%	10%	8%	8.1%	17%	16%	19%	16%	11%	12%	5%	13.6%
-Telasi	261	239	233	251	292	2,935	291	262	271	237	215	226	270	1,771
% change y/y	9%	12%	1%	-1%	-2%	5.2%	4%	2%	10%	9%	3%	7%	13%	6.7%
Domestic Generation, total	1,035	821	828	968	1,080	11,531	1,014	934	997	1,064	1,161	1,208	1,268	7,646
% change y/y	8%	3%	-9%	-3%	-9%	-0.4%	6%	15%	35%	30%	6%	6%	2%	12.4%
Of which:														
- HPPs	944	706	583	658	682	9,211	676	594	775	1,019	1,079	1,200	1,253	6,596
% change y/y	6%	10%	-11%	2%	0%	-1.3%	20%	64%	42%	41%	0%	6%	2%	17.0%
- TPPs	83	107	239	304	393	2,233	331	334	215	35	76	3	7	1,002
% change y/y	31%	-32%	-6%	-14%	-21%	-0.1%	-14%	-24%	14%	-59%	NM	171%	31%	-9.5%
- WPPs	8	7	7	5	6	88	7	6	7	9	5	5	8	48
% change y/y	N/A	N/A	N/A	178%	-19%	NM	10%	7%	-21%	0%	-34%	-41%	10%	-11.9%
	70	400	457	440	405	4 407	202	400	404	4.4	44	<u> </u>	4	500
Imports	73	133 449%	157	110	135	1,497	202 13%	168 -33%	161 -48%	11	44	6 NM	1	593
% change y/y	597%	,.	832%	766%	302%	212.6%				-92%	NM		2%	-33.3%
Exports	32	0	0	1	0	686	-	-	-	62	200	195	132	588
% change y/y	16%	N/A	N/A	N/A	N/A	22.7%	N/A	N/A	N/A	N/A	0%	-15%	-40%	-10%
Net Export/Import	(41)	(133)	(157)	(109)	(135)	(811)	(202)	(168)	(161)	51	156	188	131	(5)
Transit	93	32	15	23	53	254	-	13	•	•	-	-	-	13
% change y/y	-33%	-69%	-89%	-83%	-61%	-70.1%	N/A	-18%	N/A	N/A	N/A	N/A	N/A	-65.5%

Source: ESCO Note: Energo-pro Georgia includes consumption of Kakheti Energy Distribution before Aug-17



Disclaimer

This document is strictly confidential and has been prepared by JSC Galt & Taggart ("Galt & Taggart"), a member of Bank of Georgia group plc ('Group") solely for informational purposes and independently of the respective companies mentioned herein. This document does not constitute or form part of, and should not be construed as, an offer or solicitation or invitation of an offer to buy, sell or subscribe for any securities or assets and nothing contained herein shall form the basis of any contract or commitment whatsoever or shall be considered as a recommendation to take any such actions.

Galt & Taggart is authorized to perform professional activities on the Georgian market. The distribution of this document in certain jurisdictions July be restricted by law. Persons into whose possession this document comes are required by Galt & Taggart to inform themselves about and to observe any and all restrictions applicable to them. This document is not directed to, or intended for distribution, directly or indirectly, to, or use by, any person or entity that is a citizen or resident located in any locality, state, country or other jurisdiction where such distribution, publication, availability or use would be contrary to law or regulation or which would require any registration or licensing within such jurisdiction.

Investments (or any short-term transactions) in emerging markets involve significant risk and volatility and July not be suitable for everyone. The recipients of this document must make their own investment decisions as they believe appropriate based on their specific objectives and financial situation. When doing so, such recipients should be sure to make their own assessment of the risks inherent in emerging market investments, including potential political and economic instability, other political risks including without limitation changes to laws and tariffs, and nationalization of assets, and currency exchange risk.

No representation, warranty or undertaking, express or implied, is or will be made by Galt & Taggart or any other member of the Group or their respective directors, employees, affiliates, advisers or agents or any other person as to, and no reliance should be placed on, the fairness, accuracy, completeness or correctness of this document and the information contained herein (and whether any information has been omitted from this document) and no reliance should be placed on it. This document should not be considered as a complete description of the markets, industries and/or companies referred to herein. Nothing contained in this document is, is to be construed as, or shall be relied on as legal, investment, business or tax advice, whether relating to the past or the future, by Galt & Taggart any other member of the Group or any of their respective directors, employees, affiliates, advisers or agents in any respect. Recipients are required to make their own independent investigation and appraisal of the matters discussed herein. Any investment decision should be made at the investor's sole discretion. To the extent permitted by law, Galt & Taggart, any other member of the Group and their respective directors, employees, affiliates, advisers and agents disclaim all liability whatsoever (in negligence or otherwise) for any loss or damages however arising, directly or indirectly, from any use of this document or its contents or otherwise arising in connection with this document, or for any act, or failure to act, by any party, on the basis of this document.

The information in this document is subject to verification, completion and change without notice and Galt & Taggart is not under any obligation to update or keep current the information contained herein. The delivery of this document shall not, under any circumstances, create any implication that there has been no change in the information since the date hereof or the date upon which this document has been most recently updated, or that the information contained in this document is correct as at any time subsequent to the date on which it is supplied or, if different, the date indicated in the document containing the same. No representation or warranty, expressed or implied, is made by Galt & Taggart or any other member of the Group, or any of their respective directors, employees, adfiliates, advisers or agents with respect to the accuracy or completeness of such information.

The information provided and opinions expressed in this document are based on the information available as of the issue date and are solely those of Galt & Taggart as part of its internal research coverage. Opinions, forecasts and estimates contained herein are based on information obtained from third party sources believed to be reliable and in good faith, and July change without notice. Third party publications, studies and surveys generally state that the data contained therein have been obtained from sources believed to be reliable, but that there is no guarantee of the accuracy or completeness of such data. Accordingly, undue reliance should not be placed on any such data contained in this document. Neither Galt & Taggart, any other member of the Group, nor their respective directors, employees, affiliates, advisors or agents make any representation or warranty, express or implied, of this document's usefulness in predicting the future performance, or in estimating the current or future value, of any security or asset.

Galt & Taggart does, and seeks to do, and any other member of the Group July or seek to do business with companies covered in its research. As a result, investors should be aware of a potential conflict of interest that July affect the objectivity of the information contained in this document.

This document is confidential to clients of Galt & Taggart. Unauthorized copying, distribution, publication or retransmission of all or any part of this document by any medium or in any form for any purpose is strictly prohibited.

The recipients of this document are responsible for protecting against viruses and other destructive items. Receipt of the electronic transmission is at risk of the recipient and it is his/her responsibility to take precautions to ensure that it is free from viruses and other items of a destructive nature.

Address: 79 D. Agmashenebeli Avenue, Tbilisi 0102, Georgia Tel: + (995) 32 2401 111 Email: research@gt.ge

Head of Research

Eva Bochorishvili | evabochorishvili@gt.ge

Economist

Lasha Kavtaradze | lashakavtaradze@gt.ge

Head of Analytics Unit Giorgi Iremashvili | giremashvili@gt.ge

Analyst Mariam Chakhvashvili | mchakhvashvili@gt.ge

Senior Analyst Bachana Shengelia | bshengelia@gt.ge

Analyst Ana Nachkebia | ananachkebia@gt.ge

Analyst

Kakhaber Samkurashvili | ksamkurashvili@gt.ge

Analyst

loseb Kumsishvili | ikumsishvili@gt.ge