

Georgian Railway – 9M20 update

Challenging Quarter for GR

Railway cargo transportation came under significant pressure in 3Q20, while overall transportation volumes going through Georgia remained on the positive trend. Freight transportation, which is the largest revenue stream for the company, dropped by c. 17% y/y in 3Q20, driven by lower transportation volumes (-7.0% y/y) as well as lower revenues generated per km. Other related segments also declined, while passenger traffic operations remained limited despite opening of the economy in the summer months. GR generated US\$ 118.9mn in revenue (-9.3% y/y) and US\$ 54.2mn in adjusted EBITDA in 9M20. Weaker GEL on the one hand and deteriorated profitability on the other were the main reasons behind high leverage, with net debt to EBITDA standing at 6.27x, significantly higher than Eurobond covenant. The company is actively working with IFIs and international investment banks to secure financing for the upcoming Eurobond maturity.

A total of 31mn tonnes of cargo was transported throughout Georgia during 9M20, which is 1.3% higher y/y. The growth was equally driven by increased transportation by rail and road, while air transportation was insignificant. Notably, road transportation volumes have shown resilience throughout 9M20, while rail transportation came under pressure in 3Q20, discussed below.

Georgian Railway generated US\$ 118.9mn in revenue in 9M20, down 9.3% y/y. Notably, the pace of decline of the top line accelerated in 3Q20. After declining by 15.2% y/y in 2Q20, the top line dropped by 16.8% y/y in 3Q20. Unlike 2Q20 when freight transportation segment performed relatively well (slight decline), GR's largest revenue category came under significant pressure during 3Q, down 16.8% y/y to US\$ 22.6mn.

Other associated revenue categories – logistic service and freight car rental – also recorded losses in 3Q20. Logistic service revenue dropped by 37.4% y/y to US\$ 3.4mn (after increasing by 6.2% y/y in 2Q20) in 3Q20, while freight car rental revenue dropped by 25.7% y/y to US\$ 1.4mn in the same period (-63.3% y/y in 2Q).

Despite some revival in mobility throughout Georgia during summer months, passenger transportation by rail dropped in 3Q20. Passenger transportation resumed operations from June 15 (after government lockdown restrictions ended), nevertheless passenger revenue dropped by 65.6% y/y to GEL 5.1mn in 3Q20. Overall, revenue from passenger transportation dropped by 63.1% y/y in 9M20.

Lower revenue resulted in lower profitability for the company. On an operational level, 3Q20 adjusted EBITDA came in at US\$ 17.4mn, down 28.3% y/y. Adjusted EBITDA margin also squeezed, down to 45.4% vs. 52.8% in 3Q19. Overall, 9M20 adjusted EBITDA stood at US\$ 54.2mn, translating into an EBITDA margin of 45.6%.

Net-debt-to-EBITDA remains elevated, significantly higher than the Eurobond covenant. Net-debt-to-EBITDA, calculated for last 12 months, stood at 6.27x as of September, 2020. Deteriorated operating performance on the one hand and weaker GEL on the other, were the main reasons behind high leverage.

In November 2020, Fitch affirmed GR's Long-Term rating at 'BB-' with Negative Outlook. Ties with the state and financial implications of default were assessed strong, resulting in one-notch differential between the ratings of Government and GR.

Eva Bochorishvili - Head of Research evabochorishvili@gt.ge +995 32 2401 111 ext. 8036

Ana Nachkebia - Senior Analyst | ananachkebia@gt.ge | +995 32 2401 111 ext. 8137

Fixed Income Research | Georgia Georgian Railway December 24, 2020

Figure 1: Georgian Eurobond universe

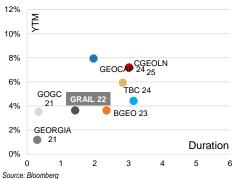
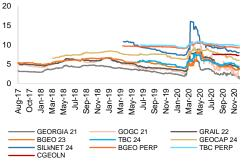


Figure 2: Georgian Eurobond universe



Source: Bloomberg, as of 18 December 2020

Table 1: Key financials (US\$ '000) and margins

Not dobt to EDITOA	6.024	6 27	
Equity	167,497	132,898	-20.7%
Liabilities	657,033	646,818	-1.6%
Assets	824,530	779,715	-5.4%
Net profit margin	-17.5%	-32.4%	n/a
Net income	-23,002	-38,521	n/a
Adjusted EBITDA margin	46.1%	45.6%	-111bps
Adjusted EBITDA	60,435	54,200	-10.3%
EBITDA margin	48.5%	47.4%	-215bps
EBITDA	63,591	56,430	-11.3%
Revenue	131,161	118,949	-9.3%
	9M19	9M20	Change, y/y

Note: Debt to EBITDA is calculated on last 12 months basis

Georgian Railway credit ratings



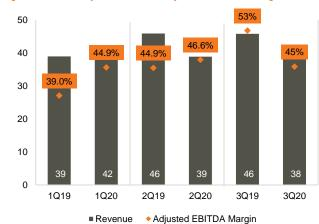








Figure 4: Quarterly revenue and adjusted EBITDA margin, US\$



Source: Georgian Railway, Galt & Taggart Research

Source: Georgian Railway, Galt & Taggart Research

Freight transportation, the largest revenue category for the company, contributing to c. 64.0% of GR's 9M20 revenue, was down 7% y/y in 9M20. Sharp drop (-16.8% y/y) in 3Q20 revenue was the main reason behind the overall decline of the segment, as drop in 1H20 was marginal, just 2% y/y.

In 1H20, transportation volumes by rail have remained steady, while slight declines in revenue were associated to the lower tariffs applied. After growing by 10.1% y/y in 1Q20 and 5.1% y/y in 2Q20, freight cargo transported by GR dropped 7.3% y/y in 3Q20.

Transit freight, accounting for more than half of GR freight, was the hardest hit category during 3Q20. After growing by a significant 20% y/y in 1H20, transit cargo transported by GR dropped in 3Q20 by 12.7% y/y to 1.1mn tonnes. Exported and imported cargo volumes also declined in 3Q20, related to COVID-19 recession.

Figure 5: Freight transportation in Georgia by rail and direction mix, '000 tons



Due to GEL's 6.6% depreciation against dollar during 9M20, GR recognized large FX loss (US\$ 61.9mn), which dragged the company's bottom line to a negative US\$ 38.5mn in 9M20.



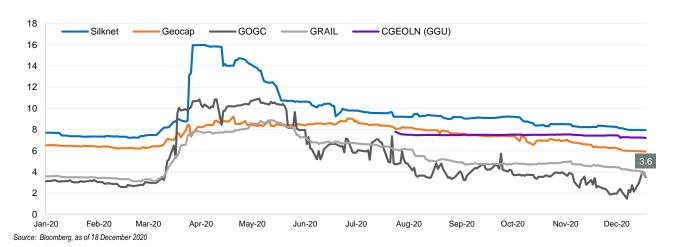
After a 2-month war between Azerbaijan and Armenia over Nagorno-Karabakh region, a ceasefire agreement was signed on 10 November, 2020. The agreement confirmed territorial gains of Azerbaijan, opening direct land link with Turkey. Soon after the agreement, Turkish Government announced plans to build a railway connecting to Azerbaijan directly. This decision may shift transportation routes in the region in long term, which could negatively affect GR. However, at this stage we do not assume cargo flows to shift from Georgian corridor in the future, considering the difficult landscape of this potential new route and uncertainties related to security.

Eurobond performance

With improved investor sentiments, boosted by vaccine news, the interest towards Emerging Markets, including regional fixed income universe has increased in 2H20. For the past couple of months, yields on Georgian Eurobonds have been on the downward trajectory, dropping to pre-pandemic levels. Yield on GRAIL 22 dropped to 3.6% by 18 December, the level last seen in early March. Notably, the spread between the sovereign GEORGIA 21 and GRAIL 22 has narrowed to 193bps. As GOGC 21 – another quasi-government entity – is facing maturity in 1Q21, the only remaining government related entity with outstanding Eurobonds will be GR.

GR continues active work with IFIs and international investment banks to secure financing for its upcoming Eurobond maturity. No major agreements have been reached yet.

Figure 6: Yields on Georgian Eurobonds dropped to pre-pandemic levels in 3Q20





Disclaimer

This document is the property of and has been prepared by JSC Galt & Taggart ("Galt & Taggart"), a member of JSC Bank of Georgia group ('Group") solely for informational purposes and independently of the respective companies mentioned herein. This document does not constitute or form part of, and should not be construed as, an offer or solicitation or invitation of an offer to buy, sell or subscribe for any securities or assets and nothing contained herein shall form the basis of any contract or commitment whatsoever or shall be considered as a recommendation to take any such actions.

Galt & Taggart is authorized to perform professional activities on the Georgian market. The distribution of this document in certain jurisdictions may be restricted by law. Persons into whose possession this document comes are required by Galt & Taggart to inform themselves about and to observe any and all restrictions applicable to them. This document is not directed to, or intended for distribution, directly or indirectly, to, or use by, any person or entity that is a citizen or resident located in any locality, state, country or other jurisdiction where such distribution, publication, availability or use would be contrary to law or regulation or which would require any registration or licensing within such jurisdiction.

Investments (or any short-term transactions) in emerging markets involve significant risk and volatility and may not be suitable for everyone. The recipients of this document must make their own investment decisions as they believe appropriate based on their specific objectives and financial situation. When doing so, such recipients should be sure to make their own assessment of the risks inherent in emerging market investments, including potential political and economic instability, other political risks including without limitation changes to laws and tariffs, and nationalization of assets, and currency exchange risk.

No representation, warranty or undertaking, express or implied, is or will be made by Galt & Taggart or any other member of the Group or their respective directors, employees, affiliates, advisers or agents or any other person as to, and no reliance should be placed on, the fairness, accuracy, completeness or correctness of this document and the information contained herein (and whether any information has been omitted from this document) and no reliance should be placed on it. This document should not be considered as a complete description of the markets, industries and/or companies referred to herein. Nothing contained in this document is, is to be construed as, or shall be relied on as legal, investment, business or tax advice, whether relating to the past or the future, by Galt & Taggart any other member of the Group or any of their respective directors, employees, affiliates, advisers or agents in any respect. Recipients are required to make their own independent investigation and appraisal of the matters discussed herein. Any investment decision should be made at the investor's sole discretion. To the extent permitted by law, Galt & Taggart, any other member of the Group and their respective directors, employees, affiliates, advisers and agents disclaim all liability whatsoever (in negligence or otherwise) for any loss or damages however arising, directly or indirectly, from any use of this document or its contents or otherwise arising in connection with this document, or for any act, or failure to act, by any party, on the basis of this document.

The information in this document is subject to verification, completion and change without notice and Galt & Taggart is not under any obligation to update or keep current the information contained herein. The delivery of this document shall not, under any circumstances, create any implication that there has been no change in the information since the date hereof or the date upon which this document has been most recently updated, or that the information contained in this document is correct as at any time subsequent to the date on which it is supplied or, if different, the date indicated in the document containing the same. No representation or warranty, expressed or implied, is made by Galt & Taggart or any other member of the Group, or any of their respective directors, employees, affiliates, advisers or agents with respect to the accuracy or completeness of such information.

The information provided and opinions expressed in this document are based on the information available as of the issue date and are solely those of Galt & Taggart as part of its internal research coverage. Opinions, forecasts and estimates contained herein are based on information obtained from third party sources believed to be reliable and in good faith, and may change without notice. Third party publications, studies and surveys generally state that the data contained therein have been obtained from sources believed to be reliable, but that there is no guarantee of the accuracy or completeness of such data. Accordingly, undue reliance should not be placed on any such data contained in this document. Neither Galt & Taggart, any other member of the Group, nor their respective directors, employees, affiliates, advisors or agents make any representation or warranty, express or implied, of this document's usefulness in predicting the future performance, or in estimating the current or future value, of any security or asset.

Galt & Taggart does, and seeks to do, and any other member of the Group may or seek to do business with companies covered in its research. As a result, investors should be aware of a potential conflict of interest that may affect the objectivity of the information contained in this document.

Unauthorized copying, distribution, publication or retransmission of all or any part of this document by any medium or in any form for any purpose is strictly prohibited.

The recipients of this document are responsible for protecting against viruses and other destructive items. Receipt of the electronic transmission is at risk of the recipient and it is his/her responsibility to take precautions to ensure that it is free from viruses and other items of a destructive nature.

Head of Research

Eva Bochorishvili | evabochorishvili@gt.ge

Head of Macroeconomic Analysis and Forecasting

Lasha Kavtaradze | lashakavtaradze@gt.ge

Head of Analytics

Giorgi Iremashvili | giremashvili@gt.ge

Head of Sector Research

Bachana Shengelia | bshengelia@gt.ge

Senior Analyst

Mariam Chakhvashvili | mchakhvashvili@gt.ge

Senior Analyst

Ana Nachkebia | ananachkebia@gt.ge

Senior Analyst

Kakhaber Samkurashvili | ksamkurashvili@gt.ge

Analyst

Tatia Mamrikishvili | tmamrikishvili@gt.ge

Analyst

Nino Peranidze | ninoperanidze@gt.ge

Analyst

Nika Megutnishvili | nmegutnishvili@gt.ge

Address: 79 D. Aghmashenebeli Avenue, Tbilisi 0102, Georgia

Tel: + (995) 32 2401 111 **Email**: research@gt.ge