

## **Weekly Market Watch**

Weekly Market Watch | Georgia December 28, 2020

### **Economy**

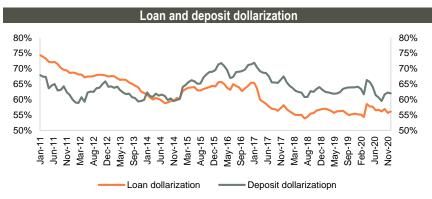
#### NPLs at 2.2% in November 2020

In November 2020, the banking sector loan portfolio increased by 10.0% y/y and 0.7% m/m (exc. FX effect). In unadjusted terms, loan portfolio was up 19.1% y/y and 2.8% m/m, amounting to GEL 37.4bn (US\$ 11.3bn). By currency, the GEL-denominated loans rose by 16.8% y/y (+2.0ppts m/m), and foreign currency loans increased by 4.6% y/y (exc. FX effect). By sector, corporate lending increased by 9.6% y/y and 0.9% m/m, while retail loan growth was 10.3% y/y (exc. FX effect). In November 2020, loan dollarization stood at 56.1% (+0.66ppts y/y and +0.38ppts m/m) and NPLs stood at 2.2% (-0.37ppts y/y and -0.17ppts m/m).

Bank deposits increased by 18.6% y/y and 2.1% m/m (exc. FX effect) to GEL 33.6bn (US\$ 10.1bn) in November 2020. Both, GEL and FX deposit growth accelerated in November and deposit dollarization reached 62.0% (-1.98ppts y/y and -0.28ppts m/m).

#### Producer price index up 10.0% y/y in November 2020

Annual PPI for industrial goods was up 10.0% in November 2020 from 8.0% in previous month, according to Geostat. Price changes in manufacturing (+9.4% y/y) and mining (+24.1% y/y) contributed the most to the overall index change.



Source: NBG

Key mac	ro indica	ators	
	2017	2018	2019
GDP (% change)	4.8%	4.8%	5.0%
GDP per capita (ppp)	13,596	14,584	15,634
GDP per capita (US\$)	4,359	4,722	4,696
Population (mn)	3.7	3.7	3.7
Inflation (eop)	6.7%	1.5%	7.0%
Gross reserves (US\$ bn)	3.0	3.3	3.5
CAD (% of GDP)	8.1%	6.8%	5.5%
Fiscal deficit (% of GDP)	2.7%	2.3%	2.1%
Total public debt (% of GDP)	39.4%	38.9%	40.4%

Source: Official data, Galt & Taggart

#### Real GDP growth, % 8% 8% 4% 4% 0% 0% -4% -4% -8% -8% -12% -12% -16% -16%

Source: Geostat

#### International ranking, 2019-20

Ease of Doing Business # 7 (Top 10)
Economic Freedom Index # 12 (mostly free)
Global Competitiveness Index # 74

Source: World Bank, Heritage Foundaition and World Economic Forum

Stable

Affirmed

Aug-2020

# STANDARD MOODY'S INVESTORS SERVICE BB Ba2 BB BB

Negative

Affirmed

Aug-2020

Georgia sovereign credit ratings

Source: Rating agencies

Stable

Affirmed

Aug-2020



### Money market

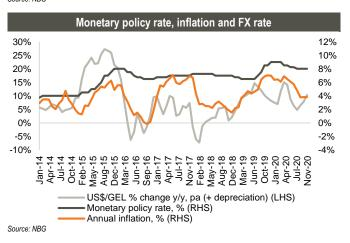
**Ministry of Finance Benchmark Bonds:** 5-year GEL 80.0mn (US\$ 24.5mn) Benchmark Bonds were sold at the auction held at NBG on December 22, 2020. Total demand was c.2.0x higher and the weighted average yield was fixed at 8.197%, down by 0.068ppts from previous auction held in November, 2020.

	1-DIIIS / 1-Notes in 2020									
Maturity	YTD placements, GEL mn	Remaining placements, GEL mn	Outstanding amount, GEL mn*							
6-month	350	0	180							
1-year	660	0	680							
2-year	840	0	1,390							
5-year	960	0	2,088							
10-year	150	0	1,237							
Total Source: MoE	2,960	0	5,575							

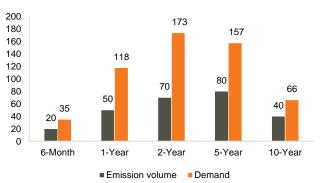
Source: MoF Note: \* As of 31 October 2020

#### T-bills / T-notes, yield curve 6-Month 1-Year 2-Year 5-Year 10-Year 12% 10% 8.7% 8.4% 8.1% 8.1% 8.1% 8% 6% 4% Dec-2018 —•— Dec-2019 Dec-2020

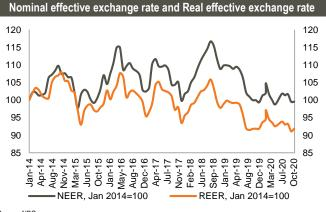
Source: NBG



### Emission volume vs. demand on latest T-bilOls / T-notes auctions, GEL mn



Source: NBG



Source: NBG

Note: Index growth means appreciation of exchange rate, decline means depreciation of exchange rate

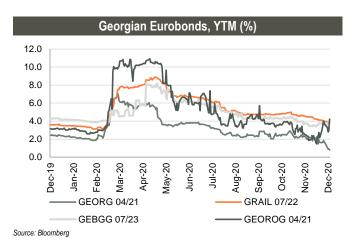


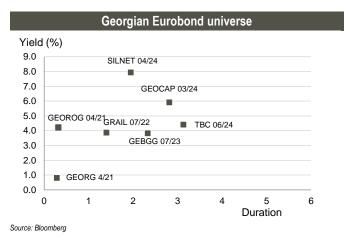
### Fixed income

**Corporate Eurobonds:** Bank of Georgia Group Eurobonds (GEBGG) closed at 3.83% yield, trading at 105.28 (-0.44% w/w). Georgia Capital Eurobonds (GEOCAP) were trading at 100.58 (+0.01% w/w), yielding 5.92%.

GOGC Eurobonds (GEOROG) were trading at 100.80 (-0.20% w/w), yielding 4.21%. Georgian Railway Eurobonds (GRAIL) traded at a premium at 105.72 (+0.08% w/w), yielding 3.87%.

**Georgian Sovereign Eurobonds** (GEORG) closed at 101.73 (+0.12% w/w) at 0.81% yield to maturity.





Georgian bonds performance									
			Georgia	n Eurobonds p	erformance				
Issuer	Currency	Amount, mn	Coupon	Maturity date	Ratings (Fitch/S&P/Moody/ Scope)	Mid price	Mid yield, %	Z-spread, bps	
Georgia	US\$	500	6.875%	Apr-21	BB/BB/Ba2	101.73	0.81	56.36	
GRAIL 07/22	US\$	500	7.750%	Jul-22	BB-/B+/-	105.72	3.87	367.23	
GEOROG 04/21	US\$	250	6.750%	Apr-21	BB/BB-/-	100.80	4.21	398.94	
GEBGG 07/23	US\$	350	6.000%	Jul-23	BB-/-/Ba2	105.28	3.83	359.71	
GEBGG 11 1/8 PERP	US\$	100	11.125%	n/a	B-/-/-	105.49	9.19	896.91	
GEOCAP 03/24	US\$	300	6.125%	Mar-24	-/B/B2	100.58	5.92	565.65	
SILKNET 04/24	US\$	200	11.000%	Apr-24	B/-/B1	108.62	7.94	766.62	
TBC 06/24	US\$	300	5.750%	Jun-24	BB-/-/Ba2	104.27	4.41	412.22	
TBC PERP	US\$	125	10.775%	n/a	B-/-/-	101.99	9.73	981.01	
GGU 07/25	US\$	250	7.750%	Jul-25	B+/B/-/-	102.07	7.21	678.79	
			Georgia	n local bonds p	performance				
GWP 12/21	GEL	30	12.50%	Dec-21	BB-/-/-	n/a	n/a	n/a	
M2CA 12/21	US\$	30	7.50%	Dec-21	-/-/-	100.49	7.00	n/a	
M2RE 10/22	US\$	35	7.50%	Oct-22	-/-/-	100.82	7.00	n/a	
GLC 06/21	US\$	5	6.50%	Jun-21	-/-/-	n/a	n/a	n/a	
GLC 08/21	US\$	10	7.50%	Aug-21	-/-/-	99.99	7.50	n/a	
GLC 08/22	US\$	10	7.50%	Aug-22	-/-/-	n/a	n/a	n/a	
CRYSTAL 02/21	GEL	15	13.00%	Feb-21	B/-/-/-	100.00	12.00	n/a	
Nikora Trade 08/21	GEL	25	9.00%	Aug-21	-/-/-/B+	n/a	n/a	n/a	
SILKNET 04/24	GEL	34	12.50%	Apr-24	B+/-/B1/-	n/a	n/a	n/a	
Geo. Beer Company	GEL	25	13.00%	Dec-23	-/-/-/BB-	n/a	n/a	n/a	
Lisi Lake Development	US\$	12	8.00%	Dec-21	-/-/-/B+	n/a	n/a	n/a	
Tegeta 04/22	GEL	30	10.75%	Apr-22	-/-/-/BB-	n/a	n/a	n/a	
Swiss Capital 09/21	GEL	10	13.25%	Sep-21	B-/-/-	100.00	14.25	n/a	
EVEX 11/24	GEL	50	12.10%	Nov-24	-/-/-/BB	n/a	n/a	n/a	

Source: Bloomberg



# Fixed income, continued

	Eastern European sovereign 10-year bonds performance										
Issuer	Currency	Amount, mn	Coupon	Maturity date	Ratings (Fitch/S&P/Moody)	Mid price	Mid yield, %	Z-spread, bps			
Georgia	US\$	500	6.875%	Apr-21	BB/BB/Ba2	101.73	0.81	56.36			
Azerbaijan	US\$	174	2.820%	Sep-21	BB+/-/Ba2	101.03	1.28	108.01			
Belarus	US\$	800	6.875%	Feb-23	B/B/B3	104.77	4.53	432.22			
Kazakhstan	US\$	1,500	3.875%	Oct-24	BBB/BBB-/Baa3	111.27	0.85	53.21			
Russia	US\$	3,000	4.875%	Sep-23	BBB/BBB-/Baa3	109.94	1.15	90.93			
Turkey	US\$	2,000	5.625%	Mar-21	BB-/-/B2	100.89	2.06	180.94			
Ukraine	US\$	1,409	7.750%	Sep-21	B/B/B3	103.72	2.13	192.99			

Source: Bloomberg

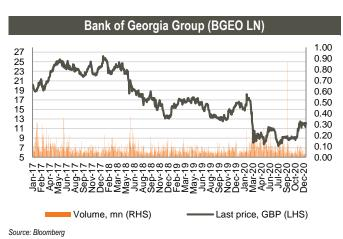


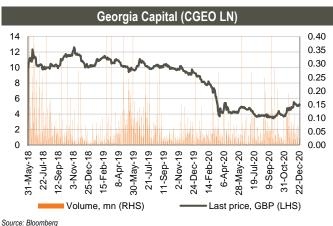
# Equities

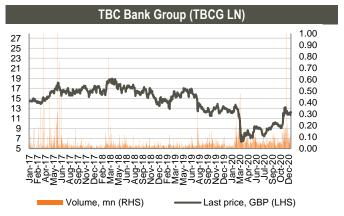
**Bank of Georgia Group** (BGEO LN) shares closed at GBP 12.10/share (-0.33% w/w and -3.20% m/m). More than 65k shares traded in the range of GBP 11.16 - 12.26/share. Average daily traded volume was 40k in the last 4 weeks. The volume of BGEO shares traded was at 0.13% of its capitalization.

**Georgia Capital** (CGEO LN) shares closed at GBP 5.13/share (+1.58% w/w and +10.68% m/m). More than 124k shares traded in the range of GBP 5.00 - 5.25/share. Average daily traded volume was 43k in the last 4 weeks. The volume of CGEO shares traded was at 0.34% of its capitalization.

**TBC Bank Group** (TBCG LN) closed the week at GBP 12.24/share (+0.99% w/w and -7.69% m/m). More than 223k shares changed hands in the range of GBP 11.34 - 12.36/share. Average daily traded volume was 148k in the last 4 weeks. The volume of TBCG shares traded was at 0.41% of its capitalization.









# Equities, continued

				Easte	rn Europe	an banks	;				
								Р	/E	P	/B
	Ticker	Currency	Share price	Mcap, mn	6M chg	y/y chg	YTD chg	2020F	2021F	2020F	2021F
Bank of Georgia	BGEO	GBP	12.10	595	14.2%	-25.6%	-25.5%	8.66x	5.10x	1.00x	0.84x
TBC	TBC	GBP	12.24	673	36.0%	<b>-</b> 5.1%	-5.8%	6.41x	5.83x	1.00x	0.87x
Halyk Bank	HSBK	US\$	11.50	3,379	-13.2%	-13.2%	-13.9%	4.79x	4.36x	0.93x	0.87x
VTB Bank	VTBR	US\$	0.98	6,360	1.7%	-33.2%	-32.9%	7.19x	3.19x	0.33x	0.31x
Akbank	AKBNK	TRY	6.55	34,060	9.9%	-20.2%	-19.2%	5.72x	4.29x	0.56x	0.49x
Garanti	GARAN	TRY	9.94	41,748	21.4%	-9.6%	-10.8%	5.96x	4.25x	0.64x	0.54x
Isbank	ISCTR	TRY	6.68	30,060	25.1%	6.7%	4.2%	4.49x	3.35x	0.45x	0.40x
PKO	PKO	PLN	28.73	35,913	26.0%	-17.1%	-16.6%	13.03x	12.39x	0.80x	0.78x
PEKAO	PEO	PLN	61.08	16,032	11.9%	-39.7%	-39.2%	13.08x	11.86x	0.64x	0.62x
Millennium	MIL	PLN	3.17	3,845	-2.9%	-45.4%	-45.8%	11.01x	10.20x	0.42x	0.43x
Mbank	MBK	PLN	177.90	7,532	-26.2%	-54.4%	-54.3%	21.78x	16.02x	0.44x	0.44x
BRD	BRD	RON	14.70	10,244	25.4%	-6.5%	-7.2%	13.06x	12.81x	1.16x	1.22x
Banca Transilvania	TLV	RON	2.27	11,840	18.6%	-3.4%	-3.8%	12.72x	11.24x	1.61x	1.56x
OTP	OTPD	USD	22.80	12,768	0.0%	7.5%	7.5%	12.83x	11.57x	0.72x	0.67x
Komercni	KOMB	CZK	635.00	120,681	12.0%	-22.7%	-23.4%	15.14x	13.28x	1.06x	1.03x
Mean								10.39x	8.65x	0.78x	0.74x
Median								11.01x	10.20x	0.72x	0.67x

Source: Bloomberg, S&P Capital IQ

Investment management companies											
								Р	/E	P	/B
	Ticker	Currency	Share price	Mcap, mn	6M chg	y/y chg	YTD chg	2020F	2021F	2020F	2021F
Georgia Capital	CGEO	GBP	5.13	188	11.0%	-45.1%	-44.4%	n/a	n/a	n/a	n/a
Tinc Comm	TINC	EUR	12.80	349	-0.4%	-4.1%	-4.1%	n/a	n/a	n/a	n/a
Sabanci Holding	SAHOL	TRY	10.58	21,587	17.6%	11.8%	10.9%	4.63x	4.05x	0.59x	0.50x
Deutsche Beteiligungs	DBAN	EUR	33.95	511	16.5%	-11.7%	-13.9%	nmf	12.07x	1.20x	1.16x
Eurazeo	RF	EUR	56.00	4,411	23.9%	-9.2%	-8.2%	33.75x	9.21x	0.81x	0.76x
Carlyle Group	CG	USD	31.36	3,471	10.5%	0.7%	-2.2%	5.45x	4.64x	5.41x	5.73x
Mean								14.61x	7.49x	2.00x	2.04x
Median								5.45x	6.92x	1.01x	0.96x

Source: Bloomberg, S&P Capital IQ



### Disclaimer

This document is the property of and has been prepared by JSC Galt & Taggart ("Galt & Taggart"), a member of Bank of Georgia group PLC ("Group") solely for informational purposes and independently of the respective companies mentioned herein. This document does not constitute or form part of, and should not be construed as, an offer or solicitation or invitation of an offer to buy, sell or subscribe for any securities or assets and nothing contained herein shall form the basis of any contract or commitment whatsoever or shall be considered as a recommendation to take any such actions.

Galt & Taggart is authorized to perform professional activities on the Georgian market. The distribution of this document in certain jurisdictions may be restricted by law. Persons into whose possession this document comes are required by Galt & Taggart to inform themselves about and to observe any and all restrictions applicable to them. This document is not directed to, or intended for distribution, directly or indirectly, to, or use by, any person or entity that is a citizen or resident located in any locality, state, country or other jurisdiction where such distribution, publication, availability or use would be contrary to law or regulation or which would require any registration or licensing within such jurisdiction.

Investments (or any short-term transactions) in emerging markets involve significant risk and volatility and may not be suitable for everyone. The recipients of this document must make their own investment decisions as they believe appropriate based on their specific objectives and financial situation. When doing so, such recipients should be sure to make their own assessment of the risks inherent in emerging market investments, including potential political and economic instability, other political risks including without limitation changes to laws and tariffs, and nationalization of assets, and currency exchange risk.

No representation, warranty or undertaking, express or implied, is or will be made by Galt & Taggart or any other member of the Group or their respective directors, employees, affiliates, advisers or agents or any other person as to, and no reliance should be placed on, the fairness, accuracy, completeness or correctness of this document and the information contained herein (and whether any information has been omitted from this document) and no reliance should be placed on it. This document should not be considered as a complete description of the markets, industries and/or companies referred to herein. Nothing contained in this document is, is to be construed as, or shall be relied on as legal, investment, business or tax advice, whether relating to the past or the future, by Galt & Taggart any other member of the Group or any of their respective directors, employees, affiliates, advisers or agents in any respect. Recipients are required to make their own independent investigation and appraisal of the matters discussed herein. Any investment decision should be made at the investor's sole discretion. To the extent permitted by law, Galt & Taggart, any other member of the Group and their respective directors, employees, affiliates, advisers and agents disclaim all liability whatsoever (in negligence or otherwise) for any loss or damages however arising, directly or indirectly, from any use of this document or its contents or otherwise arising in connection with this document, or for any act, or failure to act, by any party, on the basis of this document.

The information in this document is subject to verification, completion and change without notice and Galt & Taggart is not under any obligation to update or keep current the information contained herein. The delivery of this document shall not, under any circumstances, create any implication that there has been no change in the information since the date hereof or the date upon which this document has been most recently updated, or that the information contained in this document is correct as at any time subsequent to the date on which it is supplied or, if different, the date indicated in the document containing the same. No representation or warranty, expressed or implied, is made by Galt & Taggart or any other member of the Group, or any of their respective directors, employees, affiliates, advisers or agents with respect to the accuracy or completeness of such information.

The information provided and opinions expressed in this document are based on the information available as of the issue date and are solely those of Galt & Taggart as part of its internal research coverage. Opinions, forecasts and estimates contained herein are based on information obtained from third party sources believed to be reliable and in good faith, and may change without notice. Third party publications, studies and surveys generally state that the data contained therein have been obtained from sources believed to be reliable, but that there is no guarantee of the accuracy or completeness of such data. Accordingly, undue reliance should not be placed on any such data contained in this document. Neither Galt & Taggart, any other member of the Group, nor their respective directors, employees, affiliates, advisors or agents make any representation or warranty, express or implied, of this document's usefulness in predicting the future performance, or in estimating the current or future value, of any security or asset.

Galt & Taggart does, and seeks to do, and any other member of the Group may or seek to do business with companies covered in its research. As a result, investors should be aware of a potential conflict of interest that may affect the objectivity of the information contained in this document.

Unauthorized copying, distribution, publication or retransmission of all or any part of this document by any medium or in any form for any purpose is strictly prohibited.

The recipients of this document are responsible for protecting against viruses and other destructive items. Receipt of the electronic transmission is at risk of the recipient and it is his/her responsibility to take precautions to ensure that it is free from viruses and other items of a destructive nature.

#### Galt & Taggart

Address: 79 D. Agmashenebeli Avenue, Tbilisi 0102, Georgia

**Tel:** + (995) 32 2401 111 **Email:** gt@gt.ge