

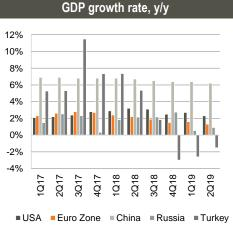
Regional Fixed Income Market Watch

Georgia, Armenia, Azerbaijan, Belarus, Kazakhstan, Ukraine

Highlights

- US real GDP growth revised down to an annualized 2.0% (second estimate) in 2Q19, from an annualized 2.1% (advance estimate). Unemployment rate was 3.7% in August 2019, unchanged since June 2019.
- In 2Q19, real GDP increased by 1.2% and by 1.4% in the EU19 and the EU28, respectively. In July 2019, unemployment rate was 6.3% and 7.5% in the EU19 and the EU28, respectively.
- Turkish economy contracted by 1.5% y/y in 2Q19 after falling 2.6% y/y in 1Q19.
- In July 2019, economic growth was 8.1% y/y in Armenia, 6.1% y/y in Georgia, 5.1% y/y in Kazakhstan and 2.6% y/y in Russia, based on preliminary data. In 1H19, real GDP growth was 2.5% y/y in Azerbaijan and 1.3% y/y in Belarus.
- Annual inflation in the US was 1.7% in August 2019, down from 1.8% in previous month. Based on the Eurostat flash estimate, annual inflation in EU19 was 1.0% in August 2019, unchanged from the previous month.
- In August 2019, annual inflation was above the target level in Russia (4.3%), Georgia (4.9%), Belarus (5.7%), Ukraine (8.8%) and Turkey (15.0%); inflation was within the target range in Kazakhstan (5.5%), and below the target in Armenia (0.6%). Annual inflation was 2.4% in Azerbaijan in August 2019.
- As of 17 September 2019, monetary policy rate increased by 0.25bp to 9.25% in Kazakhstan and by 0.5bp to 7.0% in Georgia, while it was cut by 0.25bp to 5.5% in Armenia, to 7.0% in Russia and to 8.0% in Azerbaijan, by 0.50bp to 16.5% in Ukraine and by 3.25bp to 16.5% in Turkey. The key rate has remained unchanged in Belarus.
- As of 17 September 2019, Fitch upgraded Ukraine's rating to B from B- with a positive outlook and Moody's upgraded Armenia's rating to Ba3 from B1 with a stable outlook.

Regional | Fixed Income Monthly Bulletin September 20, 2019



Source: Central banks, Statistics Offices, Bloomberg

	Key macro indicators																	
	GDP, GDP, % change US\$ bn		GDP per capita, US\$		Inflation, period average		Fiscal balance, % of GDP			Current account balance, % of GDP								
	2018	2019F	2020F	2018	2019F	2020F	2018	2019F	2020F	2018	2019F	2020F	2018	2019F	2020F	2018	2019F	2020F
Armenia	5.2%	4.6%	4.5%	12.4	13.5	14.1	4,186	4,533	4,764	2.5%	2.1%	3.0%	-1.8%	-2.5%	-2.1%	-9.4%	-7.3%	-7.3%
Azerbaijan	1.4%	2.7%	2.1%	46.9	45.2	47.4	4,569	4,498	4,659	2.3%	3.2%	3.3%	5.6%	5.8%	5.1%	12.9%	10.4%	10.9%
Belarus	3.0%	1.8%	2.2%	59.7	61.0	63.7	6,306	6,477	6,799	4.9%	5.0%	5.0%	2.3%	-2.0%	-1.7%	-0.4%	-4.0%	-2.3%
Georgia	4.7%	4.6%	4.8%	16.2	16.6	18.1	4,346	4,500	4,900	2.6%	3.8%	3.2%	-0.9%	-1.9%	-2.0%	-7.7%	-7.5%	-7.3%
Kazakhstan	4.1%	3.2%	3.2%	172.8	164.2	177.3	9,237	8,764	9,325	6.0%	5.5%	5.0%	0.5%	1.4%	1.7%	0.0%	0.1%	0.6%
Ukraine	3.3%	2.7%	3.0%	130.7	134.9	147.2	2,963	3,221	3,528	10.9%	8.0%	5.9%	-2.3%	-2.3%	-2.3%	-3.3%	-2.5%	-2.4%
Russia	2.3%	1.4%	1.7%	1,651.0	1,610.4	1,667.5	11,327	11,191	11,597	2.9%	5.0%	4.5%	2.8%	1.0%	0.8%	6.9%	5.7%	5.1%
Turkey	2.6%	-2.5%	2.5%	784.0	706.2	809.6	9,346	8,507	9,633	16.3%	17.5%	14.1%	-3.6%	-3.1%	-3.5%	-3.5%	0.7%	-0.4%

Sovereign credit ratings Monetary stance Fitch Moody's S&P Inflation, y/y MPR LC FC Outlook LC Outlook LC FC Outlook FC Aug-19 Latest-19 B+ Ba3 Ba3 stable NA NA 0.6% 5.50% Armenia B+ positive NA Armenia Azerbaijan BB+ BB+ stable Ba2 Ba2 stable BB+ BB+ stable Azerbaijan 2.4% 8.00% Belarus Belarus В В stable **B**3 B3 stable В В stable 5.7% 9 50% positive Georgia RR BΒ stable Ra2 Ba2 stable BB-BB-Georgia 4.9% 7.00% BBB BBB BBB-BBB-Kazakhstan stable Baa3 Baa3 positive stable Kazakhstan 5.5% 9.25% B-Ukraine 8.8% Ukraine В В positive Caa1 Caa1 stable Bstable 16.5% Russia BBB BBB stable Baa3 Baa3 stable BBB BBBstable Russia 4.3% 7.00% BB-BB-B1 B1 negative BB-B+ stable 15.0% 16.5% Turkey negative Turkey

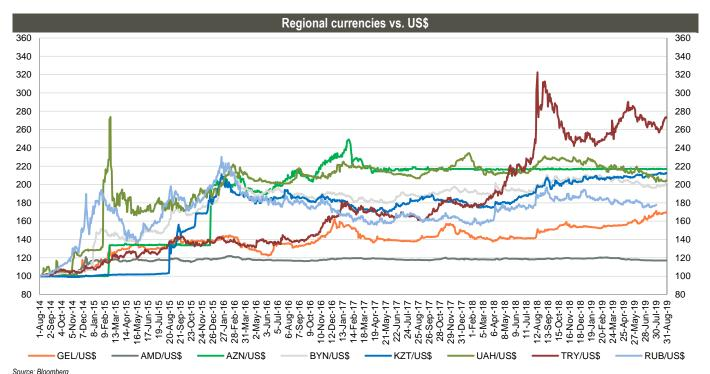
Source: Fitch Ratings, S&P Global, Moody's

Source: IMF. Statistic Offices. Central Banks

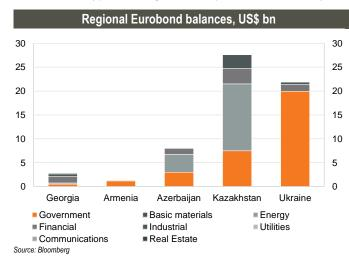
Source: Central banks, Statistics Offices

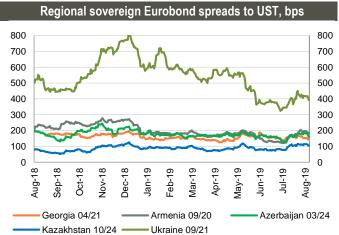


Eurobonds



Source: Bloomberg Note: National currency per US\$; Index growth means depreciation of the local currency, index decline means appreciation of the local currency; Aug-2014=100

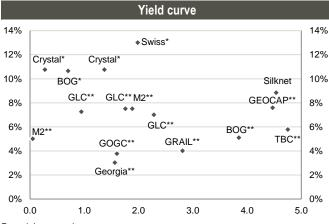








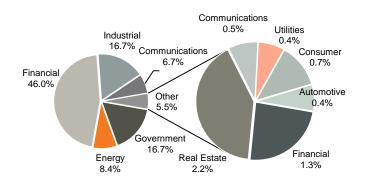
Snapshot: Georgia



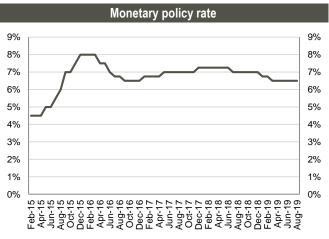
Remaining maturity

*In GEL; **In US\$ Source: Bloomberg, Galt & Taggart

Bond universe by sector (US\$ 3.0bn total)

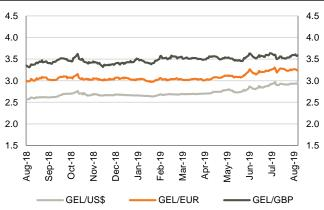


Source: Bloomberg



Source: National Bank of Georgia

Foreign exchange rates





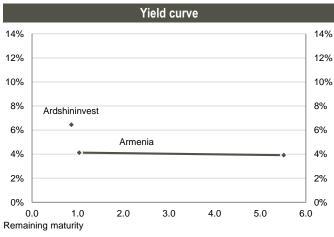
Regional | Fixed Income Monthly Bulletin September 20, 2019

				Bon	d perforr	nance				
lssuer	Currency	Sector	Ticker	Maturity	Coupon	Issue Ratings (Fitch/S&P/Moody's/Scope)	Size (Currency mn)	Mid price	YTM Mid	Exchange
Republic Of Georgia	US\$	Government	GEORG	Apr-21	6.88%	BB/BB-/Ba2/-	500	105.81	3.02	London
Georgian Railway	US\$	Industrial	GRAIL	Jul-22	7.75%	BB-/B+/-/-	500	109.80	4.01	London
Georgian Oil & Gas Corp	US\$	Energy	GEOROG	Apr-21	6.75%	BB/B+/-/-	250	104.57	3.77	London
Bank Of Georgia	GEL	Financial	GEBGG	Jun-20	11.00%	BB-/-/Ba2/-	500	100.19	10.65	Dublin
Bank Of Georgia	US\$	Financial	GEBGG	Jul-23	6.00%	BB-/-/Ba2/-	350	103.11	5.10	Dublin
Bank Of Georgia	US\$	Financial	GEBGG	N/A	11.13%	B-/-/-	100	103.87	10.21	Dublin
Georgia Capital	US\$	Financial	GEOCAP	Mar-24	6.13%	-/B+/B2/-	300	94.56	7.58	Dublin
Silknet	US\$	Communications	SILNET	Apr-24	11.00%	B+/-/B1/-	200	107.92	8.84	Dublin
TBC Bank	US\$	Financial	TBCBGE	Jun-24	5.75%	BB-/-/Ba2/-	300	99.86	5.78	Dublin
TBC Bank	US\$	Financial	TBCBGE	N/A	10.78%	B-/-/-	125	101.70	10.57	Dublin
GWP	GEL	Utilities	GEWRPW	Dec-21	10.00%	BB-/-/-/-	30	N/A	N/A	Georgia
M2 Real Estate	US\$	Real Estate	\$M204J	Oct-19	7.50%	-/-/-	25	N/A	N/A	Georgia
M2 Commercial Assets	US\$	Real Estate	\$M2C01L	Dec-21	7.50%	-/-/-	30	101.05	7.00	Georgia
Georgian Leasing Co	US\$	Financial	\$GLC02K	Aug-20	7.00%	B+/-/-/-	10	100.57	6.38	Georgia
Georgian Leasing Co	US\$	Financial	\$GLC03L	Jun-21	6.50%	B+/-/-/-	5	98.76	7.25	Georgia
Georgian Leasing Co	US\$	Financial	\$GLC04L	Aug-21	7.50%	B+/-/-/-	10	100.33	7.38	Georgia
Nikora Trade	GEL	Consumer	#NKR02L	Aug-21	10.50%	-/-//B+	25	N/A	N/A	Georgia
Silknet	GEL	Communications	#SLK01M	Aug-22	10.00%	B+/-/B1/-	34	N/A	N/A	Georgia
MFO Crystal	GEL	Financial	#CRS01J	Dec-19	11.00%	B/-/-/-	10	100.07	10.75	Georgia
MFO Crystal	GEL	Financial	#CRS02L	Feb-21	10.50%	B/-/-/-	15	99.68	10.75	Georgia
MFO Swiss Capital	GEL	Financial	N/A	Sep-21	12.75%	B-/-/-	10	100.00	13.00	Not Listed
Georgian Beer Company	GEL	Consumer	#GBC01N	Dec-23	10.50%	-/-/-/BB-	25	N/A	N/A	Georgia
Lisi Lake Development	US\$	Real Estate	\$LLD01L	Dec-21	8.00%	-/-//B+	12	N/A	N/A	Georgia
Tegeta 04/22	GEL	Automotive	N/A	Apr-22	10.75%	-/-/-/BB-	30	N/A	N/A	N/A

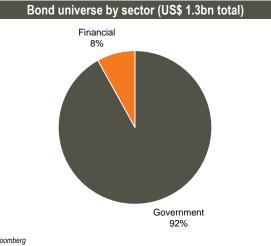
Source: Bloomberg, Galt & Taggart



Snapshot: Armenia

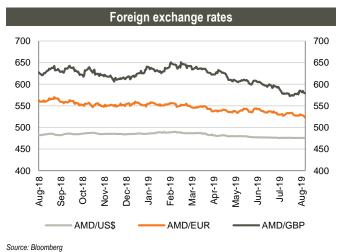


Source: Bloomberg



Monetary policy rate 12% 12% 10% 10% 8% 8% 6% 6% 4% 4% 2% 2% 0% 0% A Participation of the second second

Source: Central Bank of Armenia

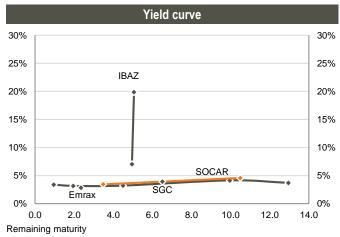


Source: Bloomberg

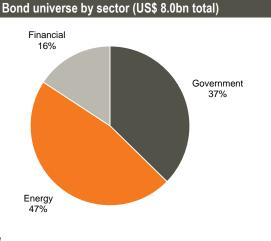
	Bond performance											
lssuer	Currency	Sector	Ticker	Maturity	Coupon	Issue Ratings (Fitch/S&P/Moody's)	Size (Currency mn)	Mid price	YTM Mid	Exchange		
Republic Of Armenia	USD	Government	ARMEN	Sep-20	6.00%	B+/-/B1	700	103.39	2.61	Dublin		
Republic Of Armenia	USD	Government	ARMEN	Mar-25	7.15%	B+/-/B1	500	115.88	3.92	Dublin		
Ardshininvestbk	USD	Financial	ARBANK	Jul-20	12.00%	B+/-/B1	100	104.50	6.45	Dublin		
Armswissbank	USD	Financial	ARMSWI	Apr-20	8.50%	-/-/-	5	N/A	N/A	Armenia		
Source: Bloomberg												



Snapshot: Azerbaijan

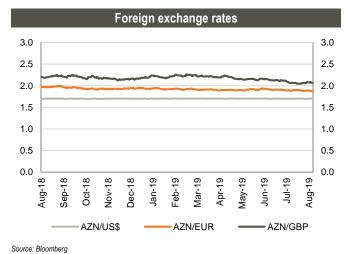


Source: Bloomberg



Monetary policy rate 16% 16% 14% 14% 12% 12% 10% 10% 8% 8% 6% 6% 4% 4% 2% 2% 0% 0%

Source: Central Bank of Azerbaijan



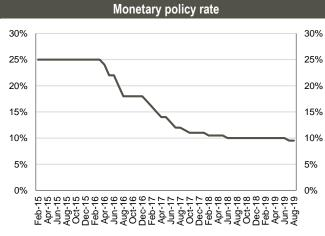
Source: Bloomberg

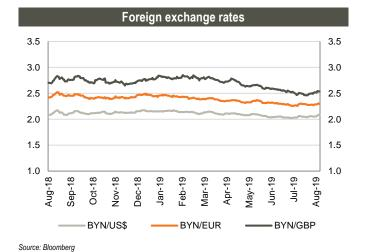
Bond performance

	Boliu performance												
Issuer	Currency	Sector	Ticker	Maturity	Coupon	Issue Ratings (Fitch/S&P/Moody's)	Size (Currency mn)	Mid price	YTM Mid	Exchange			
Republic Of Azerbaijan	USD	Government	AZERBJ	Sep-20	2.82%	BB+/-/Ba2	174	99.47	3.40	Not Listed			
Republic Of Azerbaijan	USD	Government	AZERBJ	Sep-21	2.82%	BB+/-/Ba2	174	99.37	3.16	Not Listed			
Republic Of Azerbaijan	USD	Government	AZERBJ	Mar-24	4.75%	BB+/-/Ba2	1,250	106.39	3.21	Stuttgart			
Republic Of Azerbaijan	USD	Government	AZERBJ	Sep-29	5.13%	BB+/-/Ba2	311	107.95	4.14	Not Listed			
Republic Of Azerbaijan	USD	Government	AZERBJ	Sep-32	3.50%	BB+/-/Ba2	1,077	98.01	3.69	Not Listed			
Southern Gas Corridor	USD	Energy	SGCAZE	Mar-26	6.88%	BB+/-/Ba2	2,000	116.68	3.94	Dublin			
SOCAR	USD	Energy	SOIAZ	Mar-23	4.75%	BB+/BB-/Ba2	1,000	104.24	3.45	London			
SOCAR	USD	Energy	SOIAZ	Mar-30	6.95%	BB+/BB-/NR	750	119.73	4.56	London			
Emraxbank	USD	Financial	EMRXAZ	Jan-22	9.00%	-/-/-	10	113.84	2.84	Baku			
IBAZ	USD	Financial	IBAZAZ	Sep-24	3.50%	B-/-/-	1,000	85.50	7.03	Not Listed			
IBAZ	USD	Financial	IBAZAZ	Oct-24	8.25%	-/-/WR	250	63.36	19.86	Dublin			



Snapshot: Belarus



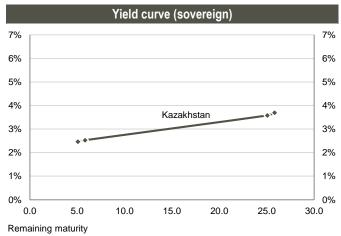


Source: National Bank of Belarus

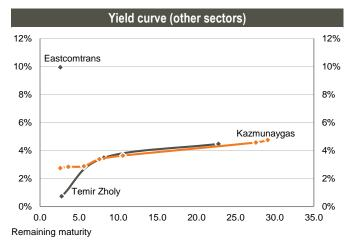
Bond performance												
Issuer	Currency	Sector	Ticker	Maturity	Coupon	Issue Ratings (Fitch/S&P/Moody's)	Size (Currency mn)	Mid price	YTM Mid	Exchange		
Republic Of Belarus	USD	Government	BELRUS	Feb-23	6.88%	B/B/B3	800	106.83	4.70	Dublin		
Republic Of Belarus	USD	Government	BELRUS	Jun-27	7.63%	B/B/B3	600	112.75	5.58	Dublin		
Republic Of Belarus	USD	Government	BELRUS	Feb-30	6.20%	B/B/B3	600	105.47	5.50	Dublin		



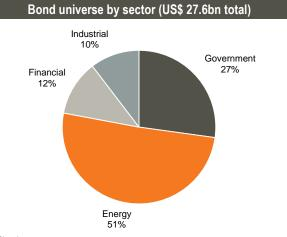
Snapshot: Kazakhstan



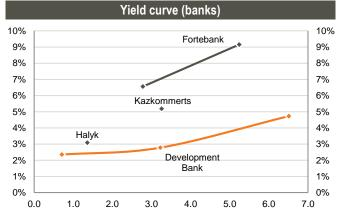
Source: Bloomberg



Source: Bloomberg

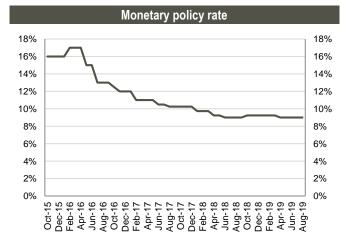


Source: Bloomberg

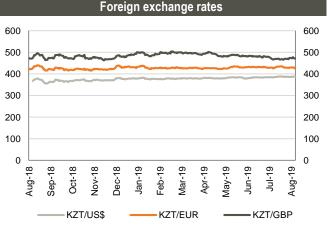




Source: Bloomberg



Source: National Bank of Kazakhstan



Source: Bloomberg

8

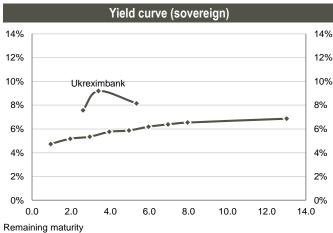


Regional | Fixed Income Monthly Bulletin September 20, 2019

	Bond performance											
lssuer	Currency	Sector	Ticker	Maturity	Coupon	Issue Ratings (Fitch/S&P/Moody's)	Size (Currency mn)	Mid price	YTM Mid	Exchange		
Republic Of Kazakhstan	USD	Government	KAZAKS	Oct-24	3.88%	BBB/BBB-/Baa3	1,500	106.67	2.46	London		
Republic Of Kazakhstan	USD	Government	KAZAKS	Jul-25	5.13%	BBB/BBB-/Baa3	2,500	114.00	2.53	London		
Republic Of Kazakhstan	USD	Government	KAZAKS	Oct-44	4.88%	BBB/BBB-/Baa3	1,000	121.32	3.58	London		
Republic Of Kazakhstan	USD	Government	KAZAKS	Jul-45	6.50%	BBB/BBB-/Baa3	1,500	146.48	3.69	London		
Kazagro Natl Mgmt Hldg	USD	Government	KAZNMH	May-23	4.63%	WD/NR/WR	1,000	N/A	N/A	Dublin		
Kazmunaygas National Co	USD	Energy	KZOKZ	May-20	7.00%	WD/BB/WR	1,500	N/A	N/A	Frankfurt		
Kazmunaygas National Co	USD	Energy	KZOKZ	Apr-21	6.38%	WD/BB/WR	1,250	N/A	N/A	London		
Kazmunaygas National Co	USD	Energy	KZOKZ	Apr-22	3.88%	BBB-/BB/Baa3	500	102.79	2.74	London		
Kazmunaygas National Co	USD	Energy	KZOKZ	Apr-23	4.40%	BBB-/BB/Baa3	1,000	105.34	2.83	Kazakhstan		
Kazmunaygas National Co	USD	Energy	KZOKZ	Apr-25	4.75%	BBB-/-/Baa3	500	109.60	2.88	London		
Kazmunaygas National Co	USD	Energy	KZOKZ	May-25	4.88%	BBB-/BB/Baa3	500	N/A	N/A	London		
Kazmunaygas National Co	USD	Energy	KZOKZ	Apr-27	4.75%	BBB-/BB/Baa3	1,000	109.05	3.38	London		
Kazmunaygas National Co	USD	Energy	KZOKZ	Apr-30	5.38%	BBB-/-/Baa3	1,250	115.16	3.64	London		
Kazmunaygas National Co	USD	Energy	KZOKZ	Apr-43	5.75%	WD/BB/WR	2,000	N/A	N/A	Kazakhstan		
Kazmunaygas National Co	USD	Energy	KZOKZ	Nov-44	6.00%	WD/NR/WR	1,000	N/A	N/A	London		
Kazmunaygas National Co	USD	Energy	KZOKZ	Apr-47	5.75%	BBB-/BB/Baa3	1,250	118.35	4.57	London		
Kazmunaygas National Co	USD	Energy	KZOKZ	Oct-48	6.38%	BBB-/-/Baa3	1,500	125.44	4.75	London		
Kaztransgas	USD	Energy	KZTGKZ	Sep-27	4.38%	BBB-/-/Baa3	750	105.58	3.57	Dublin		
Development Bank Of Kaz.	USD	Financial	DBKAZ	Jun-20	6.50%	BBB-/BB+/Baa3	100	102.84	2.35	Kazakhstan		
Development Bank Of Kaz.	USD	Financial	DBKAZ	Dec-22	4.13%	BBB-/BB+/Baa3	1,425	104.11	2.78	London		
Development Bank Of Kaz.	USD	Financial	DBKAZ	Mar-26	6.00%	BBB-/BB+/Baa3	150	107.04	4.73	Kazakhstan		
Fortebank	USD	Financial	ALLIBK	Jun-22	14.00%	NR/B+/-	61	118.53	6.56	Kazakhstan		
Fortebank	USD	Financial	ALLIBK	Dec-24	11.75%	B/B+/-	237	110.59	9.15	Kazakhstan		
Halyk Savings Bank-Kaz.	USD	Financial	HSBKKZ	Jan-21	7.25%	BB/BB/Ba3	500	105.44	3.09	London		
Halyk Bank	USD	Financial	HSBKKZ	Dec-22	5.50%	BB/BB/-	750	100.92	5.19	Kazakhstan		
Eastcomtrans Llp	USD	Industrial	EASTCM	Apr-22	8.00%	WD/-/B3	100	95.66	9.94	London		
Kazakhstan Temir Zholy	USD	Industrial	KTZKZ	Oct-20	6.38%	WD/NR/WR	700	N/A	N/A	London		
Kazakhstan Temir Zholy	CHF	Industrial	KTZKZ	Jun-22	3.64%	BBB-/BB-/Baa3	185	107.88	0.72	Zurich		
Kazakhstan Temir Zholy	USD	Industrial	KTZKZ	Nov-27	4.85%	BBB-/-/Baa3	780	109.66	3.48	Dublin		
Kazakhstan Temir Zholy	USD	Industrial	KTZKZ	Jul-42	6.95%	BBB-/BB-/Baa3	1,100	135.28	4.47	London		

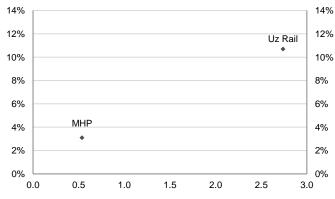


Snapshot: Ukraine



Source: Bloomberg

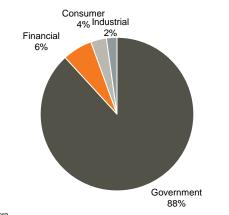
Yield curve (other sectors)



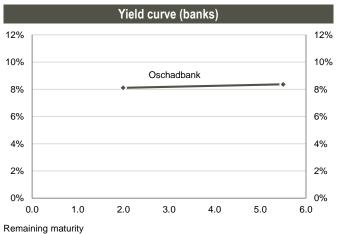
Remaining maturity

Source: Bloomberg





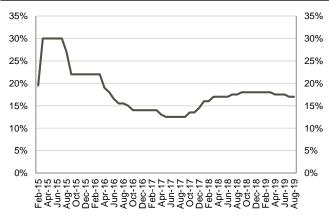
Source: Bloomberg



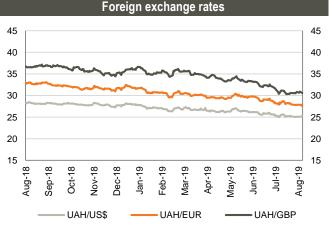
itemaining matu

Source: Bloomberg

Monetary policy rate



Source: National Bank of Ukraine





Regional | Fixed Income Monthly Bulletin September 20, 2019

	Bond performance												
Issuer	Currency	Sector	Ticker	Maturity	Coupon	Issue Ratings (Fitch/S&P/Moody's)	Size (Currency mn)	Mid price	YTM Mid	Exchange			
Ukraine Government	USD	Government	UKRAIN	Sep-20	7.75%	B-/B-/Caa1	1,780	102.73	4.73	Dublin			
Ukraine Government	USD	Government	UKRAIN	Sep-21	7.75%	B-/B-/Caa1	1,409	104.69	5.18	Dublin			
Ukraine Government	USD	Government	UKRAIN	Sep-22	7.75%	B-/B-/Caa1	1,384	106.46	5.34	Dublin			
Ukraine Government	USD	Government	UKRAIN	Sep-23	7.75%	B-/B-/Caa1	1,355	106.92	5.76	Dublin			
Ukraine Government	USD	Government	UKRAIN	Sep-24	7.75%	B-/B-/Caa1	1,339	107.94	5.87	Dublin			
Ukraine Government	USD	Government	UKRAIN	Sep-25	7.75%	B-/B-/Caa1	1,329	107.65	6.19	Dublin			
Ukraine Government	USD	Government	UKRAIN	Sep-26	7.75%	B-/B-/Caa1	1,318	107.52	6.39	Dublin			
Ukraine Government	USD	Government	UKRAIN	Sep-27	7.75%	B-/B-/Caa1	1,307	107.37	6.54	Dublin			
Ukraine Government	USD	Government	UKRAIN	Sep-32	7.38%	B-/B-/-	3,000	104.30	6.87	Dublin			
Ukraine Government	USD	Government	UKRAIN	May-40	0.00%	-/B-/-	3,239	95.94	N/A	Dublin			
Aid-Ukraine	USD	Government	AID	Sep-21	1.47%	-/-/-	1,000	99.45	1.75	Frankfurt			
Ukreximbank	USD	Government	EXIMUK	Apr-22	9.63%	B-/-/Caa1	750	104.76	7.57	Dublin			
Ukreximbank	USD	Government	EXIMUK	Feb-23	9.77%	CCC/-/Caa2	125	99.62	9.20	Dublin			
Ukreximbank	USD	Government	EXIMUK	Jan-25	9.75%	B-/-/Caa1	600	106.78	8.15	Dublin			
MHP	USD	Consumer	MHPSA	Apr-20	8.25%	B/B/-	750	102.66	3.09	Dublin			
Privatbank	USD	Financial	PRBANK	Feb-21	11.00%	-/-/-	220	N/A	N/A	Zurich			
Oschadbank	USD	Financial	OSCHAD	Mar-23	9.38%	B-/-/Caa1	700	104.89	7.74	Dublin			
Oschadbank	USD	Financial	OSCHAD	Mar-25	9.63%	B-/-/Caa1	500	105.46	8.36	Dublin			
Uz Rail Via Shortline	USD	Industrial	RAILUA	Sep-21	9.88%	B-/B-/-	500	103.16	8.11	Dublin			



Disclaimer

This document is the property of and has been prepared by JSC Galt & Taggart ("Galt & Taggart"), a member of Bank of Georgia Group plc ('Group") solely for informational purposes and independently of the respective companies mentioned herein. This document does not constitute or form part of, and should not be construed as, an offer or solicitation or invitation of an offer to buy, sell or subscribe for any securities or assets and nothing contained herein shall form the basis of any contract or commitment whatsoever or shall be considered as a recommendation to take any such actions.

Galt & Taggart is authorized to perform professional activities on the Georgian market. The distribution of this document in certain jurisdictions may be restricted by law. Persons into whose possession this document comes are required by Galt & Taggart to inform themselves about and to observe any and all restrictions applicable to them. This document is not directed to, or intended for distribution, directly or indirectly, to, or use by, any person or entity that is a citizen or resident located in any locality, state, country or other jurisdiction where such distribution, publication, availability or use would be contrary to law or regulation or which would require any registration or licensing within such jurisdiction.

Investments (or any short-term transactions) in emerging markets involve significant risk and volatility and may not be suitable for everyone. The recipients of this document must make their own investment decisions as they believe appropriate based on their specific objectives and financial situation. When doing so, such recipients should be sure to make their own assessment of the risks inherent in emerging market investments, including potential political and economic instability, other political risks including without limitation changes to laws and tariffs, and nationalization of assets, and currency exchange risk.

No representation, warranty or undertaking, express or implied, is or will be made by Galt & Taggart or any other member of the Group or their respective directors, employees, affiliates, advisers or agents or any other person as to, and no reliance should be placed on, the fairness, accuracy, completeness or correctness of this document and the information contained herein (and whether any information has been omitted from this document) and no reliance should be placed on it. This document should not be considered as a complete description of the markets, industries and/or companies referred to herein. Nothing contained in this document is, is to be construed as, or shall be relied on as legal, investment, business or tax advice, whether relating to the past or the future, by Galt & Taggart any other member of the Group or any of their respective directors, employees, affiliates, advisers or agents in any respect. Recipients are required to make their own independent investigation and appraisal of the matters discussed herein. Any investment decision should be made at the investor's sole discretion. To the extent permitted by law, Galt & Taggart, any other member of the Group and their respective directors, employees, affiliates, advisers and agents disclaim all liability whatsoever (in negligence or otherwise) for any loss or damages however arising, directly or indirectly, from any use of this document or its contents or otherwise arising in connection with this document, or for any act, or failure to act, by any party, on the basis of this document.

The information in this document is subject to verification, completion and change without notice and Galt & Taggart is not under any obligation to update or keep current the information contained herein. The delivery of this document shall not, under any circumstances, create any implication that there has been no change in the information since the date hereof or the date upon which this document has been most recently updated, or that the information contained in this document is correct as at any time subsequent to the date on which it is supplied or, if different, the date indicated in the document containing the same. No representation or warranty, expressed or implied, is made by Galt & Taggart or any other member of the Group, or any of their respective directors, employees, affiliates, advisers or agents with respect to the accuracy or completeness of such information.

The information provided and opinions expressed in this document are based on the information available as of the issue date and are solely those of Galt & Taggart as part of its internal research coverage. Opinions, forecasts and estimates contained herein are based on information obtained from third party sources believed to be reliable and in good faith, and may change without notice. Third party publications, studies and surveys generally state that the data contained therein have been obtained from sources believed to be reliable, but that there is no guarantee of the accuracy or completeness of such data. Accordingly, undue reliance should not be placed on any such data contained in this document. Neither Galt & Taggart, any other member of the Group, nor their espective directors, employees, affiliates, advisors or agents make any representation or warranty, express or implied, of this document's usefulness in predicting the future performance, or in estimating the current or future value, of any security or asset.

Galt & Taggart does, and seeks to do, and any other member of the Group may or seek to do business with companies covered in its research. As a result, investors should be aware of a potential conflict of interest that may affect the objectivity of the information contained in this document.

Unauthorized copying, distribution, publication or retransmission of all or any part of this document by any medium or in any form for any purpose is strictly prohibited.

The recipients of this document are responsible for protecting against viruses and other destructive items. Receipt of the electronic transmission is at risk of the recipient and it is his/her responsibility to take precautions to ensure that it is free from viruses and other items of a destructive nature.

Galt & Taggart Address: 79 D. Agmashenebeli Avenue, Tbilisi 0102, Georgia Tel: + (995) 32 2401 111 Email: gt@gt.ge